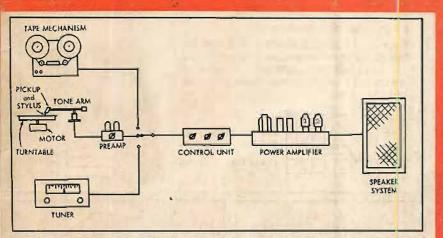
DECEMBER, 1955

50¢

ENGINEERING MUSIC SOUND REPRODUCTION

200 5

ANC



In his third chapter on SOUND, Edgar Villchur discusses the components that make up a sound reproducing system for the home, ranging from the simplest to the most complicated, and outlines their requirements. See page 24.



Tired of commercials during your Sunday afternoon drive? Want to choose your own music while you travel across the country—or just to the market? New motophono is the answer. See page 15.

HIGHWAY HI-FI—Records while you ride
AT HOME WITH AUDIO
THE SOUND REPRODUCING SYSTEM
THE SCHOBER ELECTRONIC ORGAN—Part 1

LARGEST PRODUCERS IN THIS FIELD FOR TWO DECADES ...

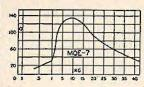
## HIGH Q INDUCTORS

FROM STOCK ... ITEMS BELOW AND 650 OTHERS IN OUR CATALOGUE B.

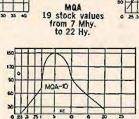


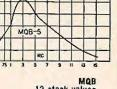
### MQ Series Compact Hermetic Torold Inductors

The MQ permalloy dust toroids combine the highest Q in their class with minimum size. Stability is excellent under varying voltage, temperature, frequency and vibration conditions. High permeability case plus uniform winding affords shielding of approximately 80 db.



MQE 15 stock values from 7 Mhy. to 2.8 Hy.





12 stock values from 10 Mhy. to 25 Hy.

MQ drawn case structure Length Width h





VIC case structure
Length Width Height
1-1/4 1-11/32 1-7/16

| MAX ADJ  |  |     |
|----------|--|-----|
| Townson, | 44.44  |     |
|          |  |     |
|          |  |     |
| MENU NOT |  |     |
| MHACU    |  | _   |
| APPLIE   | D VOLTAGE AT 1000 CV   | acs |
| 5        |  |     |
|          | 1  |     |
| 1000     | 1  | /   |
|          |  | -   |
|          |  | 5   |
| 1        | The same of the sa | 9   |

FREQUENCY OVELES IN APPLIED

| Туре   | Mean<br>Hys. | Туре   | Mean<br>Hys. |
|--------|--------------|--------|--------------|
| VIC-1  | .0085        | VIC-12 | 1.3          |
| VIC-2  | .013         | VIC-13 | 2.2          |
| VIC-3  | .021         | VIC-14 | 3.4          |
| VIC-4  | .034         | VIC-15 | 5.4          |
| VIC-5  | .053         | VIC-16 | 8.5          |
| VIC-6  | .084         | VIC-17 | 13.          |
| VIC-7  | .13          | VIC-18 | 21.          |
| VIC-8  | .21          | VIC-19 | 33.          |
| VIC-9  | .34          | VIC-20 | 52.          |
| VIC-10 | .54          | VIC-21 | 83.          |
| VIC-11 | .85          | VIC-22 | 130.         |
|        |              |        |              |

#### VIC Variable Inductors

Width 1-1/16 1-9/32 2-9/16

The VIC Inductors have represented an ideal solution to the problem of tuned audio circuits. A set screw in the side of the case permits adjustment of the inductance from +85% to -45% of the mean value. Setting is positive.

Curves shown indicate effective Q and L with varying frequency and applied AC voltage.

MQL-1 2.5/10 Hys. MQL-2 5/20 Hys. MQL-3 50/200 Hys. MQL-4 100/400 Hys.

MQL case 1-13/16 dia. X 2-1/2" H.

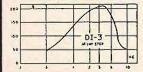
#### MQL Low Frequency High Q Colls

The MQL series of high Q coils employ special laminated Hipermalloy cores to provide very high Q at low frequencies with exceptional stability for changes of voltage, frequency, and temperature. Two identical windings permit series, parallel, or transformer type connections.



#### DI Inductance Decades

These decades set new standards of Q, stability, frequency range and convenience. Inductance values laboratory adjusted to better than 1%. Units housed in a compact die cast case with sloping panel ideal for laboratory use.



DI-1 Ten 10 Mhy, steps, DI-2 Ten 100 Mhy, steps, DI-3 Ten 1 Hy, steps, Ten 10 Hy, steps,



DI DECADE
Length \_\_\_\_\_\_4½"
Width \_\_\_\_\_4¾"
Height \_\_\_\_2¾"

#### HVC Hermetic Variable Inductors

A step forward from our long established VIC series. Hermetically sealed to MIL-T-27 . . . extremely compact . . . wider inductance range . . . higher Q . . lower and higher frequencies . . superior voltage and temperature stability.



| No.    | Min.<br>Hys. | Mean<br>Hys. | Max.<br>Hys. |
|--------|--------------|--------------|--------------|
| HVC-1  | .002         | .006         | .02          |
| HVC-2  | .005         | .015         | .05          |
| HVC-3  | .011         | .040         | .11          |
| HVC-4  | .03          | .1           | .3           |
| HVC-5  | .07          | .25          | .7           |
| HVC-8  | .2           | .6           | 2            |
| HVC-7  | .5           | 1.5          | 5            |
| HVC-8  | 1.1          | 4.0          | 11           |
| HVC-9  | 3.0          | 10           | 30           |
| HVC-10 | 7.0          | 25           | 70           |
| HVC-11 | 20           | 60           | 200          |
| HVC-12 | 50           | 150          | 500          |
|        |              |              |              |



#### SPECIAL UNITS TO YOUR NEEDS

Send your specifications for prices.

#### UNITED TRANSFORMER CO.

150 Varick Street, New York 13, N. Y. EXPORT DIVISION: 13 E, 40th St., New York 16, N. Y. CABLES: "ARLAB"

DECEMBER, 1955 VOL. 39, No. 12 Successor to RADIO, Est. 1917.

## AUDIO

ENGINEERING MUSIC SOUND REPRODUCTION

#### C. G. McProud, Editor and Publisher

Henry A. Schober, Business Manager Harrie K. Richardson, Associate Editor Lewis C. Stone, Associate Editor Emery Justus, Canadian Editor Florence Rowland, Production Manager Edgar E. Newman, Circulation Director





#### Sanford L. Cahn, Advertising Director

Special Representatives— H. Thorpe Covington and Dick Knott, 7530 Sheridan Road, Chicago 30, Ill.

Mid West Representative— Sanford R. Cowan, 67 West 44th St., New York 36, N. Y.

West Coast Representatives— James C. Galloway and J. W. Harbison, 816 West 5th St., Los Angeles 17, Calif.

#### CONTENTS

| Audio Patents—Richard H. Dorf   |    |
|---|----|
| About Music-Harold Lawrence   | 4  |
| Letters   | 8  |
| Employment Register   | 8  |
| New Literature  | 10 |
| Editor's Report   | 12 |
| Highway Hi-Fi-Peter C. Goldmark   | 15 |
| At Home with Audio—Lewis C. Stone   | 18 |
| How Long is "Permanent" Employment?—Albert Woodruff Gray                  | 22 |
| The High Fidelity Fair in Mexico-Leonard Carduner                         | 23 |
| The Sound Reproducing System—Sound-Chap. 2—Edgar Villchur                 | 24 |
| The Schober Electronic Organ—Part 1—Richard H. Dorf                       | 28 |
| Audioclinic-Joseph Giovanelli   | 34 |
| Equipment Report—Presto "Pirouette" turntable—Electro-Sonic Laboratories' |    |
| moving-coil pickups-PanaSonic speaker-Ortho-Sonic pickup arm              |    |
| Record Revue—Edward Tainall Canby   | 42 |
| New Products  |    |
| Audio ETC—Edward Tainall Canby  |    |
| Industry People—Irving Golin  |    |
| Annual Index  |    |
| Advertising Index   | 68 |
|   |    |

AUDIO (title registered U. S. Pat. Off.) is published monthly by Badio Magazines, Inc., Henry A. Schober, President; C. G. McProud, Secretary, Executive and Editorial Offices, 204 Front St., Miucola, N. Y. Bubscription rates—U. S. Possessions, Canada and Mexico, \$4.00 for one year, \$7.00 for two years, all other countries, \$5.00 per year, Bingle copies 50c. Printed in U. S. A. at Lancaster, Pa. All rights reserved. Entire contents copyright 1955 by Eadle Magazines, Inc. Entered as Second Class Matter February 9, 1950 at the Post Office, Lancaster, Pa. under the Act of March 3, 1879.

RADIO MAGAZINES, INC., P. O. Box 629, MINEOLA, N. Y.

#### A Speaker Designed for Miss (or Mrs.) Hi-Fi

Women, it is well known, are sensitive creatures, and the sensitivity extends to audio reproduction. Distortion and harshness (particularly in the middle and higher frequencies) are more readily apparent to women than they are to most men. To satisfy their sensitivity, it is necessary to minimize intermodulation distortion and frequency modulation distortion, the major causes of this harshness and "fuzziness." With this in mind, Sherwood Electronic Laboratories, Inc. has designed the new Forester speaker system.



The Forester system, using three separate speakers to cover the audio range, is designed with the same engineering approach used in \$400 and \$500 "dream set" systems. The fundamental requisite of all such good multiple speaker systems is complete acoustical and electrical isolation of each speaker. When the proper isolation has been achieved, intermodulation distortion is held to an indiscernible minimum. In complying with this concept, the Sherwood system uses a 300 eps 4-element, 12-db/octave crossover network (some manufacturers use a less effective 2-element, 6-db/octave network).

The Forester system employs a true horn-loaded low-frequency section powered by a 12-inch driver. Completing the system are an 8-inch, heavy-duty mid-range unit with a 14.6 oz. magnet and a wide-angle 5-inch tweeter. All three speakers are separately housed in their own sealed cavities.

Electrical measurements of the system reveal only 0.5% intermodulation distortion with input of 10 watts. This figure should be compared with 12% for a typical single-cone speaker and with 5% for a coaxial unit. As a result, the Forester provides an unusually "clean" and "smooth" performance which was immediately apparent to those who heard it demonstrated at the Chicago and New York Audio Fairs. The system will handle up to 35 watts program material with negligible distortion.

Complete Forester systems are priced from \$189.00 and are available in a variety of cabinet styles. Also included in the line are "do-it-yourself" kits priced from \$129.50. Modernization kits from \$49.50, which include the 8-inch mid-range speaker, 5-inch tweeter, and crossover network may also be obtained for use with your 12-inch woofer. Further information on Sherwood amplifiers, tuners, and Forester speaker systems may be had on request by writing Dept. 12A, Sherwood Electronic Laboratories, Inc., 2802 W. Cullom, Chicago 18, Illinois.





#### DC TO AC CONVERTERS

For operating tape re-corders, dictating ma-chines, amplifiers and other 110-volt radio-

audio devices from DC or storage batteries. Used by broadcast studios, program producers, exec-utives, salesmen and other "field workers".

#### DUO-VOLT GENEMOTORS



#### CHANGE-A-VOLT DYNAMOTORS



Operates 6-volt mabile radio sets from 12-volt automobile batteries . . . also from 24, 32 and 64-volt battery power. One of many Carter Dynamo-tor models. Made by the world's largest, exclusive man-ufacturer of rotary power sup-plies.



BE SURE . . . BE SATISFIED

AC can be produced by reversing the flow of DC, like throwing a switch 120 times a second. But ROTARY converters actually generate AC voltage from an alternator, same as utility stations. That is why ROTARY power is such clean AC, so dependable . . essential for hash-free operation of recorders from DC power.

|   | MAIL COUPON for illustrated bulletin      |
|---|---|
| 1 | with complete mechanical and              |
|   | electrical specifications and performance |
| 4 | charts. Carter Motor Co., Chicago 47.     |

| CARTER MOTOR CO. 2648 N. Maplewood Ave. Chicago 47, Illinois   |
|--|
| Pleaso send illustrated literature containing com-<br>plete information on  Carter "Custom" Con-<br>verters and Dynamotor Power Supplies |
| NAME   |
| Address  |
| CityState  |

## America's most AUDIO PATENTS complete line

RICHARD H. DORF\*

HAVE NOTED a rather alarming tendency in the last few months each time the Patent Office Gazette comes into view. This weekly publication carries vital information such as the number, name, and one drawing and claim on each patent issued during the week. Where at one time there was no dearth of audio material, both interesting and routine, issuing from the Patent Office, today it is no longer so.

After several years of scanning the Gazette and a large number of current patents, it is easy to see that the roster of weekly patents is a pretty fair index to what the technical world is interested in at the moment-though the "moment" may actually be a couple of years or so delayed since it takes at least that long to have a patent issue after the initial application. My impression is that the audio brains have either decided that audio is as good as it can get and sales departments are having such a good time that the inventors aren't being pushed any more, or that there really isn't anything left to invent.

A further corroboration of the situation comes from my request in print a few months ago for comments from readers on what they would like to see invented and what they have been working on when they got stuck. This request went practically unanswered. It is, of course, possible simply that no one reads this department or that readers can't find 3-cent stamps, both of which I refuse to believe because there is plenty of other kinds of mail. I also refuse to believe that there is nothing further to be invented in audio, taking a lesson from that omniscient gentleman who made a similar statement back in the 1890's.

What, then, is everybody doing? Why hasn't someone shown us how to avoid wasting a shameful percentage of amplifier power input in trying to generate a little output? Where is the genius who is destined to come up with a speaker which will generate faithful sound without trying to move a ton of physical weight at high speeds as the present nonsensical reproducers do? (Loudspeaker manufacturersplease keep your tempers; I am the same character who firmly believes the internal combustion engine is the Rube Goldberg supreme and cannot possibly work.) (And a DC-7 couldn't possibly fly. Ed.) What bushel is hiding the light of the savant who will tell us how to make a tape recorder which will not require us to thread the blasted tape every time we want to use it, yet which will retain the editing and other flexibility that present or pastmostly the latter-tape magazines don't have? Why must we continue to fool around with motors and mechanisms for recording and playback when the inventor who will accomplish the same thing in a

cheap and practical way with nothing moving but electrons need only get his brain working to reap a rich harvest? Which company is going to produce an audio control system with all the flexibility we prize but without all the knobs and dials we now need, so that Aunt Mary, who just likes music but is disinclined to operate what looks like the instrument panel of a medium bomber, can get her music with maximum results and minimum damage? Who is going to produce a magazine for phonograph records so that instead of hunting for a wanted disc, extracting it from the shelf, putting it on the turntable, and locating the stylus, we can just dial the record we want-but without spending the new-car price-and what are they doing now instead of getting down to business?

Why do we have to buy several expensive loudspeakers when we want to eliminate point-source effect, when the man who can show us how to do it easily, cheaply, and without consuming any more than singlespeaker space is probably down at the drugstore guzzling a soda? How about binaural phonograph records with the same time, cost, and simplicity as today's out-moded monaurals—where are you, boy? Finish your lunch and get back to the lab! Where is that electronic piano-harpsichord We've been looking for, at half the cost of a cheap spinet piano and the tone and action of a Steinway grand?

What are all these people doing? Are they too well fed? Did someone tell them there's no money in inventing-that they'd better take jobs manipulating slide rules in unison like a ballet chorus just because that's safer and yields free insurance plus a retirement plan? Are our engineering schools finding it so easy to make the boys read books that they are forgetting to make them think? Are manufacturers so present-wise and future-foolish that they can't see the necessity for well endowed research departments filled with contemplative pipe smokers who are allowed to concentrate on the wheels and cogs inside their heads rather than the machinery on the production lines? Maybe, like all revolutionary societies which achieve success, become well fed, and begin to look with disfavor on anything new, the audio industry is having too much success and has lost its ardor for trail blazing. Maybe engineers and technicians have become too well trained to attempt to do what theory tells them they can't do-instead of trying it anyhow and finding that the theory wasn't complete or has to be changed.

The engineering world is just like the dynamic American economic system. Technology has to keep moving just to stand still, and it has to move even faster to make any progress. Technology in general is doing just that. Audio technology is at the danger point, and the present sales boom won't last forever. Let's get moving!

<sup>\*</sup> Audio Consultant, 255 W. 84th St., New York 24, N. Y.

## GARRARD

World's Finest

now presents its new

#### MODEL 301

"the Professional" transcription turntable



#### FEATURES:

TURNTABLE: 12" diameter ... 7½ lb. cast aluminum ... dynamically batanced, and precision-mechined. Permanently "tros" center boring fitted with phosphor bronze bushing.

NEW HEAVY-DUTY
MOTOR: 4-pole shaded desion, specifically engineered for
this unit. Entirely Garrard-built
beavy die-cart housing, Dynamically belanced armature. Rater set
into permanently accurate, selfcentering, relf-lubricating phosphor
bronze bushings.

3 FREE-FLOATING ISO-LATED MOTOR MOUNT: A newly developed GARRARD principle, whereby the entire molor is suspended in air by two sets of counterbelacking tention surfags. This intigue mounting eliminates even the barest possibility of vibra-tion being transferred to the unit olate.

A NOISELESS MAIN SPIN-DLE: Rotates an single, spe-cially designed frictionless semi-elliptical bearing of plassible bronze which eliminates note and numble and it simple and inscen-sive to check and replace.

BUILT-IN PRESSURE LUB-RICATING SYSTEM: Over-steed greate-housing permonently mounted on main spindle to insure continuous, proper lubrication at all times. Knurled knob, early accessible from top of unit for furning, forces additional lubricant into spindle, when required.

A VARIABLE SPEED CONTROL: Simple, looloraal eddy current brake parmits intantaneous variation of all 3 speeds. Positive action at all times through permanent magnet, which interacts with revolving metal disc. No friction, no loss of efficiency.

SPEED SAFETY LOCK: Makes II mandatory to shut unit off before switching speeds. An important talety device, preventing lamming of Idiers and operating mechanism. RESISTOR-CONDENSOR NETWORK: Eliminates thutoff noise, which is normally induced through pickup to loud-speaker.

speaker,

PERFECTED TURRET-DRIVE

MECHANISM: Large, true pulleys
actuate oversized live rubber interwheel, which is mounted on bubedrings and retracts upon shuroff.

SHUTOFF BRAKE: Stops free turn-rable revolutions when unit is switched off.

Suppension system; permits unit to be mounted firmly to motorboard in fixed relationship to tone arm. Entire motorboard lincluding turntoble and tone arm. Its then applied and tone arm. Special conteal Gazrard aprings and other hardware provided.

HEAVY UNIT PLATE: En-

SPECIFICATIONS: Voltage: Dual range, 100 to 130 and 200 to 250 volts. 50 cycle pully ovaliable. Wow: Less than 0.2% Flutter: Less than 0.63% [Gaumant—Kalee Waw and Flutter Meter Type 564] 3000 cycle constant frequency records at 33½, 45 and 76 pan. Rumble: Virtually con-existent, Cabinet space required: 16" back to front \* 13½" wide \* ½\" above lexicaling pickup) and 3½" below top of materboard. Weight: Net 16 lbs., Gross 20 lbs.

A quality-endorsed product of the British Industries Group:

• GARRARD Record Players • LEAK Amplifiers

• WHARFEDALE Loudspeakers • R-J Enclosures

• RIVER EDGE Cobinets • GENALEX Tubes

MULTICORE Solders



INDIVIDUAL INSPECTION
REPORT and owner's manual:
Great attention has been given
to quality control details
appreciated by the connoisseur;
including the most exhaustive
performance test-procedure
ever devised by a gramaphone
manufacturer. Accurate
measurements of speed, wow,
flutter, rumble, flash and
insulation are contained in an
individual inspection card,
enclosed with each Garrard
Turntable only. Also furnished
are a comprehensive 24 page
book-hound owner's manual
and a permanent, heavy-duty
stroboscope. INDIVIDUAL INSPECTION



Typical installation on base with a popular tone arm.

Stote\_



Write for illustrated B.I.C. High Fidelity Plan Book . . . British Industries Corp., Dept. A-12-5 Port Washington, New York

Please send B.I.C. High Fidelity Plan Book.

| Name   | The same of |     |
|--------|-------------|-----|
| Street |             |     |
| Sircor |             | 100 |

## ABOUT MUSIC

HAROLD LAWRENCE\*

Assisting At The Piano . . .

L'HOUGH NO ONE refers to a psychologist as a "psychologyist," the word 'accompanyist'' is still in circulation-a minor but revealing indication of the way in which members of this profession are frequently regarded. Even to many of those who pronounce the word correctly, the accompanist is little more than a shadowy figure making discreet noises around the curve of the concert grand. In critical reviews, he is generally an afterthought: - was the able accompanist," "Assisting at the piano was ---," or, "Mr. was throughout an alert and sympathetic pianist.' The more cynical music lover describes the accompanist as a disappointed soloist, just as the violist is labelled a frustrated violinist, or the critic a thwarted musician. In the hierarchy of the world of music, the accompanist ranks low indeed. There are pianists who would sooner bone herrings than accept an accompanist

Music's second-class citizen has not only the soloist and public to blame for his predicament. Reconciled, or rather resigned, to being "in harness," the experienced accompanist will take the line of least resistance. If he is an able assistant, he will adapt his style to that of the soloist, anticipating a change of pace, an alteration of tonal color, or a crescendo and diminuendo. But the more skillful he becomes, the more the danger of his losing sight of the ultimate goal: that of making music together. How many times have we heard a singer rise on an impassioned phrase while the accompanist, though dutifully playing louder, hardly generates enough excitement to palpitate a jelly fish? As a matter of fact, the forte (not to mention fortissimo) is rarely found in some accompan-

\* 26 West Ninth St., New York 11. N. Y.

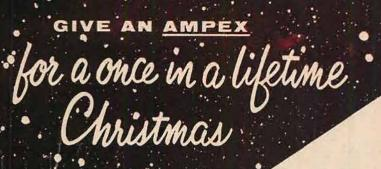
ists' equipment. They sometimes have to use it, but they'd rather not. This desire not to obtrude affects phrasing as well as dynamic range. Finding himself alone with a melody, our accompanist will perform it a bit faster than he should and in a most routine, ''let's get it over with'' fashion, so that when the soloist takes over, the contrast will be to the latter's benefit.

At sonata recitals the accompanist's stigma is occasionally removed. Here the pianist is an equal partner in the musical activities. Furthermore, applause is meant for him, too. At the conclusion of a piece, he needn't remain seated, rising only when beckoned. Simultaneous bowing, however, is still a rare occurrence on the concert platform. With all due respect to such pianists as Emanuel Bay, Alexander Zakin, and Ralph Berkowitz, the public pays to hear Heifetz, Stern, and Piatigorsky. There are exceptions, of course, both in concerts and on recordings. In the combination of a pair of stellar personalities, each receives top billing, as in the following cases: Bruno Walter and Lotte Lehmann, Artur Schnabel and Pierre Fournier, Rudolf Serkin and Pablo Casals, Robert Casadesus and Zino Francescatti, Alfred Cortot and Maggie Teyte, and Vladimir Horowitz and Nathan Milstein.

Some accompanists have achieved high reputations in their field. Among them is at least one who is proud of his métier. His name is Gerald Moore. Virtually every famous singer of the past three decades and many of the world's greatest instrumentalists (not to mention countless other lesser known musicians) have benefited at one time or another from the superb accompaniments of this English pianist. Moore is a regular visitor to E.M.I.'s studios where his records number in the hundreds. He is

"The Unashamed Accompanist"







#### EXCITING STEREOPHONY RIGHT IN YOUR LIVING ROOM

#### THE AMPEX 612 STEREOPHONIC SOUND SYSTEM

Overwhelming! The startling realism of true stereophonic sound that only a superb tape machine can provide.

And what a gift for the family. The 612 achieves vivid reproduction... music that seems to have actual presence right in the living room. It plays full and half track tapes too. Complete Stereophonic Sound System, in custom designed cabinets, is priced at \$699 — a lasting investment in listening and enjoyment.





#### SUPERB RECORDING ANYWHERE

#### THE AMPEX PORTABLE 600 & 620

Perfect! For the discriminating music lover ... hi-fi fan ...
professional musician ... or talented youngster, the
Ampex 600 is the finest tape recorder you can give. Its

brilliant tone and precise pitch combine with rugged construction for years of trouble-free performance. The 600 costs \$545. The matching 620 Amplifier-Speaker is priced at \$149.50. Together, in handsome Samsonite carrying cases, they form a complete integrated system — portable perfection in sound.

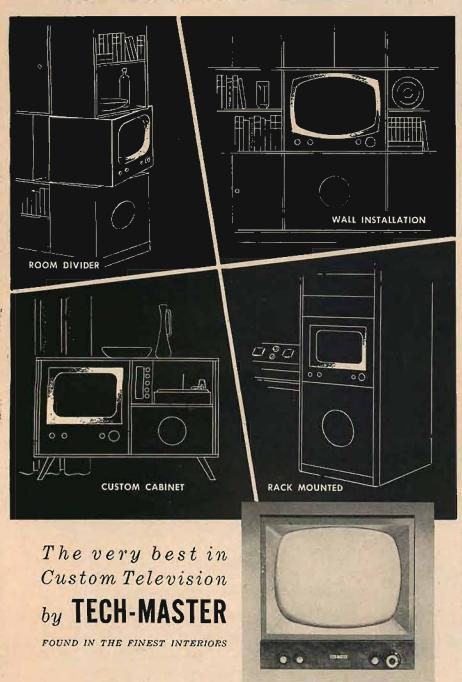


Distributors in principal cities (see your local Telephone Directory under "Recording Equipment.") Canadian distribution by Canadian General Electric Company.

#### SIGNATURE OF PERFECTION IN SOUND

934 Charter Street, Redwood City, California

## No matter where...



As the custom installation signifies the ultimate in well-chosen decor... so the name Tech-Master stands for the utmost in Custom Television. The reputation established with the manufacture of the renowned Model 630 chassis is further enhanced by the outstanding Tech-Master Audiophile and Sound Theatre.

Only Tech-Master has these outstanding plus features: \* World-famous 3 tube synchro-lok picture circuit for constant picture stability. \* 30 tubes fully used. \* "Full Frame Mounting"... just a simple cutout is required for installation. \* High fidelity picture as well as exceptional audio reproduction.



See your Custom hi-fi dealer today . . . or write
TECH-MASTER CORPORATION
75 FRONT STREET, BROOKLYN, NEW YORK

also the author of several books including The Unashamed Accompanist (1943), and Singer and Accompanist (1954). In October, 1954, he gave a lecture-recital in a well-filled Town Hall. He began his program by playing the accompaniment to It Bacio, a dreary succession of com-pahehords. This was by way of illustrating "what most people think accompanying consists of." He then proceeded to show the other side of the coin. The art song, he said, is actually a duct for voice and piano, and should be regarded as such by the artists involved. By not realizing this, the pianist—more often than the singer—fails to exploit the technical as well as interpretive resources of his instrument.

Understanding the text of a song is also vital to the correct accompaniment. Moore recalled a story about Hugo Wolf's Bitt' ihn, O Mutter (Beg him, O Mother). The daughter is pleading with her mother to prevent Cupid from releasing his dart. A budding young lady accompanist chose the song as an audition vehicle for Moore. As she seemed about to bang the opening notes, Moore interrupted her with: "Do you know what these words mean?" "Yes," the student replied. "O, mother, bite him!"

While devoting most of his program to Schubert, Brahms, and Wolf leider, Moore also examined sonata playing with the same mixture of wit and instruction. Most of the program is now on a delightful Angel recording entitled The Unashamed Accompanist (35262).

Unfortunately for the accompanist, there are still many pieces and songs of the Il Bacio variety left in the repertoire. Paganini's Moto Perpetuo, Kreisler's Liebesleid, and Saint-Saëns' Introduction and Rondo Capriccioso are a few examples. What the soloist frequently overlooks is the fact that his virtuoso training, at home in works of this kind, becomes a handicap elsewhere. There are actually times when he accompanies the piano part. Take Beethoven's Spring Sonata: it opens with a theme played by the violin above a gently rippling, eighth-note pattern. At the eleventh bar, the roles are reversed; but in some cases, you'd never know it. The gentle rippling is transformed into a Krentzer étude with raised fingers, while somewhere in the distance the poor pianist timidly

enunciates the melody. An ideal "live" balance, on the other hand, can be and has been destroyed in the recording studio, where microphone placement makes for critical differences. Even one of the world's leading accompanists, Gerald Moore, has fallen victim to improper engineering, unwittingly drowning out baritone Dietrich Fischer-Dieskau on an HMV performance of Schubert's Der Erlkönig. În the majority of instances of imbalance, however, it is the name artist who recommends the setup that will favor his own part. Of course, with two prominent musicians in the studio, the technicians must remain impartial.

At the turn of the century, string quartets were "led" by the first violinist. Today, the term is outmoded. The accompanist likewise is coming into his own. But what he still wants, when the music demands it, is not less taxation, but more representation.




#### New acoustic filtering keeps out ALL interference

- New turntable design principle, acoustic filtering, prevents speaker, building and motor vibrations from ever reaching the turntable. This frees record playing from distortion found in conventional systems.
- Center-gear drive, with torsional filtering, eliminates "garbling" of high frequencies which results from the flutter inherent in rim drive.
- Separate vernier control of each speed allows superexact pitch adjustment. Convenient pushbutton selection of 33½, 45 and 78 rpm speeds.
- Optical stroboscope for extremely precise speed settings, even while record is playing.
- Built-in vibration isolation and pickup arm mounting system simplify installation.

#### TECHNICAL SPECIFICATIONS

Rumble more than 60 db below recording level — wow and flutter less than 0.1% — built-in slip-clutch permits cueing — heavy non-magnetic cast aluminum turntable — heavy-duty special induction motor with dynamically balancerotor and extremely low hum field — pickup arm mounting board furnished with turntable — dimensions: 16% x 14½ x 7½ — accessory mahogany base \$14.95\*

All-In-One AM-FM with Equalizer Preamplifier



331 AM-FM (Binaural) Tuner \$189.95\*

#### The perfect answer where space is at a premium

- Includes complete equalizer-preamplifier with Bass, Treble and Loudness controls, plus four-position record compensator.
- Same sensational AM, FM, and binaural performance as in 330 tuner described above.
- Special provisions for playback of pre-recorded tape through your music system.
- New two-speed planetary-drive tuning; high speed for instant station choice, slow speed for precise tuning to weak stations.
- New chassis design of the 331 and 330 makes custom installation very simple. Beautiful accessory case available for using tuner on table top or shelf.

#### TECHNICAL SPECIFICATIONS

FM and AM sections same as 330, above — selector switch for two high level inputs, four equalization curves (RIAA-NARTB-Ortho., Orig. AES, Orig. Col. EUR 78), NARTB tape playback, FM, AM wide range, AM normal, AM distance— bass and treble controls — two magnetic pickup inputs — recommended for use with any H. H. Scott power amplifier — beautiful accessory case \$9.95 \*Slightly higher west of Rockies.

#### FREE — valuable booklet on high-fidelity amplifiers!

Send this coupon, with your name and address, or write for FREE BOOKLET A-1255 and complete catalog on amplifiers, tuners, turntables, and noise suppressors.

H. H. Scott, Inc., 385 Putnam Ave., Cambridge, Mass.

h.h. Scott

385 PUTNAM AVE. • CAMBRIDGE 39, MASS.



#### THE ONLY STUDIO-QUALITY RECORDER UNDER \$300!

If you want to make studio-quality tapes and have less than \$300 to spend for equipment, there is only one tape recorder you can buy—the DeJUR Dual Professional!

The DeJUR Dual Professional, operating at an economical speed of 7½ ips (up to 90 minutes of playing time for less than the cost of a good LP record!) equals or exceeds the performance of high-priced professional recorders, operating at 15 ips!

We invite you to compare the DeJUR Dual Professional with the most expensive tape recorder made. Listen to both in an A-B test. We're sure you won't be able to tell the difference!

Here are a few of the specifications (checked by an independent engineering firm and confirmed by the testing laboratories of America's leading high fidelity distributors):

FREQUENCY RESPONSE. At  $7\frac{1}{2}$  ips, 40 cps to 16,000 cps,  $\pm$  2 db. At  $3\frac{3}{4}$  ips, 50 cps to 10,000 cps,  $\pm$  2 db.

SIGNAL TO NOISE RATIO. Noise is down 55 db. (equalling or exceeding the figure for recorders priced at \$600 and up!)

wow and Flutter. Less than 0.1% at 7½ ips, 0.2% at 3¾ ips (The competitive recorder closest in performance has 0.25% and costs \$100 more!) Such a low figure is made possible by the use of a heavy-duty, dual-speed, reversible hysteresis motor (not a 4-pole motor) which is independent of line voltage fluctuations.

EQUALIZATION. Professional NARTB equalization is employed so that the new commercial pre-recorded tapes can be played back with perfect "broadcast" fidelity.

INSTANT TRACK SWITCHING. Four separate heads are used—an erase head and a record-playback head for each of the dual tracks. When the end of the reel is reached on the end of the reel is reached on the first track, simply press a key and the tape motion is reversed, automatically recording or playing back the record track. Anyone who has fussed and fumed while changing reels in the middle of a symphony will greet this feature with cheers!

ELECTROMAGNETIC DYNAMIC BRAKING. No belts, pulleys or

clutches to get out of order and deteriorate performance! Instantan-eous stops in record-playback, 1/4" in fast wind - without tape stress or

ILLUMINATED TAPE COUNTER. Clock-like dial indicates footage so accurately tape can be indexed to a single note!

AUTOMATIC STOP. By the use of inexpensive DeJUR Aluminum foil leaders, tape motion can be stopped automatically at the end of a reel.

PUSH-BUTTON KEYBOARD. All functions are controlled by relays actuated by piano-type keys for simple, easy operation.

INPUTS. 2 high, 1 low inpedance.

These are just a few of the many specifications which make the DeJUR Dual Professional the only logical choice of the serious high-fidelity enthusiast.

DeJUR Dual Professional Tapedeck ready to plug into your high fidelity system—only \$299.50 audiophile net.

Also available in handsome, scuffproof carrying complete with built-in 6watt power amplifier, 2 electro-static speakers, 3 PM speakers and wide range cardioid microphone for only \$379.50 audio-phile net.



AVAILABLE ACCESSORIES. Remote control foot switch \$19.50 DeJUR wide-range cardioid mike \$29.50.

WRITE FOR COMPLETE SPECIFICATIONS

DeJUR-AMSCO CORPORATION Dept. A-2, Long Island City 1, N. Y.

NOTHING COMPARES WITH A Dual Professional TAPE RECORDER

#### LETTERS

No Needling?

SIR:

My article in the October issue ("The record dealer views the stylus problem") has, by all the evidence, caused a considerable stir, especially among record dealers. Many of them have written kind comments about the article relating to our mutual needle problems. Many interesting letters have also been received from individuals outside of the music industry—engineers, executives, and so on—also commenting favorably. In all truth, we have yet to receive one letter making adverse criticism about this article.

Many thanks for printing the story.

SAM GOODY

235 W. 49th St.,

New York 19, N. Y.

(Thanks for writing it. Ed.)

#### Sealed Records

SIR:

Mr. Bartok's problem with scaled records is a real one, and I can understand the failure of his experiment since I am one of the customers on which it failed. Unless I am familiar with a particular recording I would hesitate to buy it without a hear-

I agree with Mr. Canby that it would be nice to buy records undamaged by the record butchers that often frequent the record shops. The seal that is not a seal is of little value, as one local record dealer found after opening one for me only to find that someone else had been there first.

Surely there must be a solution to this problem, at least for those dealers that handle a relatively large volume. I have often wondered why the demonstration record principle is not used in a joint plan between manufacturers and dealers. Some large dealers have done this on their own, I feel that some mutual arrangement could be worked out that would help every-

Let us not give up yet.
Donald S. Bliss

Route 2, Box 419, Albuquerque, N. M.

#### Employment Register . . .

Positions Wanted and Positions Open are listed here at no charge to industry nor to individuals who are members of the Audio Engineering Society. Positions Wanted listings from non-members are handled at a charge of \$1.00, which must accompany the request. For insertion in this column, brief announcements should be sent to AUDIO, P. O. Box 629, Mineola, N. Y. be-fore the fifth of the month preceding the date of issue.

• Leaving army in July '56. Seeking permanent employment career in audio and hi-fi. Degree in Physics; Phi Beta Kappa; lifetime interest in music and sound. highly experienced in dealing with the public; excellent facility with technical equipment and literature. Married, age 26, own car. Desire to locate in Wash., Phila., N. Y., or Boston area. Box 1201, Audio.

\*Audio Engineer. Experienced hi-fi and PA circuit and prototype development. Must be familiar with practical measurement techniques and capable of bench work. Challenging work with a leading New York manufacturer. Box 1202, Audio.

... and just in time for Christmas!



SAVE

Here's your favorite recording lape-"SCOTCH" Brand Magnetic Tape 111 at a new low price! "SCOTCH" Brand slashes the price from \$5.50 to just \$3.50! Take advantage of this giant saving to stock

up on the tape used by radio stations the world over.

> "SCOTCH" Brand Magnetic Tape 111 offers you superior recording results ... reel-toreel uniformity, higher fidelity and the exclusive new "Loop-Lok" reel for easier threading. No wonder it's the first choice of engineers here and in almost every country abroad!

Buy now. See your dealer and treat yourself and your recorder to the best in sound. And don't forget you save \$2.00 on every reel!

REG. U.S. PAT. OFF. BRAND

Magnetic Tape 111

The term "SCOTCH" and the plaid design are registered trademarks for Magnetic Tape made in U.S. A. by MINNESOTA MINING AND MFG. CO., St. Paul 6, Minn. Export Sales Office: 99 Park Avenue, New York 16, N.Y.





#### REK-O-KUT B-16H

FOR BROADCASTERS AND RECORDING STUDIOS

The B-16H offers you the finest professional performance at the lowest cost. Functionally and economically it is the outstanding investment in the turntable field.

Mechanical simplification is the engineering secret of the B-16H. No more parts have been used than are absolutely essential for efficient operation. Because of this, the B-16H has proven itself to be consistently reliable in performance. And it requires no more than routine maintenance.

Here are some of the feature advantages:

• Hysteresis synchronous constantspeed motor • Cast aluminum turntable—lathe-turned with extra-heavy rim—dynamically balanced • Singleball pivot bearing suspension • Instantaneous selection of record speeds: 33½, 45 and 78 rpm • Built-in, retractable 45 rpm record hub • Attains operating speed within ½ revolution • Speed regulation well within NARTB standards • 15¾-inch turntable diameter allows ⅓ inch overhang for cueing • Fits most existing consoles.

Extremely low distortion—rumble, wow and flutter—has been achieved through effective acoustical damping—in idler design and motor suspension—careful attention to motor bearings—concentricity of parts—proper hardening of surfaces—and the many techniques which make up the years of specialized experience acquired in the development of high quality recording and playback

equipment.

Model C-78 for B-16H .....\$109,95



Write for complete specifications to Dept. AM-1

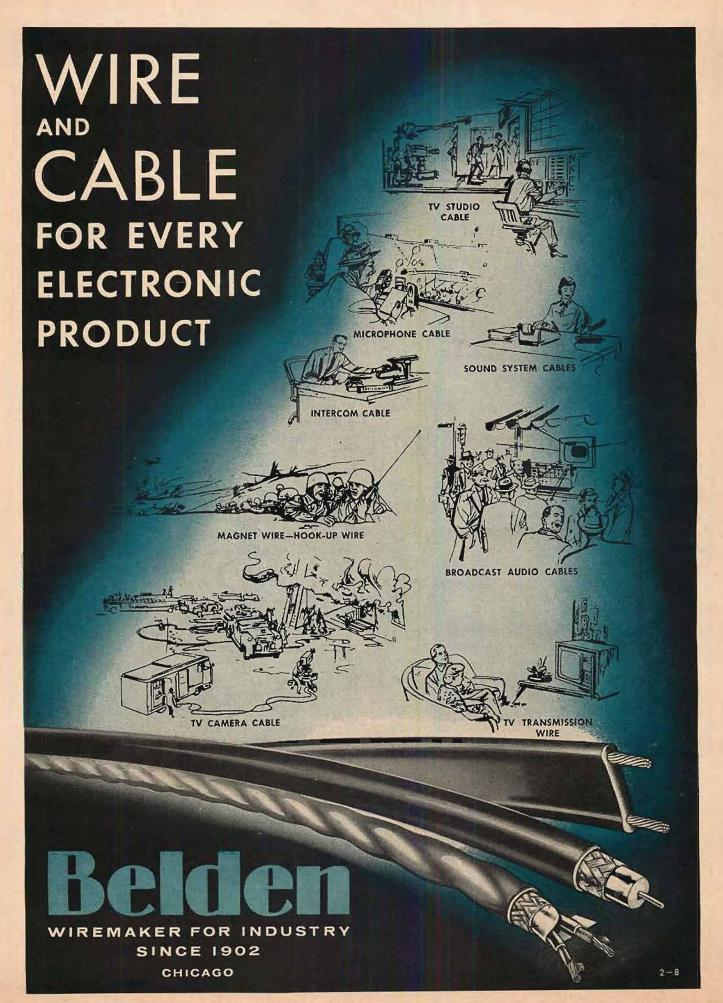
#### REK-O-KUT COMPANY

Makers of Fine Recording and Playback Equipment 38-01 Queens Boulevard, Long Island City I, N. Y.

#### **NEW LITERATURE**

- e ORRadio Industries, Inc., Opelika, Ala., in a new folder titled "How Magnetic Tape Is Made," offers free to owners and operators of tape recorders, students, and others interested in magnetic recording, a great deal of useful and interesting information about the manufacture and quality control of magnetic recording tape. The publication thoroughly describes and illustrates in a series of photographs every step in the manufacture of tape, from start to finish. Written in the language of the layman, this booklet will be of great interest to every tape recorder owner. Your request for a free copy should be directed to Dept. 25 at the address shown above.
- Harman-Kardon, Inc., 520 Main St., Westbury, N. Y., has just announced a new 17-page full-color catalog containing information on the complete line of H-K high-fidelity instruments. Profusely illustrated, the booklet pictures each unit in an appropriate setting with brief specifications and descriptive highlights. This catalog will give the reader not only an understanding of the various Harman-Kardon hi-fi components, but will also assist him in gaining full comprehension of the term 'high fidelity.' Copies are available from hi-fi dealers throughout the country or by writing direct. D-2
- e Shure Brothers, Inc., 225 W. Huron St., Chicago 10, Ill., explains the function and importance of the pickup cartridge in a high-fidelity system in a booklet issued in behalf of the new Shure "Music Lovers" cartridge. The publication contains considerable information on the potentialities of barium titanate cartridges for hiffreproduction. Thoroughly described is the new Shure cartridge and its "needleshift" design which eliminates turnover of either the cartridge or the stylus, and the simple method of replacing the stylus in seconds. Copy will be mailed on request.
- e General Industrial Company, 5746 N. Elston Ave., Chicago 30, Ill., has just published a new and colorful catalog which features many items that have been added to General's standard line consisting of inter-communication systems, steel shelving, lockers, and storage cabinets. Shown in a wide variety of sizes and capacities are plastic drawer cabinets which are ideal for small tools, nails, etc. Copy will be mailed free on request.
- e Ohmite Manufacturing Company, 3680 Howard St., Skokie, Ill., gives specifications and features of the new Ohmite line of small wire-wound vitreous-enameled resistors with axial leads in a two-page Bulletin No. 147 which has just been published. Listed in the folder are the two sizes, 5 and 10 watts, which are carried in stock in a wide range of values. Also shown is a price schedule. Copy will be mailed on request.
- Malled on request.

  Bakelite Company, 300 Madison Ave., New York 17, N. Y., presents a wealth of information of great value to manufacturers of electronic equipment in a new. revised "1956 Condensed Reference File of Bakelite Plastics and Resins." The 12-page booklet summarizes technical data about the wide range of special and general-purpose Bakelite phenolic, vinyl, styrene, polyethylene, fluorothene, polyester, silicone and epoxy plastics and resins, and Krene film and sheeting. More than 50 plastics and resins are described under the headings: Molding Materials, Extrusion Materials, Vinyl Calendering Materials, Protective Coating Resins, Flexible Packaging, Flexible Pilm and Sheeting, and Plastic Rigid Sheets. Copies of the booklet are available to business firms on request.
- Blectro-Voice, Inc., Buchanan, Mich., does a superb job of illustrating and describing the entire line of E-V professional microphones for TV and broadcast use in a new 32-page catalog which is of equal value to station management and engineers. The booklet gives detailed application information, also features and specifications for each E-V microphone used in TV and broadcasting. Operating principles are described as well as operational features such as polar patterns, frequency-response curves and wiring diagrams. Development and manufacture of the microphones is explained in a special section. Requests for copy should specify Catalog No. 120.



## EDITOR'S REPORT

#### **END OF SHOW SEASON**

THE FIRST OF DECEMBER comes a temporary cessation of audio shows, giving us time to mix into the greatest show of all—Christmas. And a good thing it is, too, for it would be more of a chore than usual to try to attend audio shows and keep up with the required amount of shopping—including both that which we want to do and that which we feel obliged to do. Naturally, many of us will indulge some of our Christmas savings for new pickups, turntables, changers, arms, amplifiers, speakers, and cabinets, or at least we may try to get away with it, and anyhow, there's no harm in dreaming, is there?

Perhaps it is just as well that the last of the shows ends on November 6, for by Christmas time we may (possibly) have forgotten just what it was that we wanted most and would acquire as soon as the budget permitted. And even though budgets become strained traditionally over the year-end, there is still a surprisingly large volume of sales during the months of November and December.

The Industry's first show under its own banner was held in Philadelphia, and a most successful show it was, we are told by our associates who attended. This is only the forerunner of more industry-run shows, and it is likely that they will continue to be as successful as the first one.

The show in Mexico was also industry run, and it too was a complete success. Measured by what the exhibitors expected and planned to consider a success, the show rang up an impressive 200 per cent. The AMIAF had convinced itself (not us, we admit, modestly) that an attendance of 5000 would be considered good—yet the three-day exhibit played to a

house of over 10,000. And it was by far the most beautiful audio show ever held so far, with decorations and flowers that would do credit to the plushiest fashion exhibit. Since we recognize that we may be somewhat prejudiced by the reception we received at the hands of the people in Mexico, we have asked Leonard Carduner to describe the show to our readers, assuming that in one trip he may not have succumbed to the lure of our neighbors to the South.

#### EYES IN BACK AND IN FRONT

It is the usual custom in December for editors to review their progress over the past year and make optimistic statements about the coming twelve months. We have tried that many times, and after turning out what we consider to be a masterpiece of literature, we seem to remember that it sounds familiar. Checking back to the previous December, we often note that the material is an almost verbatim copy of the earlier effusion. So this year we will refrain from much eulogizing and promising and say only, "Let's look at the record."

Our worst fault in '55 was in coming out late, starting with late Spring and continuing until October. Now we are nearly up to normal again—one cannot catch up completely in one month, anyway—and we promise we shall try to stay there. Even the most unbelieveable of excuses actually happened to us this year—one of the two-color presses did break down.

This year, we shall keep our New Year resolutions to ourselves, so if we fail only our conscience will bother us. After all, we do want Audio to be your favorite magazine, and that is what we strive for constantly. We can only promise to keep on trying.

## Merry Christmas & Happy New Year

from all of us to all of you

#### the first really new pickup in a decade




Made by perfectionists—for perfectionists. The FLUXVALVE is literally the cartridge of the future, its unique design meets the demands of all presently envisioned recording developments, including those utilizing less than 1 mil styli.

There is absolutely nothing like it! The FLUXVALVE Turnover Pickup provides the first flat frequency response beyond 20kc! Flat response assures undistorted high frequency reproduction — and new records

retain their top "sheen" indefinitely, exhibiting no increase in noise . . . Even a perfect stylus can't prevent a pickup with poor frequency characteristics from permanently damaging your "wide range" recordings.

With this revolutionary new pickup, tracking distortion, record and stylus wear are reduced to new low levels.

The FLUXVALVE will last a lifetime! It is hermetically sealed, virtually impervious to humidity, shock and wear...with no internal moving parts.



The FLUXVALVE has easily replaceable styli. The styli for standard and microgroove record playing can be inserted or removed by hand, without the use of tools.

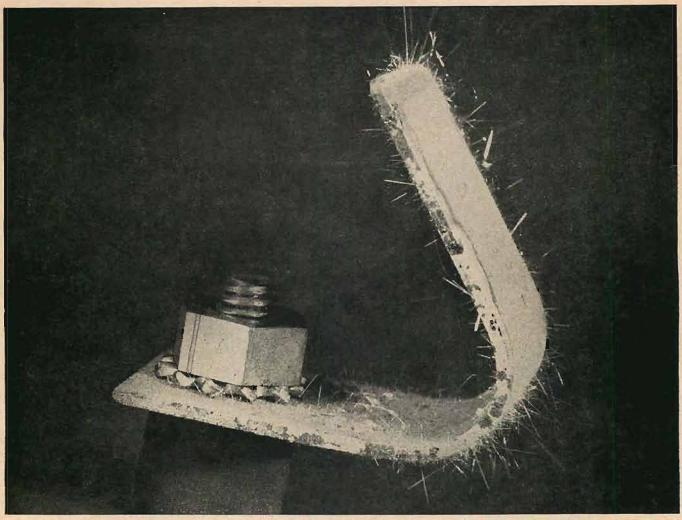
For a new listening experience, ask your dealer to demonstrate the new FLUXVALVE...words cannot describe the difference...but you will hear it!

"FOR THOSE
WHO CAN
HEAR THE
DIFFERENCE"



PICKERING & CO., INC.
DCEANSIDE, LONG ISLAND, N. Y.
PLONEERS IN HIGH FIDELITY

... Demonstrated and sold by Leading Radio Parts Distributors everywhere. For the one nearest you and for detailed literature: write Dept. A-9.



Whiskers on tin-plated steel, enlarged 6 times. Immense yield strength of metals in whisker form was discovered by Bell scientists.

#### The clue of the metal whiskers

The habit of close observation at Bell Laboratories often turns "tremendous trifles" into important scientific progress. Such a case occurred when unexplained short circuits in wave filters seemed to be associated with a zinc-plated mounting bracket.


Close scrutiny disclosed a whiskery growth on the zinc plating. Similar whiskers of tin were found growing on tin-plated equipment. Studies showed the whiskers to be tiny single crystals of metal.

Suspecting that these unusual crystals might be of essentially perfect structure, alert Laboratories scientists saw an opportunity at last to test

an important metallurgical theory.

The scientists studied the whiskers, grew larger ones, and showed that the crystals had enormously high yield strength as predicted by the theory for perfect crystals—a strength far greater than for the same metal in any other known form. This clue has opened new frontiers in the study of what makes metals strong or weak, and has excited metallurgists all over the world.

Thus, another new advance has come out of the Bell Telephone Laboratories practice of scrutinizing everything that can play a part in better telephone service.



Through the study of thousands of specially cultivated whiskers, Bell scientists seek to prevent treacherous growths in telephone equipment.

#### BELL TELEPHONE LABORATORIES



## Electronic Organ In Kit Form For Home Construction

RICHARD H. DORF\*

In Three Parts—PART I

Full details on design and construction of AGO-spec concert organ which can be built by anyone from kit parts.

OW THAT ELECTRONIC ORGANS can be designed and built to sound just about any way the designer wishes -up to and including a really fine imitation of pipe-organ sound-the future appears to contain a genuine boom in organ sales among the general public. Electronic organs are nothing new, however, to a large group of people (most of them technically inclined) who have for years wanted to build one and many of whom have spent countless hours trying to evolve successful designs and/or duplicate commercially built units. Unfortunately, experience is the best teacher in this kind of work and there is little practical experience to draw on; this, and the necessity for some very

\* Electronics Consultant, 255 West 84th St., New York 24, N. Y. special parts not available from electronic supply houses, has kept the number of successful amateur organ efforts down to a very small handful.

Recently, however, The Schober Organ Corporation<sup>1</sup> has come out with what appears to be the answer to the organ constructor's prayer—a full concert organ which can be built by anyone, with or without technical experience—from several kits of parts accompanied by exceptionally clear and informative instruction material. The kits are expected to attract not only the people who have long yearned to build an organ, but also those who may never have thought of it before but would like an organ and find attractive the idea of

1 35 Dail St., New Hyde Park, N. Y.



Fig. 1. The complete Schober Electronic Organ in the console designed for it.

acquiring one for less than half the price of its commercial equivalent. There are 24 separate kits which, when assembled, make up the complete organ, leaving the constructor with nothing to seek out on his own except solder and ordinary radio tools. To increase the price advantage and make things easy for the constructor of modest income, each of the kits may be bought separately when and as the money becomes available.

There is nothing toy-like about the Schober Organ, nor is it an abbreviated or cut-down version of anything. It has two full 5-octave manuals, full 32-note pedal keyboard, 19 stops giving as many authentic-sounding pipe-organ tone colors, and six inter- and intramanual couplers. Playing dimensions conform to those set up by the American Guild of Organists for pipe organs. The instrument is played exactly like a pipe organ—including registration—and sounds so much like one that the first question from many nontechnical people is, "Where are the pipes?"

#### **Design Standards**

Designing a fine electronic organ for home construction is a bit more difficult than designing one that is to be sold in stores as a complete unit. In addition to assuring that the instrument will be as good musically as its commercial counterpart, special approaches and techniques must be used in physical design to make certain that the average (and also the less handy than average) constructor will be able to understand the job and do it with a minimum of error and profanity. The detailed descriptions later in this article will show how this has been done. Suffice it to say at this point that three principal factors are important:

1. Unitized construction. In the electrical equipment there are functionally 20 separate sections. In a commercial organ these might be combined into a few major groups, with each group



Following the phenomenal success
of the industry-sponsored
Philadelphia High Fidelity Music Show
held in November of this year

#### THE INSTITUTE of HIGH FIDELITY MANUFACTURERS



a non-profit corporation devoted to the advancement of quality in sound reproduction

ANNOUNCES that it will hold its first

#### NEW YORK HIGH FIDELITY SHOW

during SEPTEMBER 1956



These industry-sponsored shows are intended to provide the place and the opportunity for new audio developments, techniques and equipment to be seen, heard and appraised by the general public. The readers of this magazine are earnestly solicited for their views on show format and practices, that these shows may better serve the growing public interest in high fidelity.

Please address all replies to: Show Plans Committee

INSTITUTE OF HIGH FIDELITY MANUFACTURERS, INC.
25 Broad Street, New York 4, N. Y.

foil; it was only able to retain its shape partially, and that for very few playings. Subsequent technical improvements, however, made the phonograph a popular device by the turn of the century. It is curious that our modern recording system, in which the record is a mechanical copy of the original master, is more closely related to Cros's system than to Edison's. Emil Berliner, the father of the moulded or cast record, began his research work by successfully carrying out Cros's proposals.

#### The Mechanical or "Acoustic" Phonograph

It would be useful to consider the design of the non-electric phonograph, as illustrated in (A) of Fig. 3—3. A better insight can thereby be gained into the function of the various components of a modern electronic system.

The wave forms frozen into the record groove control the vibrations of the playback stylus when the groove is traveled past the stylus by a revolving turntable. These stylus vibrations, although they contain a fairly large amount of mechanical energy, engage practically no air, like the revolutions of a bladeless electric fan. The needle is therefore attached to a diaphragm, which vibrates in sympathy with the stylus and has a much larger surface area in contact with the air of the room.

But even the reproducing diaphragm doesn't get a sufficient bite of the air for practical purposes. Therefore the diaphragm is placed at the narrow throat of an acoustical horn, and the actual usable sound emerges into the room from the much larger mouth of the horn. The system works somewhat as though the diaphragm area were really that of the horn's mouth.

It can be seen that all of the energy radiated by the horn is taken from the mechanical vibrations of the needle, and the forces between needle and record groove are necessarily very great. This has obvious implications for record wear, but perhaps more important, the demands for power placed on the "sound box" or "speaker" (old-fashioned terms for the needle-diaphragm-head assembly) place a severe limitation on musical fidelity. High distortion and peaked and severely limited frequency response are to be expected.

#### The Phonograph Amplifier

The solution to this problem lies in changing the function of the phonograph pickup, from the primary generator of sound power to a device which controls an ontside source of power. If the power from the ontside source is made to oscillate in imitation of the needle vibrations, two benefits can be derived:

- 1. The final output of the sound derived from the record groove can be much louder.
- 2. The power demands on the pickup itself are no longer heavy. The pickup can be designed for quality rather than loudness; the problems of uniform, extended frequency response, and low distortion, are considerably lessened. So, incidentally, is the required weight on the pickup and the grinding away of the record groove.

The controlling of an outside source of power to conform to given oscillations is called amplification. The first phonograph amplifier was pneumatic: the needle was made to actuate an air valve, which periodically throttled a flow of compressed air. Most of the work of radiating sound power was thus performed by the air compressor, and the stylus was relieved of part of its burden.

All modern sound reproducing systems use amplifiers, but unlike the first pneumatic systems these amplifiers are electronic. The phonograph pickup is no longer a sound generator but an electric generator. It produces small alternating voltages at its terminals, whose wave forms conform to those of the groove and of the recorded sound. The

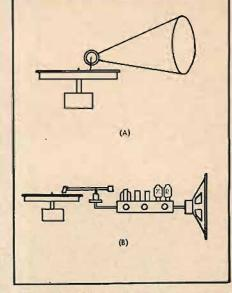


Fig. 3—3 (a) The mechanical phonograph
(b) The electric phonograph.

pickup has to generate very little power, because the output voltage can be amplified to almost any desired degree. The amplified electrical power must finally, of course, be converted back into sound by a loudspeaker. The two types of reproducing system, electrical and purely mechanical, are shown in Fig. 3—3.

#### The Modern Sound Reproducing System

The purpose of the historical approach used above has been to furnish the reader with an appreciation of the reason for the modern audio system being designed as it is. With the electronic amplifier supplying the brute force, so to speak, the mechanical components—pickup and loudspeaker—can be built in such a way as to suppress the natural resonant tendencies inherent in mechanical vibratory systems.

Before discussing each of the audio components in detail, it would be useful to make a brief survey of the entire reproducing system. The complete system is illustrated in Fig. 4-3.

First of all the disc record must be revolved by a motor and turntable. The chief operational requirements of this part of the system are that it revolve at the correct speed, that the speed be constant, and that extraneous vibrations do not communicate themselves to the pickup.

The first of these requirements is for the purpose of keeping the reproduced music at the same absolute pitch at which it was recorded: too fast a turntable speed will make the pitch sharp, and too low a speed will make it flat. The second condition listed, constant speed, is required in order to avoid pitch variations, or "wow". The third requirement, lack of extraneous vibrations, (Continued on page 51)

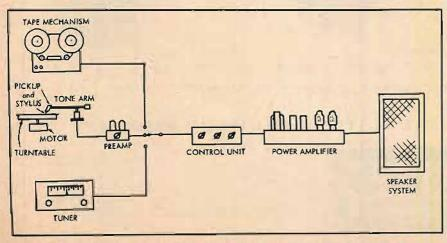


Fig. 3-4 Diagram of a complete modern sound reproducing system.



Developed in Altec Lansing's famous acoustical laboratories, the **biflex** speakers represent an entirely new concept in loudspeaker design. This new development, multiple concentric compliances, permits stepped sections of the cone to radiate different frequencies, thereby achieving a smoother and more extended frequency range than previously attainable from a single cone loudspeaker.

The performance of these new Altec **biflex** speakers is so amazing that they must be heard to be believed. See your Altec dealer soon for a demonstration of their range and fidelity.



**408A** 8", 15 watis, 60-13,000 cycles, \$24.00



**412A** 12", 20 watts, 40-13,000 cycles, \$45.00



15", 25 watts, 30-13,000 cycles, \$60.00

These frequency ranges, measured in Altec's anachoic chamber, are guaranteed by the manufacturer.

#### ALTEC FIDELITY IS HIGHEST FIDELITY



Dept. 12-A, 9356 Santa Monica Blvd., Beverly Hills, Calif. 161 Sixth Avenue, New York 13, New York

reproducers · loudspeakers · amplifiers · preamplifiers · tuners · enclosures

### The Sound Reproducing System

SOUND—Chapter 3

EDGAR M. VILLCHUR\*

A discussion of the background of the phonograph and a description of the major elements of a home music system as used today in installations of various sizes.

HE PHONOGRAPH is a classic example of an invention that cannot be credited wholly to one man. In 1877 Edison directed his assistant, John Kruesi, to construct the first complete record-reproduce system, but sound recorders were sold on a commercial basis as early as 1860, and Thomas Young's "A Course of Lectures on Natural Philosophy" described and illustrated a crude but practical sound recorder in 1807.

Young's recorder consisted of a sharp metal stylus held by spring tension against a revolving cylinder, the cylinder coated with wax and turned by a governor-controlled gravity motor. When a vibrating body such as a tuning fork was held against the stylus, a wavy line was cut into the wax. This line represented the wave form of the vibrations, and it could be studied and analyzed at leisure. The recorder was a mechanical draftsman, that could sense very small motions and record pressure changes that took place within a period of a very small fraction of a second.

By 1856 Léon Scott de Martinville had constructed the "phonautograph" (self-writer of sound) illustrated in Fig. 3—1. The sound wave-form was scratched by a hog bristle stylus on the surface of a cylinder coated with lampblack, but the big advance over Young's machine was the fact that the phonautograph could record directly from the air. The force of the acoustical vibrations was concentrated by a horn onto a diaphragm, and the stylus was attached to the diaphragm, so that the recording needle did not have to actually touch the vibrating source of sound. This device, which corresponds in function to the modern oscilloscope, was a catalogue item of the Paris firm of Koenig, and was sold as a measuring instrument to acoustical laboratories.

The phonautograph which is at the Smithsonian Institution at Washington would undoubtedly reproduce music if a proper record were placed on its revolving cylinder. The theoretical possibility of playback was understood then,

too, but the lampblack records were useless for playback, as their grooves were not rigid enough to direct the vibrations of a playback needle. About half a year before Edison got his brainstorm Charles Cros conceived a method for bringing the groove sinuosities back to life as sound. The lampblack recording was to




Fig. 3—1 The phonautograph of Léon Scott de Martinville—a commercial sound recorder of the eighteen sixties.

be photo-engraved on a metal cylinder, and running a needle through the hard groove would then cause the needle to vibrate from side to side, in the same time pattern as the hog bristle stylns that first inscribed the line.

For reasons which may be related to nineteenth century differences in tradition between the scholar and the industrial engineer, Cros didn't even construct a working model, but merely filed a complete, sealed description of his system with the Academic des Sciences. On the other hand, less than a month after Edison first conceived of a reproducing phonograph the country was reading about a working unit in newspaper headlines. There was a great stir of excitement over this amazing tonal imitator, (see Fig. 3—2), with public demonstrations, lectures before august scientific bodies, and a visit to the White House.

The excitement soon died down, as the Edison machine was an impractical toy, with neither permanent records nor usable fidelity. The recorded groove was indented into a semi-hard material, tin





Fig. 3-2 Edison with his tin-foil phonograph.





#### Mexico's First Hi-Fi Fair

LEONARD CARDUNER\*

Observations from one familiar with U. S. audio shows on the occasion of his first trip to Mexico and his visit to the first fair South of the Border.

T WAS, PERHAPS, entirely fitting and proper that our first visit to Mexico should have coincided with the first Mexican High Fidelity Fair and that the first two words of Spanish that we learned should be "Alta Fidelidad" or High Fidelity.

Surrounded as we are by photos of the display end of the first Mexican Fair, we will restrict our own observations to the "human" side of the exhibition, as we saw it.

The first thing with which we were impressed was that the Fair took place in what is considered to be the very best hotel in Mexico City! It is an amusing sidelight that after the first day of the Fair, the management of the hotel informed the sponsoring committee that the hotel would not be available to them for the following year! It appears that the hotel owners were not aware of the amount of noise which would be created (more about this later), nor were they quite prepared for the number of visitors! As the hotel is rather a small one, by United States standards and as there were only two small elevators in use, those of our readers who have attended Audio Fairs in various cities in the United States can well imagine the resulting chaos. In fact, at various times during the day the queue for the elevators extended right across the lobby, outside into the street and around the corner of the hotel.

The people who came to this Fair were extraordinarily well behaved, very quiet and spurred on by a genuine interest in high fidelity. By proportion, there were more women accompanying the men than we are accustomed to seeing at our Shows. However, there were no children and we would be inclined to say that the average age of the visitor was somewhere around 40 years.

In fact, the thing that was most impressive was the orderliness and courtesy of the visiting public. The hallways in the hotel were unusually good looking, decorated in colorful, cheerful pastels. Outside of each room were large vases of beautiful flowers, together with easels bearing a large display card of the exhibitor. We failed to see a single one of these vases or display signs disturbed or upset in any way, although many thousands of people passed


\* British Industries Corporation, 80 Shore Road, Port Washington, N. Y.

Upper left: Garrard of Mexico displays both sides of changers. Right, top to bottom: Example of fine cabinetry by Villareal, Guadalaiara; G.E. provides living-room setting in Presidential suite; Collaro displayed old phonographs, new changer; Corporacion Mercantil showed Stromberg-Carlson line; decoration is typical of all exhibits.









name components, which we list with their specifications, carefully scanned:

1. Argos bass-reflex speaker cabinet DBR-2, ported above and below the 12-inch speaker opening; a version of the distributed port.

2, 3. Electro-Voice 82D cartridge with diamond stylus for LP; separate 82S with sapphire stylus for 78's. Ceramic elements, with response flat ±2.5 db at 20-15,000 cps with new standard RIAA curve. High-level output works into 3-meg load at 0.5 volts. No inductive hum pickup; a compliance of 1.5 for clean highs; distortion less than 2 per cent.

4. Garrard RC80 automatic record changer, pusher type platform; three speeds; plays all size records. Interchangeable plug-in-heads for either crystal, ceramic or magnetic cartridges; tonearm muting switch activated between change-cycle. Comes completely wired ready to play, with two empty cartridge shells, 45 rpm spindle.

5. General Electric S-1201-A 12-inch full-range speaker, 8 ohms impedance, 25-watt output, frequency range 50-13,000 cps; magnet weight 14.5 ounces.

6. Harman-Kardon model A-200 AM-FM tuner. Seven tubes plus selenium rectifier. Counter-weighted tuner control has built-in AFC defeat. Armstrong FM circuit with Foster-Seeley discriminator. FM sensitivity 3 my for 20 db quieting, 5 for 30 db quieting. AM is superheterodyne circuit, automatic volume control and built-in ferrite loopstick antenna. Phono input and a.c. receptacle.

7. Pilot 10-watt amplifier model AA-903, Williamson type, with preamp. Seven tubes including rectifier and pushpull output tubes. Controls for on-off volume, bass and treble, and equalizer selector for LP, NAB, AES and foreign recordings. Frequency response ±1 db from 15 to 40,000 cps. Distortion less than 1 per cent at 10 watts, hum level 70 db below 1 volt. Three inputs for radio and auxiliary equipment, and one with adjustable impedance for matching various magnetic cartridges.

The point is that these are by no means "junior" components, in any sense of the word. They have been selected with an eye on cost, it is true, but they are of known make and proven design and so you are going the hi-fi way, all the way. Which means that, while adding up to a total of around \$275, the resulting system compares with anything that the ready-built boys have to offer and we fancy its components are rather superior in flexibility, variety, adaptability-they, or their successors (if any) and because they have been housed with these objectives in mind. Change any of the components? That is a possibility, but not before and unless they get infinitely better, class for class: and that is how the junior hi-fi powerhouse has been rigged. But not for damaging disembowelment-not

when changing a unit for a better means just removing a disposable, thin ply panel board, mounting the new apparatus and putting it back, with new holes drilled in a new board, is all.

#### Growing into Hi-Fi

We hold that any escape from the adenoidal sounds generated by the unregenerate pre-war phono pickup, or from the buzz-box tuners of the same era, is a good escape. Making fully good our youngster's escape to hi-fi called up our sense of dedication to a task needing to be as well done as we knew how, down to the last swipe of the waxing cloth across the as yet unformed face of the as yet unformulated design of a cabinet or cabinetry in which or to which the components could be congregated or secured.

The family bookshelf, a many-used thing, figured in our final decision as to a mode of housing. It formerly held books and the encyclopedia; now it is children's toys, blocks, balloons, rag dolls, roller skates, etc. Etc. They have also contained a portable phonograph, a toy accordion, a musical jack-in-the-box. The toy accordion has long since been enthusiastically torn apart, and a displaced person is now the box's jumping jack. Displaced also from its ever so well-intrenched importance, the old-line portable phono, now good only up to the point of pleasing the three-year old's playing those ages-old nursery rhymes, at the quickly spun-out 78-rpm rate. Not that the 78's have played their interest right out the window, kids being notedly conservative in their likes, but that record players are today obviously better sounding, even to ears so young. So the portable phono is now the sometime play-thing of the three-year old, because the handling of it is her proud new ability. When, as a result of her conditioning to things of higher fidelity the nineyear old put in her wish for an hi-fi outfit of her own, the convenient and patently versatile shelvings (16 inches deep) suggested the germ of a rather simple solution to the placement of the system.

#### To Encase or Bookcase the Hi-Fi?

Or so it seemed, at first glance. Aside from first having to get the components then fitting a container around them (which is the sensible thing to do) the shaping up of the enclosure needed more than a glancing think. Shaping up, in the sense that the tuner, amplfier, and record player if concealed too well or affixed too permanently to panels or onto slideouts might be serviceable for use but not service-able for maintenance. And there was the question of open display on the shelves, today's factory-fitted tuner and amplifier cabinettes being quite attractive in themselves. Perhaps a desirably inexpensive solution, ruled out because the clutter of wires and

trailing cord sets might expose the youngsters to danger of shock, not to mention having to push-pull the record player-all of it involving too much direct handling of the components. Evidently, the units had, in turn, to be protected against mishandling by the kids, yet placed for easy servicing and parts replacement, and arranged for easy operation, too. Also, since the shelves provided housing-in-depth for the hi-fi equipment, a front close-off would be adequate. And for the reasons mentioned above, a close-off designed to hold each component securely, at rest and in operation, and give access to the works.

As worked out, the solution took shape as a frame, 60 inches long by 19 inches high, with three doors, modelled in essence after the abovementoned triptych altarpiece. The frame is built with solid walnut top and bottom rails 13/4 inches thick by 21/2 inches wide, solid walnut upright inside stiles of the same dimensions; and narrower stiles at each end, 1 inch wide by 13/4 inches thick. The two middle uprights are double-dowelled to the top and bottom crosspieces and coldglued as shown in Fig. 3. The thinner end stiles are mitred and held in place with three screws set flush into reamed-out holes at each end (Fig. 4). These are covered with walnut veneer to conceal the screw heads (Fig. 5) which also gives a glimpse of the frame-with-door arrangement. Note the mounting of the shelves holding the tuner and the amplifier, their fore-edges cut on a bias along the are of the radius through which the shelf must travel to swing clear.

The amplifier used in this system is integral with preamp, the chassis therefore being just too deep to clear the door opening, though it too is mounted on a bias-cut shelf. As both doors were designed symmetrically, in proportion to the width of the center door, and all of it kept to an over-all size to fit the bookshelf area, the full swing-out of the amplifier unit was accomplished by mounting its control panel to slide in a slot molding at the top, while slits eut into the shelf accommodate the slender (1/8inch) round bolts with hex nuts used to secure the chassis to the shelf, with just enough play to allow the amplifier chassis to be slid far enough over by hand (about an inch) to swing clear when it needs to be inspected. In fact it is quite accessible through the opened record player door (Fig. 6).

Incidentally, both the tuner and the amplifier control panels are of \(^1/4\)-inch walnut veneer plywood, cut to fit these components (Fig. 7) and mounted with four wood screws to the back of the doors, which makes them easily removable if need be without expensive cutting over of the furniture-finished doors. A

(Continued on page 59)



Fig. 10. The summing up: The bookshelf houses the components in depth; the walnut-veneer frame with doors does the load-bearing. Note flush setting of control knobs; also friction drop-lid hinge holding record player firm for loading and starting. Also that amplifier controls at the right are convenient to the player. Framework is secured to bookshelf with screws through the top rail. Material for frame is solid walnut, inside and out; doors, walnut-veneer.

longer cares for her simple portable phonograph, nor her strictly, stridently amplitude-modulation radio, night table size. The origins of this displeasure, and the resulting wish for a hi-fi outfit of her own can be laid to her piano lessons as well as to the floods of disc, tape and FM music pouring out of a three-way speaker system morning, and we guess noon, and certainly night, to which this nine-year old has been exposed. Drenched is the word for it, really, in the closeness of a very tight city apartment. So there it was, the beginning, as yet unnoted particularly, of the junior hi-fi powerhouse deal. For the time had come to consider what price hi-fi peace at home, and very mind the cost. Like a time for orthodontia, Brownies, booster shots, anti-polio vaccine, and so on-all valiantly faced and put behind (in spirit and gelt-anschaung)—so comes a time of pre-adolescent sophistication with which family elders must variously negotiate at the summit to sue for peaceful co-existence. (Thus spake Spock!)

#### Shopping the Field

The decision to do something about pleasing the young psyche with hi-fi satisfactions though affirmative, was made with the reservation of getting upstairs quality at a downstairs price. So, with the median system behind us, we went back ashore to do some snooping and shopping among the ship-chandlerish delights of the hi-fi agorae. Such profusion! Such variety! Such claims! Such beguilement! Were you to whisper "esoteric" fast, we'd be inclined to say a "yup" right back to you. Insidish, specialish, like ordering your first suit in Savile Row (this, we can only imagine), that's how your hi-fi shopper usually sets the jib of his mood. But hold it, son. That kind of starry-eyedness can but lead to starey-eyed letdown when totting up the final cost. Especially when a second hi-fi system is to be shopped. And so we thought to explore first the ease-goods or all-in-one cabinet hi-fi offerings, looking for the bargain buy.

In short, here is what we happened to find as we went gaily forth to inspect packaged hi-fi offerings at department store and record shop, chain store and service-installation spots. We sampled table model and semi-portable phonos at just under a hundred dollars, and automatic phono plus AM-FM tuner, amplifier and multiple speakers all in one cabinet, at a tempting less than three hundred dollars or just over that. Neither did we overlook some imposing case-goods items offering AM-FM, short-wave and phono combos plus speakers at around five hundred dollars;

one without short-wave at just under three hundred dollars; another, with short-wave only at under three hundred dollars; and a phono (only) console at just under two hundred dollars. Not to mention a console housing an accessory-studded phono only with separate speaker cabinet for close to one thousand dollars. And for the same price, about, another maker's offering of a combination radio-phono with three-way plus cross-over speaker system.

It was not exactly comparison shopping. We didn't mean it to be, but it came to the same thing in the end. There had been the notion that something good and hi-fi could be found in tuner- and record-player equipped consoles at about two hundred or two fifty. Find it we did, as reported just above. But it was our impression, and a difficult one to shake, that the component audio parts of a few of the offerings in the affordable price group were in some way stowed, or stacked or strangulated to fit into rather tight console situations. But it is quite possible that, given the extra floor space, one or another of the console offerings, especially in the around three hundred dollar bracket, could have been made do as a second hi-fi system. (Their components and specifications seemed to be on the excellent side). What with one thing and another, more likely rightly than wrongly, we finally came back full circle to a shopping procedure that, as far as we can tell, has been and continues to be peculiar to the hi-fi industry, wherein the shopper is known to prefer picking the ingredients himself. For his version of a bouillabaisse of hi-fi components, he would rather point a finger at the "makings" rich with promise than wrap his fist around an all-in-one deal, good as that may be in its way. He knows that he can weld the individual makings together to suit his plain or fanciest fancy, and within a given framework of eost, naturally.

Shopping the second system thus became a matter of selecting ingredients of good repute available currently, but not without first a quick look at the right hand figures of the menu. Then correlating the cost with the most compatible quality factors, turning up finally with a roster of quite wholesome and we believe as durable components as can be found anywhere in today's catalog of hi-fi merchandise for the devotee of at home with audio, old or young.

#### Hi-Fi Repertory

In alphabetical order the second hi-fi system installation includes the following seven items of well-known brand


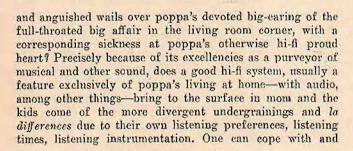
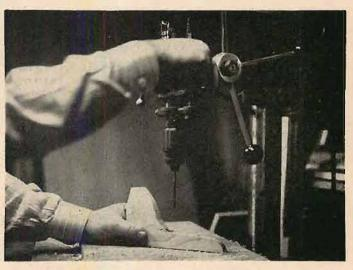


Fig. 7. Power jig-saw is used for precision cut-out on clamped down panel for component controls. For you, a stickleback saw will serve the same purpose. (See page 29, at home with Audio, April 1954, for list of woodworking and other tools).

Fig. 9. Precision tools were used for the smallest detail. For you, the hand drill shown in Figure 4 can be used to prepare the brackets (as here) for screwing to the backs of the doors. The holes are pre-drilled and then reamed out so the screwheads will set flush, and the job a neat one.






become almost deaf to howls of turn it down! it's noisy! too loud! turn it off! must you, now? and so on. Just step on that 100-watt amplifier and blast it, man, blast it! And ... dare you?

As a matter of fact, most of us hi-fi poppas tend to be placative, if anything, suing for peaceful co-existence on any terms, even at the price of a second hi-fi system. The elements of such a situation can be innocent enough. The old man's hi-fi has so charmed a daughter, an impressionable junior below-teen-ager, with its superior sound, that she no

Fig. 8. Door-hidden and door-held and protected, the tuner is secured to a removable thin plywood panel; the chassis is held firmly to the shelf with screws. Shelf, and supporting bracket have been cut on a bias to clear past door frame when opened up for inspection or servicing. Note spring-loaded catch in lower rail, to hold door firmly closed. Functional ventilating holes are arranged in symmetrical, well-balanced pattern. Interior of shelf, back of door opening, is clear of obstructions, for thorough airing of equipment.






Fig. 3. "Mockup" of framing shows components in their assigned spots; also dowels in center posts, mitre-cut side posts, to assure all-around rigid, twist-free hi-fi load-bearing frame.

Fig. 4. The frame in process of being c-clamped to set the dowelled and mitred jointings. Note three-screw head pattern at mitred corners, pre-bored and reamed out for flush set-in of brass wood screws.


THE POSSIBILITY has always intrigued us that there may be other cabinetry solutions than adaptations of egg-crate or kitchen stove, steamer trunk or flour-bin, drumtable or ottoman, as feasible manifestations of the will-to-live at home with Audio. Something a little quieter seeming, say, than furniture with doors ajar, drawers agape and cascading, as it were, all over the place. Cabinetry acting by itself as a modest conversation-piece when closed, becomes an eloquent mouthpiece when opened up for business with decibel and watt, cycle and microvolt. Something other, in short, than a pastry-dish array of components more for display (conspicuous consumption idea) than for "feasting."

The subject of this month's essay happens to be the "frame for hi-fi" type cabinetry, suggested particularly where spare floor-space is scarce and where sizable bookshelves are the permanent wallflowers. But perhaps you may not be inspired, as we were, to solve a hi-fi housing problem (a subject contained in the agenda of this department) by going in for building a sort of triptych enclosure for your system. What happened is this: one day our threeyear old asked her standing "look-in-the-book" question, "What they doing?" while paging through a book of art reproductions" (it happens). And looking her way we saw a triptych altarpiece painted by Hans Memling (Fig. 1). There, quickly, was the framing answer to a question framed in our mind in an effort to solve a family problem with, until that moment, no palatable answer. But here was answer enough, it would seem. For our lengthwise dimensions we followed the proportions of this triptych, applying the narrow end stiles, the heavier top and bottom rails and

Fig. 5. Preview of components placement and checkup of radii cut in equipment shelves and brackets to clear frame when swinging component-bearing doors out for servicing. (Design of Junior Powerhouse Cabinet copyright 1955, Lewis C. Stone.)



AUDIO • DECEMBER, 1955




middle supports of its framework to form our junior-hi-fi powerhouse. A year-end undertaking, reaching well into the Yuletide season, the junior powerhouse and its vari-functioned family of senior hi-fi components (what else?) has been declared for official unveiling come Christmas day.

Having recently sent the median-cost hi-quality hi-fi system down the ways (see AT HOME WITH AUDIO, October 1955), a system, as you may remember, that was housed in a hi-fi "powerhouse" cabinet of our design, it was to be expected that a follow-up discussion of a lower-cost but nonetheless hi-quality system might also report its containment in a powerhouse-junior cabinet, or its equivalent. A junior version, yes, but not necessarily a cut down copy of its median forerunner. In truth and in fact, it was no copy at all, yet functionally deserving of its powerhouse identity, as seen in Fig. 2. And we say this in a spirit far and away this side of idolatry. For that matter it is highly probable that there would have been no "junior" sequel at all, with its hunt for wantable and affordable components, presumably pared-down cabinetry, and all. At least not so soon after senior's "birth."

#### **Family Entrance**

The blame, or credit, must be laid to family living, with or without hi-fi: striated, laminated, basically a form of existence criss-crossed with innumerable grainages of temperament, mood, and inclination—these, rarely synchronized—like a many-layered plywood, held the more firmly together (oddly enough) by virtue of these contrary grainings. Vive-la-difference! of course; what's more fundamental as a cohering force in the long run? And what, on the contrary, so invidious, in any day's run, as the distaff protests

Fig. 6. Record player and amplifier-preamp are paired off for conveniently joint operation. With player door opened, amplifier inputs and level controls are easily right-handy. Note accessory 3-way plug attached to inner face of upright, powered from outlet in amplifier, and providing convenient, uncluttered hook-ins for tuner and record player power cords.



<sup>\*</sup> Art Treasures from Vienna. Copyright 1949, Europa Verlag A. G., Zurich.



Fig. 1. Triptych altarpiece after Hans Memling. Symbol of the holiday season, it is also the pattern for design and proportioning of junior powerhouse for second hi-fi system.



#### Hi-Fi Give-Away

Stuffer for a child's Christmas stocking is family's second new hi-fidelity system

Fig. 2. Bookshelves, long a wallflower feature of the children's room, are glamorized with three-door panel for new hi-fi system of their own. Tuner mounted in left door; amplifier in right door, to be handy to operate control when middle door bearing record player is opened for use. Speaker cabinet (left) is bass re-flex, holding a 12-inch full-range speaker.



ment of the groove (recording level). The wavelength  $\gamma$  traced at any given point of the record is equal to the linear velocity V of the groove at that point, divided by the frequency f of the signal delivered to the recording stylus. Thus (1) can be written:

$$r = \frac{V^2}{4\pi^2 F^2 D}$$
 (2)

For minimum tracing distortion it is necessary that  $r \ge reft$ , where reft is the effective radius of the reproducing stylus tip and equals tip radius time  $\cos^{\alpha}/_{2}$ , where  $\alpha$  is the total groove angle. For  $\alpha$ 

= 90°, 
$$r_{eff} = \frac{tip \ radius}{\sqrt{2}}$$
. Thus the follow-

ing relationship exists in place of (2)

$$reff = \frac{V^2}{4\pi^2 F^2 D}$$
 (3)

The new seven-inch records are designed for use of a quarter-mil reproducing stylus tip radius. For commercial phonographs with somewhat limited frequency response, a 0.3-mil tip radius is adequate.

The ratio of groove displacement for the conventional LP and the new records (XLP) will be determined by app'ying formula (3) to both types of records.

LP 
$$r_{leff} = \frac{V_I^2}{4\pi^2 F^2 D_I}$$
 (4)

XLP 
$$r_{eff} = \frac{V_2^2}{4\pi^2 F^2 D_2}$$
 (5)

from (4) and (5) follows that:

$$\frac{D_2}{D_1} = \left(\frac{V_2}{V_1}\right) \frac{r_{1eff}}{r_{2eff}} \tag{6}$$

The inside grooves of the new records after forty-five minutes playing time follow a diameter of 3.93 inches and  $V_z$  will be 3.42 ips. For standard LP records 8.75 ips is the value for  $V_I$  corresponding to an inside diameter of 5 ins;

 $r_{leff} = .001/\sqrt{2} = .00071''$  and  $r_{seff} = .00025/\sqrt{2} = .000178''$ .

Thus

$$D_2/D_1 = 0.61$$
.

Therefore, for equal amounts of tracing distortion the maximum groove displacement (recording level) for the new records should not exceed 61 per cent of the standard LP records.

Actually a recording level of approximately 6 db below LP records is employed, corresponding to a 2.5 cm/sec lateral groove standard at 1000 cps. Tests have shown that though the signal output from the new records is roughly one-half that of the LP records, the signal to noise ratio remains substantially the same. This is apparently due to the lower stylus force (2 grams) and the smaller contact area (.25 mil tip radius) as well as to the lower linear speed.

The use of low stylus force also results in reduced stylus wear even though the stylus pressure has theoretically in-

creased. Life tests carried out with sapphire stylii on the new records showed less wear after the same number of hours' playing time than the 1-milradius styli with 6-8 grams pressure, playing standard LP records. These paradoxical results could be explained by the "size effect" described in a paper of Prof. F. V. Hunt.<sup>2</sup>

It may be interesting to determine what performance the new records are capable of at the maximum outside diameter of 6.625 ins. in terms of the equivalent diameter of a standard LP: from equation (6),

$$\left(\frac{V_2}{V_1}\right)^2 = 0.61 \frac{r_{1eff}}{r_{1eff}} = 0.152 \tag{7}$$

Substituting for  $V_2$ ,  $\frac{\pi d_2}{60}$ ; and for

$$V_{1}, \frac{\pi d_{1}}{60} \frac{33.3}{60}$$

where  $d_2$  is the diameter of the outside groove of the new records and  $d_1$  the diameter of the standard LP groove with the same performance quality in terms of tracing distortion.

Now (7) can be expressed as

$$d_1 = 1.28 \ d_2$$
 (8)

and for  $d_2 = 6.625$  in.,  $d_1$  will be 8.5 in. Thus the tracing distortion in the new seven-inch records during forty-five minutes of continuous playing between the diameters of 6.625 and 3.93 ins. will vary as the tracing distortion on standard LP records between the diameters of 8.5 and 5 ins.

When recording speech, each side of the new records is capable of carrying one full hour. The inside grooves for one hour duration correspond to a diameter of approximately three inches. At that diameter, the linear groove velocity is decreased over the inside groove velocity for music and from (3) the frequency for which the minimum radius of curvature equals the effective stylus tip radius can be expressed as follows:

$$F = \frac{V}{2\pi} \sqrt{\frac{1}{D r_{eff}}} \tag{9}$$

Now substituting for the linear velocity

$$V, \frac{(rpm) \pi d}{60}$$
 inches/sec where d is the

groove diameter and r.p.m. is 16.66, the resultant frequency will be:

$$F = 0.14 \ d \sqrt{\frac{1}{D \ r_{eff}}}$$
 (10)

For equal maximum groove deviation D and effective stylus tip radius, the relationship of frequencies for 4- and 3-in. diameters will be

$$F_{(3'')} = 0.75 F_{(4'')}$$
 (11)

Thus for speech records of one hour duration per side, the recording char-

<sup>2</sup> F. V. Hunt "On Stylus Wear and Surface Noise in Phonograph Playback Stylus", JAES, Vol. 3, No. 1, Jan. '55

acteristic should be so modified that the amplitude excursions at frequencies above 2 or 3 kilocycles be limited to 3/4 of the values used for music recording at the larger inside groove diameter. In practice it was found that because of the natural lack of high frequencies in speech, the above conditions are fulfilled automatically and thus the standard recording characteristic can be employed.

The new 7-in. extra long playing records designed for automobile use cannot be played on existing home instruments. There are several types of home phonographs on the market which contain the 16-2/3 speed but the relatively heavy pickup arm and the 1-mil stylus radius are not suited for playing the extra fine grooves.

In the car these records meet all the necessary criteria mentioned earlier in this article. During a two-hours program only one interruption is required, namely to flip over the record, and thus there will be no need for a record changer. The required storage space for the maximum playing time is at a very minimum. about 13 per cent that of the 45-rpm system or of a tape system. The manufacturing costs are reduced in about the same proportion. Figure 4 shows a commercial pressing of one of the new records, with Tehaikovsky's Sixth Symphony on one side (42 minutes) and a series of Russian Dances on the other.

#### The Player

Because of the small size of the record, it was feasible to design a compact player which, with the cooperation of the Chrysler Corporation, was fitted into their 1956 series of cars. In its current form the player is mounted on a base which can slide in and out of a metal container mounted underneath the dash, as shown in Fig. 1. When opening the door, the player can be pulled out a sufficient amount to drop a record onto the turntable as in Fig. 2.

The pickup and arm device represent a radical departure from existing practices. The distance between the stylus and the vertical arm axis is only 3½ ins. Between the vertical axis and the arm bearing there is a fluid of proper viscosity furnishing adequate friction to permit the arm to follow rapid torsional movements of the car, at the same time providing a virtually frictionless hearing for following the extremely fine groove pitch. Also this method helps to damp out area resonance.

Inside the arm is a cartridge assembly which pivots around a horizontal axis and is carefully balanced so that acceleration forces in a vertical plane are neutralized and will not displace the stylus from the groove. A small spring applies approximately 2½ grams force on the cartridge in the direction of the record, thereby assuring adequate track-

(Continued on page 63)



Fig. 3. The Highway Hi-Fi record player removed from its underdash mounting. Note reversed pickup arm.

tages to consider. For instance, a particular section on a recorded tape would be quite difficult to spot unless some fairly elaborate and costly system were employed. Also the electrical output of the tape is low and requires considerable equalization which would necessitate the use of a preamplifier as part of the tape machine. Last but not least, the public has been accustomed to the use of records to such an extent that, unless some extremely foolproof and simple method were found to play tape, considerable inertia would be encountered from the very outset against its large-scale use.

The next medium which was investigated dealt with phonograph records. The 78-rpm type record is wasteful of speed, space, and time, and so the 45rpm record was considered next. Its small size (7-in. diameter) and availability at least in the popular music field made it seem attractive at first glance. However, further investigations revealed that from the point of view of the automobile driver the mere fact that this record can be played on his machine (if he has one) at home does not offset some serious disadvantages. The maximum playing time on the current 45-rpm records is 8 minutes on each side (extended play) or 16 minutes per record.

Thus to provide two hours' entertainment, almost eight of these records would be required (7.5 exactly). This then calls for a record changer which has to be loaded with seven or eight records in their proper sequence, and for each hour the listener will get seven or eight interruptions. Clearly this is not desirable in a new system designed for many years to come. The manufacturing costs of putting two hours of program on seven or eight records would be of considerable

extra expense to the ultimate customer and the storage of such stacks of records in the car represents a problem in itself. The space occupied by a record changer, even of the 45-rpm type, and its accompanying cost are also undesirable.

The next consideration was given to standard long-playing records which, as is known, turn at 331/3 r.p.m. The maximum playing time per side of a 12-in. LP record is approximately 30 minutes, and does not fully satisfy the playing time requirements for the automobile. Due to the large diameter of the record, it would be difficult to design a shock-proof player mechanism without undue size and cost and the storage problem also could be a difficult one. It then appeared that the possibilities among the existing systems were exhausted and thus something entirely new and more suitable for the car had to be found. It would seem best to omit the trials and tribulations of the period of research that followed. The final outcome was a new record and record player, mated to each other, and described in the following.

#### The New Record

The record is seven inches in diameter, as shown in Fig. 4, turns at 16-2/3 r.p.m., and can carry up to forty-five minutes of music, or one hour of speech, on each side. The number of grooves per inch is approximately 550 (or twice as many as the conventional LP). The forty-five minutes of playing time per side does not take variable pitch recording into account. Its use would provide further leeway in the recording of long musical works. Economically this new record represents by far the least expensive method of reproducing music. With a maximum of one-and-a-half hours of

music, or two hours of speech, this seveninch record brings the physical manufacturing costs of music or speech reproduction to an absolute minimum. The
basic design of the records is such that
after complete mastery of the cutting
and production techniques, they should
give performance substantially equivalent to current LP records. In the following some theoretical considerations will
be given which will serve to substantiate
this statement.

There are many criteria which will influence the performance of a record, but among the important technical considerations one should consider these three, which determine its basic capabilities:

- 1. Frequency response
- 2. Signal to noise ratio
- 3. Tracing distortion

A close interrelation exists between these three items, and the last one is particularly dependent on the dimension of the reproducing stylus.

Linear groove velocity and groove deviation (recording level) for a given reproducing stylus radius are the chief factors determining record performance.1 The inside grooves of standard LP records for maximum playing time lie along a diameter of approximately five inches and represent a linear velocity of 8.64 ips. Tracing distortion, one of the determinants of record performance, is primarily a function of the minimum radius of curvature of the traced waves as recorded on the disc, and of the effective reproducing stylus radius. Distortion increases very rapidly when the effective stylus radius exceeds the minimum radius of curvature of the traced wave.

The minimum radius of curvature of the traced wave on the record can be expressed as:

$$r = \frac{\lambda^2}{4\pi^2 D} \tag{1}$$

where  $\lambda$  is the wavelength of the recorded signal and D the peak-to-peak displace-

<sup>1</sup>The Columbia Long-Playing Microgroove Recording System. P. C. Goldmark, R. Snepvangers, W. S. Bachman, *Proc. I.R.E.*, August 1949, pp. 923-927



Fig. 4. The new 45-minute XLP record requires a minimum of storage space.

## Highway Hi-Fi

PETER C. GOLDMARK\*

Bringing for the first time the facility of "Music you want when you want it" to the motorist—particularly the one who may want his own preference of music over that of some disc jockey's.



Fig. 2. The simplest of operations is required to change records.

As the automobile became one of the most prized and necessary possessions of almost every American family, the question was frequently asked why, with the amount of time spent driving, recorded music and speech is not available in the car?

The question is quite proper because driving nowadays in modern cars is so effortless that the driver's attention to road hazards is almost the only exertion required. It is a proven fact that listening to the radio while driving does not interfere with one's ability to drive safely—as a matter of fact it contributes towards the driver's alertness by preventing drowsiness. It would thus seem

• Chief Engineer, CBS Laboratories, Inc., 485 Madison Ave., New York 22, N. Y. quite natural to provide the driver with a system of recorded sound, giving him a choice of programs most suited to the environment of his interests. Thus the CBS Laboratories and the Chrysler Corporation established a joint program in the area of recorded sound for the automobile with the purpose in mind of introducing this new medium to the motoring public if the result of the studies and subsequent technical development should warrant it.

The successful conclusion of this program has recently been announced to the public by the Chrysler Corporation. Under the name of "Highway Hi-Fi," Chrysler is making available in all their 1956 models (Imperial, Chrysler, De Soto, Dodge, Plymouth) a special automobile phonograph which is mounted

under the dash and uses a 7-in. extralong-playing record. The unit is shown installed in Figs. 1 and 2.

Prior to tackling this specific development by the CBS Laboratories, other methods were first examined. Everything else being equal, choosing a system already used in the home was considered to be a desirable goal. First, recorded magnetic tape was investigated since it appeared to be the most logical system for the car. The tape, for instance, could meet such basic requirements as very long play, up to two hours per reel if using double track and a speed of 3.75 ips. Long, uninterrupted play is an important factor in the car because driving offers the opportunity to listen to entire musical works, books, stories for the young and grown ups, travelogues, etc., and even the person who makes relatively short trips to and from his work (or shopping) can listen to recorded books or musicals, stopping the instrument when leaving the car and resuming listening when entering it again.

Another advantage of the tape system is that it can be made without undue complications to resist shocks, jars, and vibrations occurring in the automobile. Unfortunately the tape system has many disadvantages. The cost of the magnetic tape itself, compared with the cost of record material, is higher. The customary method of threading the tape would not be practical in the automobile, and so a self-threading cartridge with automatic take-up mechanism would be required for each individual reel of tape. The cost and the required storage space of these recorded works could then be quite excessive. There are still other disadvan-




Fig. 1. Resembling a small auxiliary heater in appearance, the new XLP record player installs under the conventional auto radio.

TRUE HORNS... based on corner horn principles of the Klipschorn, high fidelity's standard of performance...

### TRADEMARK corner-folded

Quite simply, the Cabinart-Rebel speaker horns offer reproduction cleaner and truer to the original than conventional reflexed or resonated boxes. The Rebel 3, largest of the series, extends low-end response down nearly to 30 cycles. The smaller Rebels offer comparable performance with no compromise in overall quality. Using the same principles of mirror images produced by room walls at a corner, as does the Klipschorn, Rebels offer the maximum possible performance per cubic foot, per dollars worth of horn and per driving element.





The KR-3

factory-assembled and finished in fine woods

\$126.00

The KR-3U assembled, ready-to-finish

\$84.00

The K-3

kilform of the KR-3 \$54.00

The REBEL 4 HORN
factory-assembled and
finished in fine woods
KR-4/12
for 12" wooters

\$69.00

KR-4,15

\$87.00

the K-12 killiarm of the KR-4/12 for 12" wasfers

\$36.00

the K-15 kittorm of the KR-4/15 for 15" woofers

\$42.00



#### and Ortho-speaker systems

ORTHO describes a new series of multiple-unit speaker systems designed specifically for the Rebel horns. Each is a 3-way 3-speaker unit. Each includes a remarkable mid-range horn and crossover network of Klipsch design and manufacture Write for additional information on these unusual Cabinart-Rebel speaker systems.



Assemble your own Rebel horn or Rebel-Ortho speaker system. If doing it yourself is half the fun, you'll only need a screwdriver to assemble any of three Rebel horn kits. If you already own a Rebel, add the Rebel-Ortho speaker system kit designed for your Rebel!

The REBEL 5 HORN



KR-5 factory-assembled and finished in fine woods

\$48.00

acsembled, ready-to-finish \$33-00

KR-S P \$48.00

Slightly higher west and south

Cabinart is the exclusive, licensed manufacturer of Klipsch-designed Rebel horns

and Rebel Ortho speaker systems.



WRITE FOR COMPLETE CATALOG

a division of G & H Wood Products Co., Inc.

99 North 11th St., Brooklyn 11, N. Y.

lumped together on one chassis with many interconnections within the group. The Schober approach has been to keep them separate, so that each section is more easily understood (though theoretical understanding is not necessary), easily assembled, and easily serviced. This also makes possible purchase of the components in small "lots" so that little money need be spent at any one time.

2. Extensive use of etched-circuit panels. There are actually 130 "printed" circuits in the organ. Wherever used, they keep "wiring" uniform, minimize errors, mount all components in the open easily accessible for service and test, and vastly reduce assembly time.

3. Detailed and thorough instructions. The instruction sheets for assembly, adjustment, and service of the various sections are easily among the features of highest importance. With every step detailed in full-even to such points as which way to wind a wire around a particular tube-socket lug-the constructor has a hard time going wrong and is sure to finish with a duplicate of the original design which will work as intended. Instruction sheets-many pages -accompany each section kit and give theoretical explanations as well for those who are interested, together with many illustrations. In conjunction with the physical design, the instructions make it possible for entirely nontechnical people to do a perfectly satisfactory job of building an organ.

In the basic electrical design, there are several choices and the one chosen depends on which is felt to be most suitable both musically and for home construction. The Schober (like the Baldwin) is a "formant" organ which is an electrical analog of both ordinary

orchestral instruments and the so-called "straight" pipe organ, the type which is musically the most resourceful. Unlike instruments of the Hammond and Estey type, the player does not have to learn entirely new registration or playing techniques; the stops are controlled by standard tablets, each engraved with the stop name. These, as well as other console features, can be seen in the photo of Fig. 1, which shows the completed organ.

The formant principle is based on the functioning of ordinary acoustic instruments. There is first a basic source of tone. In a reed instrument this is the variation in air pressure created by the player's breath and the opening and closing of the reed; in horns it is the "Bronx cheer" the player makes with his lips; in stringed instruments it is the small quick string movements caused by the coarseness of the bow. The frequency of primary tone is controlled partially by the resonance of some parts of the instrument—the horn length and crosssection, the string length and tension, or the air-column length. In all instruments, however, the basic tone is complex -composed of harmonics in addition to fundamental. In horns and reeds, as a matter of fact, the basic waveform is approximately sawtooth because of the nature of the lip or reed movements; in strings the basic waveform is a rather sharp spike because of the small, quick string movements caused by the minute coarsenesses of the moving bow.

It is after generation of the basic waveform that the formant character of each instrument imparts to its sound the quality that makes it recognizable. This formant is in effect a frequency-response curve caused by the fact that the

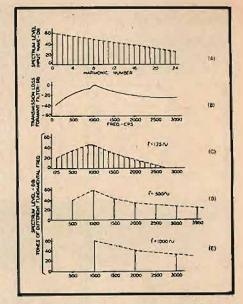


Fig. 2. How the formant affects the spectrum of an instrument.

instrument is actually a mechanicalacoustic filter. For instance, the length and cross-section shape of the horn are such that certain frequency ranges are emphasized and others attenuated, regardless of the frequencies originating at the mouthpiece; the shape and size of the bell further determine these factors. In a violin the nature, shape, size, and finish of the wood body as well as the same characteristics of the string cause certain frequencies to be radiated better than others. For each instrument, we can draw a curve of the audio spectrum, showing relative output amplitude of each frequency for a constant reed, lip, or bow energy input. These curves will differ for each instrument, and they are entirely responsible for the differences in sound among instruments.

Figure 2 shows an example, a curve of the spectrum of a hypothetical instrument. This instrument is so constructed that it tends to emphasize any tones occurring at and around 1,000 cps. Let us put into this instrument at the mouthpiece a sawtooth wave. Such a wave has a large progression of harmonics, each of which is inversely proportional in power content to its ordinal number; that is, the 3rd harmonic has 1/3 the power of the fundamental mental, the 7th has 1/7 the fundamental power, and so on. The harmonic content of this wave is shown in (A). In (B) you see the curve showing the shape of our instrument's frequency spectrum.

In (C) we have put in a sawtooth at 125 eps. Since the frequency of maximum emphasis in this instrument is 1,000 eps, our tone comes out with a strong eighth harmonic. In (D) we change the input frequency to 500 eps, and the result is a strong second harmonic. And at (E) with an input frequency of 1,000 eps, the most prominent

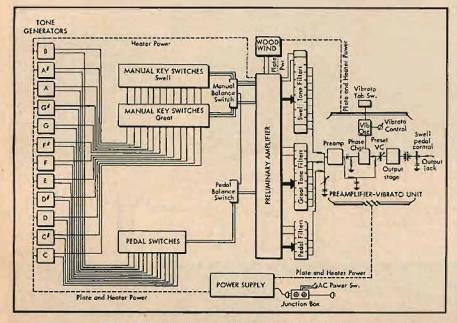


Fig. 3. Block diagram of the complete organ.



THAT'S simple. The one that gives you the least distortion at high frequencies. Or put it this way: an amplifier with Unity Coupling. Because with Unity Coupling, transformer-caused impulse distortion just can't happen.

And which amplifiers have Unity Coupling? That's simple, too. National's Horizon 10 and Horizon 20.

You know what makes a conventional amplifier sound "raw"—especially at higher frequencies—even though its harmonic distortion may be rated low? It's because the output transformer has to function as a coupling device between output tubes.

But with a National Horizon, no rawness—ever. Unity Coupling takes over. Output transformer merely provides an impedance match between tubes and load.

So, impedance ratio of output transformer is lowered, leakage inductance cut way down.

Power bandwidth naturally increases. More distortion-free power becomes available at higher frequencies. Which, of course, is exactly what you're after.

That's the logic of it... but even more convincing is the listening. National's Horizon amplifiers can be found only at authorized National Company full-line distributors.

| 2.51                            | HORIZON 20  | HORIZON 10                                      |
|---------------------------------|---|---|
| Harmonic<br>Distortion          | Less than .3% at rated output of 20 watts                   | Less than .5% at<br>rated output of<br>10 watts |
| Intermodula-<br>tion Distortion | Not more than 1% at 20 waits                                | Not more than<br>2% at 10 watts                 |
| Frequency<br>Response           | 20 cps-20 kc ± .1 db;<br>10 cps-100 kc ± 1 db               | 20 cps — 20 kc<br>± 1 db                        |
| Power<br>Response               | 20 cps—20 kc ± .15<br>db; 10 cps—60 kc ±<br>1 db at 20 wath | 20 cps — 20 kc<br>± 2 db                        |
| Sensitivity                     | 1.6 volts for 20 walts<br>output                            | .5 volts for 10<br>watts output                 |



Horizon 10, 10 watt amplifier-preamp



Horizon 20, 20 watt amplifier

tuned to tomorrow

Authorized full line National Company distributors are identified by this sign

National

Manufacturers of high-fidelity record changers, AM/FM tuners

Write to Dept. A-123
for full specifications
NATIONAL COMPANY, INC.
61 SHERMAN ST., MALDEN, MASS.

harmonic is the fundamental itself. In each case, the output tone will have the characteristic sound of that instrument, even though the actual harmonic distribution was different. What remains constant is the *spectrum shape*, which imparts the formants and identifies the instruments.

This system is contrary to the harmonic synthesis system used by Hammond and others, in which every note, regardless of fundamental frequency, has the same harmonic content for a given drawbar setting. The Hammond system does not yield many realistic organ tones, though of course many people like the new tone types which it does produce. The Schober Organ, however, functions solely on the formant system and can imitate to a startling degree almost any type of tone desired.

The way in which this is done electrically is extremely simple—by using an electrical analog or parallel to the acoustic factors in normal instruments. Figure 3 is a block diagram of the Schober which indicates how things are done. At the left are shown the 12 Tone Generators. Each of these generates 7 tones separated by octaves, so that one generator furnishes all the C's, another all the D's, and so on, for a total of 84 available tones. The waveshape of every tone is sawtooth.

The generated tones are connected to special switches under the playing keys of both manuals and the pedals. The generators operate constantly, so that when a key is pressed switches close and transfer the corresponding tones through a Manual Balance Switch (of which more later) to a series of Preliminary Amplifiers. The output of each amplifier tube is connected to a relatively simple audio filter composed of R, C, and sometimes L. Each filter is so designed as to produce electrically the same spectrum shape as the acoustic instrument produces mechanically, and there are 19 such filters, each creating the tone color of a particular instrument or group of organ pipes. The filter outputs are passed through a vibrato circuit, preamplifier, and pedal-operated volume control to an output jack from which a cable is connected to whatever power amplifier and speaker is used.

The block diagram cannot, of course, show all the sections adequately. The coupler system is interwoven with the Preliminary Amplifier so that tone can be coupled from one manual to another or to pedals, or octave tone may be had on each manual. The Woodwind Circuit transforms the sawtooth into a symmetrical waveshape to simulate certain instruments whose harmonic content is almost entirely odd. The Manual Balance

Switch enables the player to make one manual predominate over another if he wishes regardless of the stops in use; the Pedal Balance Switch adjusts the volume of pedal tones relative to those from the manuals. A preset volume control is provided, so maximum volume can be set at installation time in accord with the amplifier, speaker, and room size. The power supply furnishes all power needed for the console.

#### Tone Generators

Figure 4 is a complete schematic diagram of one of the twelve Tone Generators, with a table of parts values for all of the twelve.  $V_{1a}$  is the master oscillator, a modified grounded-plate Hartley, which operates at the frequency of the hightest note and determines the tuning of all the notes on the chassis. The design is an exceptionally stable one so that once tuned, the organ will stay in tune for long periods.

The top note actually used for output and all the other, lower notes, are generated by locked frequency dividers consisting of the seven remaining triodes. This system is desirable because it means octaves will always remain in tune with each other and tuning the entire organ requires only twelve adjustments. Each of the seven stages is a blocking

(Continued on page 61)

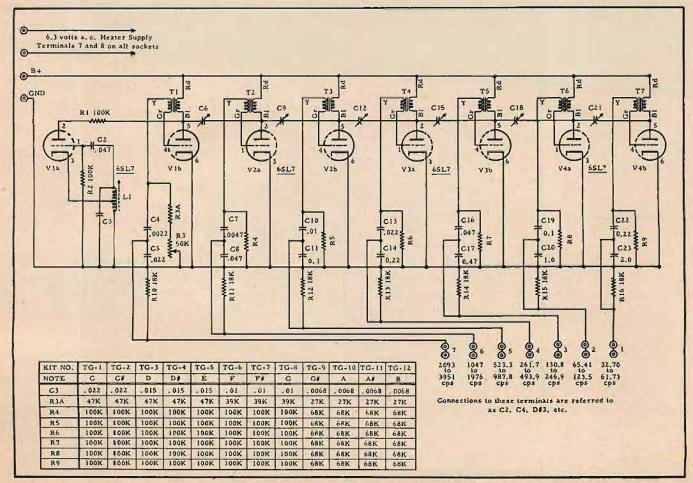
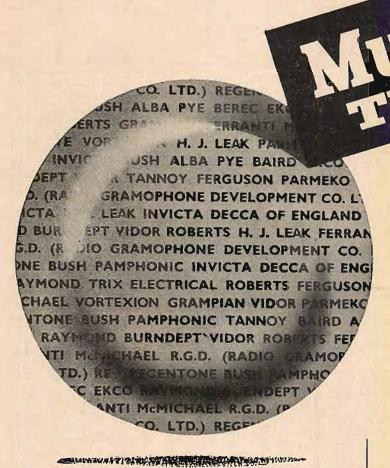


Fig. 4. Schematic of one tone generator. All twelve are physically identical, though certain of the part values differ.

# The greatest Names in British Electronics use



#### Mullard

Electronic Tubes — used throughout the world

MULLARD OVERSEAS LTD., CENTURY HOUSE, SHAFTESBURY AVENUE, LONDON, ENGLAND.



Mullard is the Trade Mark of Mullard Ltd. and is registered in most of the principal countries of the world British equipment manufacturers are making a vital contribution to the development of electronics in all fields of application.

Their products are being exported to every corner of the world, earning a universal reputation for advanced techniques and excellent performance.

The majority of these electronic equipment manufacturers consistently use Mullard tubes. This choice is decided upon because they prefer the greater assurance of efficiency and dependability, and because the vast manufacturing resources of the Mullard organisation guarantee ready availability of Mullard tubes wherever they are needed.

Supplies of Mullard tubes for replacement in British equipments are available from the companies mentioned below:—

In the U.S.A. International Electronics

Corporation,
Department A12,
81, Spring Street, N.Y. 12,
New York, U.S.A.

In Canada

Rogers Majestic Electronics Limited, Department HD, 11-9 Brentcliffe Road, Toronto 17, Ontario, Canada

MEV32

## ??? AUDIOCLINIC???

#### JOSEPH GIOVANELLI

Some readers have welcomed this section—others didn't say.

Q. Why are tweeters so often used in high-fidelity speaker systems? Harry Davis, Utica.

A. A tweeter is used to raise the level of the high frequencies to that of the middle and low frequencies. This must be done, as it is extremely difficult for a single speaker to respond equally well to all of the frequencies necessary for good sound reproduction.

Q. What is the difference between AVC and AFC? Bruce Michaels, Chicago, Ill.

A. AVC stands for automatic volume control. The term is a misnomer; it should more properly be called automatic sensitivity control. It acts to reduce the sensitivity of a radio receiver to strong signals, and permits the receiver to operate with full sensitivity, or nearly so, on weak signals. AVC action performs three very useful and important functions:

(1) The reduction of sensitivity when receiving strong signals prevents the set from becoming overloaded, eliminating the distortion of the audio which would otherwise occur.

(2) It acts to hold the level of all signals more or less constant regardless of strength or fade conditions, since AVC action presents an insensitive receiver to strong signals and a more sensitive receiver to weaker ones.

(3) Noise interference with strong signals is reduced because of the receiver's decreased sensitivity under strong signal conditions, preventing the weaker noise bursts from being heard.

AFC stands for automatic frequency control. It makes tuning the receiver easier, for, as a station is tuned in, AFC locks it in place. It also reduces the common problem of drift in FM receivers.

AVC is used almost universally in AM receivers while AFC is gaining wide popularity in the more difficult to tune FM receivers.

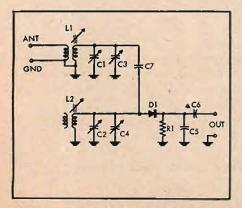


Fig. 1. A simple high fidelity AM tuner.

Q. Would you please print a circuit for a simple, low-cost AM tuner? James Stern, Gamden.

A. Here is one designed by the author and used successfully by him for some years. It is simple and low-cost but yet possesses excellent fidelity. As can be seen from Fig. 1, this is nothing more than the old-fashioned crystal set with an additional tuned circuit to improve its selectivity. The output of the receiver is quite low, so it must be fed into a high-gain microphone input to obtain sufficent listening level.

Construction: The unit may be built into one of the standard aluminum utility boxes, easily obtainable from any radio supply house. Be sure that coils  $L_1$  and  $L_2$  are shielded from each other, so that coupling can exist only via  $C_2$ . It would be best to use coils which are already shielded; however, the shield can take the form of a strip of metal placed vertically between the two coils, and grounded to the box. Electrically insulate the variable capacitor,  $C_1$ – $C_2$ , from the box. Run a piece of braid or bus wire from each wiper to separate points on the box. Make all ground connections for L, to the point where the wiper for C, is grounded; make all other ground connections to the point where the wiper for  $C_s$  is grounded.  $C_s$  and  $C_s$  should be mounted directly across  $C_s$ and  $C_s$  if possible.  $C_7$  is a capacitor made by twisting two pieces of insulated wire together. The gauge of the wire and the thickness of the insulation are not critical. One end of the pair is dead-ended, making sure there is no electrical contact between the wires. The other end of the twisted pair is connected as shown in Fig. 1. The twisted pair should be 6 to 8 inches long at the beginning of the alignment process.

Alignment: (1) Connect the antenna, ground, and amplifier to their proper terminals. (2) Locate a station at the high end of the band and adjust  $C_s$  and  $C_s$  for maximum output as heard through the loudspeaker. (3) Locate a station at the low end of the band and adjust the slugs of  $L_s$  and  $L_s$  for maximum output. (4) Repeat Step (2).

It may happen that  $C_{\gamma}$  is too large, which would cause excessively broad tuning and cross-channel interference. Reduce the value a little at a time by decreasing its length slightly with each new capacitance desired. After each adjustment of  $C_{\gamma}$ , repeat Steps (2) and (4). As the coupling is decreased, the tuning sharpens, but the output decreases. A compromise, therefore, must be made between output and selectivity. Limiting the length of the antenna to between 20 and 30 feet also helps to improve the selectivity.

Interference Elimination: Night reception is often impaired by heterodynes from adjacent channels. This can be almost completely eliminated by the use of a suitable

low-pass filter. If the amplifier to be used is not already equipped with such a filter, one can easily be installed. The Miller EL-58 Whistle Filter is an example of one that is easy to mount and comes with complete instructions.

Q. What are the principles of operation of a condenser microphone? Helen Bemis, Boston.

A. Such a microphone consists essentially of a condenser with one of its plates rigid and the other, the diaphragm, free to move when sound waves strike it. There are two commonly used methods of translating the movements of such a diaphragm into electrical potential: (1) The microphone is connected across a source of fairly high d.c. potential as shown in Fig. 2. The capacitor formed by the plates charges quickly to a maximum value. When a compressional wave strikes the diaphragm, it moves nearer the other plate, with a consequent increase in capacitance which causes the charge on the capacitor to increase, causing a current to flow through R, producing a voltage across it. When a rarefaction occurs, the diaphragm moves away from the fixed plate, resulting in a decrease in capacitance. This decrease causes the capacitor to give up a portion of its charge. Current flows through R, but, this time in the opposito direction, causing the voltage developed across it to become oppositely polarized. This a.c. voltage developed across  $R_i$  is then passed on to vacuum tube circuits for amplification. (2) The capacitor formed by the diaphragm and the fixed plate is made a part of a tank circuit of an oscillator. Changes in the capacitance resulting from the movements of the diaphragm frequency-modulate the oscillator. Its output is fed directly into a discriminator which converts the frequency changes of the oscillator into a.c. voltages. These are then amplified.

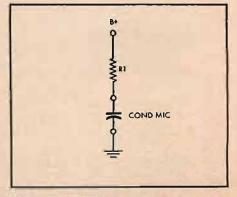


Fig. 2. Method for supplying DC voltage to a condenser microphone.

# Here's the new G-E CONVERTIBLE HI-FI AMPLIFIER CONVERTIBLE G-E Model A1-320 CONVERTIBLE 00000 0000 FREQUENCY RESPONSE 10 WATTS BUTPUT ---

DUAL CHASSIS DESIGN. Two complete chassis function as one unit in a handsome metal cabinet . . . or may be custom-mounted separately. Plus 7 knob studio-type control panel.

TWENTY WATTS UNDISTORTED OUTPUT. Frequency response curve is flat all the way out.  $\pm$  1 db 20 cps to 20 KC at 1/10 power, and  $\pm$  2 db 30 cps to 15 KC at  $\frac{1}{2}$  power.

## Exclusive Dual Chassis Design With Pure 20-Watt Output

Everything about this magnificent amplifier—the Convertible, is new. Exclusive dual chassis construction is an exciting G-E innovation. The amplifier and power supply chassis cable-connects with the separate pre-amp and control chassis. Both are mounted in a handsome metal cabinet; or, for custom flexibility each chassis may be mounted separately.

Most important, the Convertible is as dramatic in performance as it is flexible in design. The thrilling 20-watts of undistorted output is only part of its promise. New quality features include a 7-knob studio-type control panel, built-in rumble filter, 8-position selector/compensator, 5 inputs and 4 outputs for every audio need, and a power-on indicator pilot lamp. The remarkable new

Convertible was truly designed for the pleasure of the discriminating audio fan.

See, but most important, be sure to listen to, the new Convertible amplifier by General Electric—at your hi-fi dealers' showroom. Or, write for more information to: General Electric Company, Radio & TV Department, Section R44125, Electronics Park, Syracuse, New York.

Progress Is Our Most Important Product



# **Equipment Report**

Presto "Pirouette" turntable—Electro-Sonic Laboratories' moving-coil pickups—PanaSonic speaker—Ortho-Sonic pickup arm.

NE OF THE MOST difficult units to evaluate is the high-quality phonograph turntable designed for semi-professional applications. In the first place, most of those now on the market are of uniformly high quality, most have rumble almost too low to measure without laboratory equipment, and all are basically free from detectable wow or flutter. In fact, using practically available means, a measurement of rumble is likely to result only in a measurement of the rumble present in the test record used. As the manufacturer of tape machines for instrumentation once told us, it was possible to determine who made the tape used by a study of the flutter pattern caused by the gears used to drive the coating machines. So with the better turntables, it is impossible to make an absolute measurement of rumble of the unit itself without a scundproof room, an absolutely flutterless and rumble-less unmodulated disc, and a calibrated pickup whose response is known down to 2 or 3 cps.

On the other hand, relatively few listeners reproduce records under these conditions—most having to locate a turntable in a room in which the ambient noise level is of the order of 40 db. Furthermore, commercial records are not rumble-free. It is felt that our evaluation is adequate from the practical standpoint, even though it may not duplicate manufacturers' figures for the same equipment. Actually, few phonograph records have a signal-to-noise ratio of as much as 40 db, so any turntable that exceeds this value should be completely adequate.

As stated in earlier reports, Audio believes that the NARTB standard of reference—a stylus velocity of 7 cm/sec—is unrealistic, since by definition signal-tonoise ratio is number of db between the maximum level of the signal and the noise level of the system. The average maximum recorded level on current LP records appears to be in the vicinity of 20 cm/sec, and that is the reference figure used in these reports, a figure approximately 10 db above the NARTB standard.

The Pirouette, Fig. 1, is of simple construction, employing a mounting plate which carries the turutable bearing, the rubber mounted motor, and the shift plate. Three identical idler wheels are mounted on the shift plate, which is pivoted on a spring-loaded bearing. The plate has five positions—one for each of the three speeds and two off positions. As the operating knob is moved from an off position to any of the three speeds, the motor is started and the proper idler is engaged between the motor shaft and the inside of the turntable rim. The arrangement of the parts is shown in Fig. 2. A pressure adjustment nut, located at the right side of the mounting plate, permits accommodation for wear of the idlers, and since the idlers are all alike they may be interchanged to equalize wear, and a single spare serves as a replacement for all.

The turntable is east aluminum, and weighs 4½ lbs. for the 12-inch model, 7 lbs. for the 16-in. model. It is covered with a non-slip cork-neoprene compound which has become nearly standard for all

professional models. The unit is mounted in a simple rectangular cutout  $6 \times 8\frac{1}{4}$  in. for the 12-in. model,  $6\frac{1}{2} \times 9\frac{1}{2}$  in. for the 16-in. model.

In operation, the Pirouette is easy to handle, quick in starting, and quiet in running. The speed selection knob is directly in front of the turntable, and moves easily into the desired position where it is held by detents. The turntable has a retractable center for 45 rpm records which is actuated by lifting the center pin and turning slightly.

Neither flutter nor wow were detectable on listening tests, and measured rumble level of 48 db below a recording level of 20 cm/sec was observed under practical conditions. The slight increase in speed commonly encountered with induction motors as they warm up was also noted, but this is not considered of importance to 99 per cent of users.

Suffice to say that the Pirouette is one of the professional-type turntables that would provide the listener with better-thanaverage reproduction, adequate stability, and comparative freedom from rumble, wow, and flutter. The advantages of the professional type of turntable are hardly observable unless the amplifier and speaker equipment are above average in performance, for the low rumble frequencies are not reproduced on any but the well baffled speaker that is capable of good reproduction down below 40 cps. One result of the use of a turntable of this type is the almost complete elimination of flutter, which is often noticed on players with a light weight platter which is often not mechanically true. Furthermore, idler bearings on other types of record players are rarely large enough in diameter or long enough to ensure smooth operation. In direct comparison with the average record player, the professional turntable invariably sounds much better.

For radio station use, the Pirouette should serve well because it reaches normal speed very quickly—about one-sixth of a revolution at 331/3 rpm, and less than half a revolution at 78 rpm. D-16




Fig. 1 (left). The Presto "Pirouette" turntable. Fig. 2 (right). The shift plate and idlers of the Pirouette mechanism.



The top performance features of the finest PRESTO units are yours in this 2-unit combination-R-27 tape recorder and A-920B amplifier. Check the features of the recording unit: 3-motor drive; separated record, erase and playback heads; fast forward and rewind. There's no take-up reel clutch or idler pulley. Compare the features of the companion amplifier: 10 watt output at 16 ohms, selfcontained power supply, separate preamps and VU meter and two playback. You can monitor the tape during recording. This professional performer is yours for just \$588 complete.



... finest low-priced professional turntable has world-famous flick shift—one sideway flick selects any speed.

There is no finer, smoother-running or easier-to-operate instrument for control room, studio or hi-fi system than the Pirouette T-18-the PRESTO achievement that sets a new high in turntable design. You select any speed-331/3, 45 or 78 rpm-with a sideway flick of the exclusive PRESTO 3-speed shift. You engage the proper idler for the speed you want with one motion. There are no bothersome arms or shift cams. And check the extras you get: extra heavyweight wide-beveled table, deep-well bearing, sleek styling in telephone black and brushed chrome. \$53.50. With hysteresis motor, \$108.



# K-11 DISC RECORDER

. . . improved professional version of PRESTO's alltime favorite K-10 — incorporates revolutionary T-18H turntable\*

K-11 is the smart new disc recorder you can fit into your sound system - or use as an on-location recorder. It's featherweight with a completely new pick-up arm, fully encased hi-fi speaker, smart new panel design with push button controls and the dependable PRESTO cutting head. You get excellent broadcast-quality fidelity. For those times when a disc recorder is preferable, the K-11 is your best bet. Cuts discs up to 131/4 inches in diameter. Three-speed operation.

with hysteresis motor



### RECORDING CORPORATION

PARAMUS, NEW JERSEY

Export Division:

25 Warren Street, New York 7, N. Y. Canadian Division: Instantaneous Recording Service, 42 Lombard St., Toronto

WORLD'S FOREMOST MANUFACTURER OF PRECISION RECORDING EQUIPMENT AND DISCS


# ELECTRO-SONIC LABORATORIES' MOVING-COIL PICKUPS

The moving-coil principle of pickup design is theoretically linear and free of inherent difficulties which tend to limit the practical performance of the device. All of the three models of the Electro-Sonic pickups employ this principle, which in this application consists of a tiny coil axially mounted in magnetic field and free to rotate back and forth in accordance with the undulations of the record groove, the motion being imparted by the stylus which is mounted on a "shee" that converts the lateral vibratory motion into rotation of the coil. In effect the entire unit resembles a miniature d'Arsonval meter movement, and the coil moves in a uniform magnetic field at all times. This accounts for the favor in which many moving-coil pickups are held, although it must be admitted that there are many fine cartridges on the market which operate on other principles.

The leader of the ESL line is the Professional Series arm and cartridge—designed for use with high-quality turntables. The pickup works only with the ESL arm, which is 15% in. long and mounts approximately 12 in. from the center of the turntable in a 1 in. hole. This model, shown in Fig. 3, consists of the head, which plugs into the arm and locks with a threaded ring. The arm has an adjustable counterweight calibrated in grams of stylus force, and the unit tracks with 2 to 7 grams. Frequency response is flat from 16 to over 30,000 cps, and the manufacturer claims a compliance of  $6.8 \times 10^{-3}$  cm/dyne—higher than most cartridges available. The output impedance is 1.5 ohms and the signal output for a 5.5-cm/sec groove is 1 mv from the pickup, 7.5 mv from the secondary of the transformer when strapped for 50 ohms and 15 mv when strapped for 200-ohm output.

The Concert Series, shown in Fig. 4, is in cartridge form to work in conventional arms, although its compliance is considered too high for satisfactory operation in a record changer. Compliance, frequency response, and tracking force are the same as for the Professional model, but output is 0.7 my.

The Standard Series is similar in appearance, but has slightly lower compliance—4.43×10<sup>-6</sup> cm/dyne—so as to work satisfactorily in record changers. The frequency response is flat from 20 to 20,000 cps, and tracking force ranges from 3 to 10 grams depending upon the player.



Two types of transformers are available, one with 50 or 200 ohms output impedance and normally used with standard preamps, and one with an output impedance of 90,000 ohms which provides an output of 0.2 volts. The low-impedance transformers are available unmounted, or on a small chassis for instant plug-in connection as shown in Fig. 6, and also on a chassis with a supersonic filter and switch.

The over-all appearance of the Concert and Standard models is similar, as shown in Figs. 4 and 5. Hum pickup is low, and the quality of reproduction of all models is considered excellent, with only a slight difference in apparent output quality, which is clean and crisp with intermodulation distortion of less than 1 per cent. In a field where excellent reproduction is common, the ESL line stands high in the list. Its high compliance results in a minimum of record wear, and the quality of reproduction leaves little to be desired.

The Professional unit—arm and pickup—was checked for tracking to determine the resonance of the arm. In order to give good tracking throughout the low-frequency ranges of the reproduction, the resonance of arm and pickup should be well below the lowest frequency to be reproduced. This can be checked by playing a sweep-frequency record designed for 78 rpm at the LP speed, thus lowering the bottom frequency to 5/12 of the indicated value. Thus for a record which goes down

to 30 cps, the lowest frequency available at the lower speed is 12½ cps. By noting the output from the pickup and preamp, all the while monitoring on a 'scope, it is possible to determine the resonant frequency of the arm, assuming the record to be cut at a constant amplitude. As long as the output remains fairly constant, this is a valid assumption. This test showed no apparent resonance down to the 12½ cps end of the recording, and tracking was adequate at 3 grams, the output being a clean sine wave throughout. A similar test made with an LP test record with a swept frequency and played at a speed of 78 rpm will give a top frequency of 24,000 cps if the highest frequency on the disc is 10,000 cps. A clean sine wave was observed up to 24,000 cps, which seems to indicate that there is no pickup resonance up to that frequency, at any rate.

The compliance of the stylus shoe in the vertical direction is such that there is little chance of damaging the stylus even though the arm may be dropped onto the record, and the pickup is practically insensitive to any vertical motion.

Because of the low impedance of the pickup coil and the relatively high power output, these pickups are well suited to work directly into a transistor input stage. The low impedance also results in a minimum of high-frequency loss even though it may be necessary to run the leads for a considerable distance.

D-17




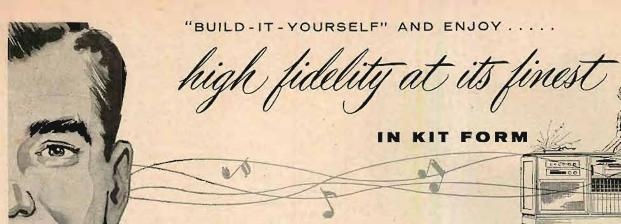




Fig. 4 (left). Top view of ESL Concert Series cartridge. The Standard Series is identical in appearance. Fig. 5 (center). Bottom view of Concert pickup showing stylus assembly. Fig. 6 (right). Transformer used with the ESL pickups mounted on a small chassis for instant plug-in use.



#### Heathkit FM TUNER KIT

Features brand new circuit and physical design. Matches WA-P2 Preamplifier. Modern tube line-up provides better than 10 uv. sensitivity for 20 db of quieting. Built-in power supply.

Incorporates automatic gain control—highly stabilized oscillator—illuminated tuning dial—pre-aligned IF and ratio transformers and front end tuning unit. Uses 6BQ7A Cascode RF stage, 6U8 oscillator—mixer, two 6CB6 IF amplifiers, 6AL5 ratio detector, 6C4 audio amplifier, and 6X4 rectifier.

Shpg. Wt. 7 Lbs.

### Heathkit 25-Watt HIGH FIDELITY AMPLIFIER KIT

Features a new-design Peerless output transformer and KT66 output tubes. Frequency response within ±1 db from 5 cps to 160 Kc at 1 watt. Harmonic distortion only 1% at 25 watts, 20-20,000 cps. IM distortion only 1% at 20 watts. 4, 8, or 16 ohms output. Hum and noise, 99 db below rated output. Uses 2-12AU7's, 2-KT66's and 5R4GY. Attractive physical appearance harmonizes with WA-P2 Preamplifier. Kit combinations:

W-5M AMPLIFIER KIT:
Consists of main amplifier and
power supply, all on one chassis. Shpg. Wt. 31 Lbs. Express
only.

W-5 COMBINATION AMPLIFIER KIT: Consists of W-5M amplifier kit plus Heathkit Model WA-P2 Preamplifier kit. Shpg. \$7950 wt. 38 Lbs. Express only.

#### Heathkit HIGH FIDELITY PREAMPLIFIER KIT

Designed specifically for use with the Williamson Type Amplifiers, the WA-P2 features 5 separate switch-selected input channels, each with its own input control—full record equalization with turnover and rolloff controls—separate bass and treble tone controls—and many other desirable features. Frequency response is within ±1 db from 25 to 30,000 cps. Beautiful satin-gold finish. Power requirements from the Heathkit Williamson Type Shpg. Wt. 7 lbs.

## 4 Heathkit Williamson Type HIGH FIDELITY AMPLIFIER KIT

This amplifier employs the famous Acrosound TO-300 "Ultra Linear" output transformer, and has a frequency response within ±1 db from 6 cps to 150 Kc at I watt. Harmonic distortion only 1% at 21 watts. IM distortion at 20 watts only 1.3%. Power output 20 watts, 4, 8, or 16 ohms output. Hum and noise, 88 db below 20 watts. Uses 2-6SN7's, 2-5881's and 5V4G. Kit combinations:

W-3M AMPLIFIER KIT: Consists of main amplifier and power supply for separate chassis construction. Shpg. Wt. 29 lbs. \$49.75 Express only.

W-3 COMBINATION AMPLIFIER KIT: Consists of W-3M amplifier kit plus Heathkit Model WA-P2 Preamplifier kit. Shpg. Wt. 37 lbs. Express only.

## 6 Heathkit Williamson Type HIGH FIDELITY AMPLIFIER KIT

This is the lowest price Williamson type amplifier ever offered in kit form, and yet it retains all the usual Williamson features. Employs Chicago output transformer. Frequency response, within ±1 db from 10 cps to 100 Kc at 1 watt. Harmonic distortion only 1.5% at 20 watts. IM distortion at rated output 2.7%. Power output 20 watts. 4, 8, or 16 ohms output. Hum and noise, 95 db below 20 watts, uses 2-6SN7's, 2-5881's, and 5V4G. An exceptional dollar value by any standard. Kit combinations:

W-4AM AMPLIFIER KIT: Consists of main amplifier and power supply for single chassis construction. Shpg. Wt. 28 lbs. Express only.

W-4A COMBINATION AMPLIFIER KIT: Consists of W-4AM amplifier kit plus Heathkit Model WA-P2 Freamplifier kit. Shpg. \$5950 Wt. 35 lbs. Express only.

## 6 Heathkit 20-Watt HIGH FIDELITY AMPLIFIER KIT

This model represents the least expensive route to high fidelity performance. Frequency response is ±1 db from 20-20,000 cps. Features full 20 watt output using push-pull 6L6's and has separate bass and treble tone controls. Preamplifier and separate bass and treble tone controls provided. Employs miniature tube types for low hum and noise. Excellent for bome or PA applications.

\*\*MODEL A-9B\*\*

\*\*3550\*\*

\*\*3550\*\*

\*\*3550\*\*

\*\*3550\*\*

\*\*3550\*\*

\*\*3550\*\*

\*\*3550\*\*

\*\*3550\*\*

\*\*3550\*\*

\*\*3550\*\*

\*\*3550\*\*

\*\*3550\*\*

\*\*3550\*\*

\*\*3550\*\*

\*\*3550\*\*

\*\*3550\*\*

\*\*3550\*\*

\*\*3550\*\*

\*\*3550\*\*

\*\*3550\*\*

\*\*3550\*\*

\*\*3550\*\*

\*\*3550\*\*

\*\*3550\*\*

\*\*3550\*\*

\*\*3550\*\*

\*\*3550\*\*

\*\*3550\*\*

\*\*3550\*\*

\*\*3550\*\*

\*\*3550\*\*

\*\*3550\*\*

\*\*3550\*\*

\*\*3550\*\*

\*\*3550\*\*

\*\*3550\*\*

\*\*3550\*\*

\*\*3550\*\*

\*\*3550\*\*

\*\*3550\*\*

\*\*3550\*\*

\*\*3550\*\*

\*\*3550\*\*

\*\*3550\*\*

\*\*3550\*\*

\*\*3550\*\*

\*\*3550\*\*

\*\*3550\*\*

\*\*3550\*\*

\*\*3550\*\*

\*\*3550\*\*

\*\*3550\*\*

\*\*3550\*\*

\*\*3550\*\*

\*\*3550\*\*

\*\*3550\*\*

\*\*3550\*\*

\*\*3550\*\*

\*\*3550\*\*

\*\*3550\*\*

\*\*3550\*\*

\*\*3550\*\*

\*\*3550\*\*

\*\*3550\*\*

\*\*3550\*\*

\*\*3550\*\*

\*\*3550\*\*

\*\*3550\*\*

\*\*3550\*\*

\*\*3550\*\*

\*\*3550\*\*

\*\*3550\*\*

\*\*3550\*\*

\*\*3550\*\*

\*\*3550\*\*

\*\*3550\*\*

\*\*3550\*\*

\*\*3550\*\*

\*\*3550\*\*

\*\*3550\*\*

\*\*3550\*\*

\*\*3550\*\*

\*\*3550\*\*

\*\*3550\*\*

\*\*3550\*\*

\*\*3550\*\*

\*\*3550\*\*

\*\*3550\*\*

\*\*3550\*\*

\*\*3550\*\*

\*\*3550\*\*

\*\*3550\*\*

\*\*3550\*\*

\*\*3550\*\*

\*\*3550\*\*

\*\*3550\*\*

\*\*3550\*\*

\*\*3550\*\*

\*\*3550\*\*

\*\*3550\*\*

\*\*3550\*\*

\*\*3550\*\*

\*\*3550\*\*

\*\*3550\*\*

\*\*3550\*\*

\*\*3550\*\*

\*\*3550\*\*

\*\*3550\*\*

\*\*3550\*\*

\*\*3550\*\*

\*\*3550\*\*

\*\*3550\*\*

\*\*3550\*\*

\*\*3550\*\*

\*\*3550\*\*

\*\*3550\*\*

\*\*3550\*\*

\*\*3550\*\*

\*\*3550\*\*

\*\*3550\*\*

\*\*3550\*\*

\*\*3550\*\*

\*\*3550\*\*

\*\*3550\*\*

\*\*3550\*\*

\*\*3550\*\*

\*\*3550\*\*

\*\*3550\*\*

\*\*3550\*\*

\*\*3550\*\*

\*\*3550\*\*

\*\*3550\*\*

\*\*3550\*\*

\*\*3550\*\*

\*\*3550\*\*

\*\*3550\*\*

\*\*3550\*\*

\*\*3550\*\*

\*\*3550\*\*

\*\*3550\*\*

\*\*3550\*\*

\*\*3550\*\*

\*\*3550\*\*

\*\*3550\*\*

\*\*3550\*\*

\*\*3550\*\*

\*\*3550\*\*

\*\*3550\*\*

\*\*3550\*\*

\*\*3550\*\*

\*\*3550\*\*

\*\*3550\*\*

\*\*3550\*\*

\*\*3550\*\*

\*\*3550\*\*

\*\*3550\*\*

\*\*3550\*\*

\*\*3550\*\*

\*\*3550\*\*

\*\*3550\*\*

\*\*3550\*\*

\*\*3550\*\*

\*\*3550\*\*

\*\*3550\*\*

\*\*3550\*

# a more since 000000 4 6 The World's Finest Electronic Equipment

Heathkit construction manuals are full of big, clear pictorial diagrams that show the placement of each lead and part in the circuit. In addition, the step-by-step procedure describes each phase of the construction very carefully, and supplies all the information you need to assemble the hit properly. Includes information on resistor color-codes, tips on soldering, and information on the tools you need. Even a beginner can build high quality Heathkits and enjoy their wonderful performance.

## HEATH COMPANY

0

A Subsidiary of Daystrom Inc.

BENTON HARBOR 25,

in Kit Form




Fig. 7. The 8-in.
PanaSonic loudspeaker, which offers some unusual
features.

#### THE PANASONIC LOUDSPEAKER

Long noted for its excellence in optical products, Japan now sends us a loudspeaker which offers some unusual features -first among them being an extremely low resonant frequency. The two units tested measured 46 and 49 cps respectively in free air, which indicates that when placed in suitable enclosures they would be capable of response down to at least 35 cps. The cones are made with a tapered thickness ranging from a thick paper at the center to a much thinner rim, resulting in high compliance at the rim. Stiffening is provided by an elliptical ridge formed in the cone, the shape reducing the tendency to introduce a resonance of the cone structure.

For the high end, a small "piggy-back" cone of lighter paper is actuated directly by the voice coil, with suitable compliance being introduced between the main cone and the voice-coil former. Thus the high frequencies are reproduced mainly by the small cone. A spherical diffuser mounted in the center of the unit provides uniform distribution of high frequencies.

These units were tested in two types of enclosures—one a simple rectangular cabinet with distributed port openings (a standard General Electric cabinet for 8-in. loudspeakers) and the other a Cabinart Rebel V. Clean response was observed down to 40 cps, as indicated by the signal picked up by a Shure 300 microphone and reproduced on a 'scope. Some doubling began to be present below 35 cps, and the output fell off noticeably in the reflex cabinet. With the Rebel V, response held up well to 35 cps, being down only 6 db at that point.

At the high end, the response was relatively smooth up to 8000 eps, with a gradual falling off to a point 6 db down at 10,500 eps and 12 db down at 14,000 eps, which is considered fairly good in compar-

ison with many 8-in. speakers. While the PanaSonic is not capable of handling the maximum output of a large amplifier, its output is completely adequate for the average living room when fed from a 10-watt amplifier.

When the PanaSonic speaker is fed from a clean source and is housed in a suitable cabinet, its performance is equivalent to many larger and more costly speakers. It is not to be compared to a coaxial or two-way system, but when the desire is for quality at a low cost, the PanaSonic should certainly be considered and its performance compared with other types before making a decision as to the choice of a speaker.

D-18

#### BARD ORTHO-SONIC PICKUP ARM

While this unit is completely correct in theory, it is likely to raise some doubts as to the possibility of making such a device work satisfactorily. But a short trial with it will indicate that the Ortho-Sonic arm, Fig. 8, fulfills in practice what is claimed for it by the manufacturer. Since all records cut commercially are made with the recording head traveling on a radius, it naturally follows that the ideal way of reproducing the disc would be to have the pickup also traveling on the radius. The


realization of such a requirement seems somewhat difficult, and it must be admitted that it does present some problems. However, all the tests to which this unit have been put show that it works, and extremely well.

The arm cousists of a housing which carries a stainless steel rod in a line parallel to a radius of the record. The carriage rides on four ball bearings which roll along this rod, the carriage being counterbalanced to the required stylus force for any desired pickup. The entire arm rotates from its operating position so as to clear the turntable to permit changing records. Once a record is placed on the turntable, the arm is returned to its operating position, and the housing is tilted forward, lowering the stylus to the record. A rubber grommet on the steel rod may be moved so as to position the stylus over the leadin groove of a 12-in. record, thus accurately locating the carriage every time. As the housing is tilted backward after playing the record, the stylus is lifted from the record without any possibility of scratching the surface through inadvertent shakiness of the hand. A scale on the housing is viewed through a magnifier, and serves as a guide to cue records to any desired point. The entire housing may be adjusted as to height to accommodate any type of pickup, and the carriage is equipped with a thumb screw and spring-loaded contacts so that most standard types of pickups are simply pushed into place and held by tightening the thumbscrew. A simple means for leveling the rod is also provided.

The most critical check of tracking seemed to be that known as the McProud test (see Letters, Audio Engineering, August, 1951) which involves the use of a 45-rpm record placed on the turntable so that the edge of its center hole is against the pin. This gives an eccentricity of 1¼ in. Using a Pickering 260DD pickup with stylus force adjusted to 6 grams, tracking was continuous at 33½ rpm; for 45-rpm tracking, the stylus force had to be increased to 12 grams. This is a very severe test, and can not be met (at 45 rpm) by many standard pickup arms. The side thrust required to move the carriage is less than one-half gram, which is of the order of magnitude required to move a conventional arm. Tests with a 78-rpm sweep-frequency record running at 33½ rpm failed to show any resonance down to 12½ eps, and the inertia of pickup and carriage is great enough to permit perfect tracking down to that frequency.

Obviously, with the pickup moving along a radius, there can be no tracking error at all, thus eliminating any distortion from this source. With all of its features, the Ortho-Sonic arm seems to provide a satisfactory answer to several of the problems of satisfactory disc reproduction. D-19

Fig. 8. The Bard Ortho-Sonic V/4 Pickup Arm.





# how utterly simple to have your own component hi-fi system with the new Pilot

The new HF-56 is the most welcome contribution ever made to component high fidelity for the home. It has everything - a super-sensitive FM-AM tuner, a versatile control-preamp-equalizer and a superb 35-watt Williamson-type amplifier - all conveniently mounted on a single chassis - so easy to handle, to install and to use.

No technical knowledge is required. You set it on a single shelf, and you have a 'custom' installation - or you house it in the handsome cabinet furnished as optional equipment, available in either light or dark hardwood to match HF-56

the color scheme of your room. Only a speaker is needed - and, if you wish to use it as a high fidelity phonograph, a turntable or record changer. Even the antenna is built in.


And like all Pilot products the new HF-56 is all Pilot . . . Pilot-designed and engineered and Pilot-built with Pilot-selected parts . . . with more than 35 years of Pilot experience going into it - to give you absolute assurance of the finest possible high fidelity performance.



See your dealer for a PILOT Hi-Fi demonstration or write for complete specifications to Dept. HM-1

the Pilot

RADIO CORPORATION 37-06 36th STREET, LONG ISLAND CITY 1, N. Y.



#### EDWARD TATNALL CANBY\*

#### 1. MOZART'S 200TH.

HE MOZART BIGENTENNIAL (his 200th birthday) gets nearer and nearer, as 1956 approaches, and the record companies are out to do him honor to their utmost in accordance with our honorable preoccupation with the mystery of round numbers. 200! It's incredible that this little man whose personality is so aston-ishingly familiar to so many of us should

be beginning his third century, dead or alive, as an Important Human Being. And the strangest part of it is that Mozart, the person is enormously better known and appreciated and understood today than, say, a paltry 50 years ago, a few moments in his long "life." Back at his 150th, he was no more than a pretty, bewigged antique who had written pleasing, perfumed little pieces that only a few odd souls ever professed to admire for anything more than their decorative value. After all, didn't the great Beethoven "free" music from the bounds of Mozart's time?

Today little Mozart, he of the big nose, the receding chin and the startled pop-eyes (thyroid, no doubt) is widely taken as both a supremely serious and a profound composer, a man with fantastic reserves of musical hitting power behind what once

was felt to be his glittering facade.

It glitters still, that facade; but we see through it today with the greatest of ease, straight into the depths beyond.

Mozart: Violin Concerti #2, #5 ("Turkish"). Arthur Grumiaux; Vienna Symphony, Paumgartner.

Epic LC 3157

Epic is running in the Mozart vanguard with its ambitious and thorough Mozart Jubilee, managed in Europe (via the parent Phillips Co.) by Herr Paumgartner of Austria. Pfillips Co.) by Herr Paumgartner of Austria. As this series progresses it is becoming evident that Paumgartner is a first rate man. His conducting of Mczart orchestral music and orchestral accompaniments in particular is for my taste just about ideal. There's nothing heady or showy about it, no virtuoso stuff, no arbitrary stylization but, on the other hand, neither is his work dull nor "musicological".

Above all he conveys an easy sense of

logical".

Above all he conveys an easy sense of naturalness, a complete freedom from the "pretty-pretty" attitude towards Mozart of too many conductors, plus a wonderful feel for good phrasing and unobtrusively careful detail work. Maybe the big-name conductors' work is more ear-catching; I'm pretty sure that this sort of man will bring you Mozart himself with the greater satisfaction in the long run.

\* 780 Greenwich St., New York 14, N. Y.

These two concerti (and see two more on Epic LC 3060) are cases in point. All five violin concerti are earlyish Mozart and relaviolin concerti are earlyish Mozart and relatively light in weight, especially as related to the flamboyant concerti of a later age. But, as Paumgartner knows, these actually were pioneer efforts, big in their day, significant in a field then undeveloped; he plays them without the palnful cuteness so often displayed in big-name playings of the same, with played in big-name playings of the same, with a sense of their bigness; even the acoustics themselves are geared to a bigger sound, though it is by no means heavy. Helfetz, Kreisler, et al. notwithstanding, this is the way they should be, I say.

A relatively simple violin technique and an unpretentious approach on Grumlaux' part too may at first seem to lack the required zip. Not true. His is merely a restoration of a kind of dignity and sanity to works that

a kind of dignity and sanity to works that too long have been overplayed, over-cleverly, by fiddlers used to Tchaikowsky and Brahms. I like it.

Please (for reasons of space) apply all this to other Epic releases in the same series, as

Mozart: Violin Concerti #3, K.216, #7, K.268. Christian Ferras; Stuttgart Chamber Orch., Munchinger.

London LL 1172

Two more concerti, from a different source. This is a serious kind of playing, very musical, that however seems to me to miss the point in the opposite of the usual manner—it isn't flippant enough! Searching for words of description, I said to myself—devotional, dedicated. That's how it sounds. The brilliant tutti passages are played down, there is little valety and fun

tutti passages are played down, there is little gaiety and fun.

Now if we have learned anything about Mozart, it is that he saw no contradiction between outward gaiety and inward profundity. Good Mozart playing recognizes both facets equally, adding strength through brillinnee; better serious, respectful playing like this than the aforementioned "cute," patronizing approach of some virtuosi—but it still isn't right.

right.
Incidentally, the concerts in E flat, K. 268, here labelled #7, formerly #6, is problem-atical. Seems that if Mozart wrote any of it. atical. Seems that If Mozart wrote any of it, he merely sketched out parts of the first and last movement, then dropped the project out of sheer ennui (something else got his interest): whereupon, maybe, an enterprising lesser light, name of Eck, generously took the thing over and wrote a second movement all by himself. Oddly enough, the concerto was later sold off as echt-Mozart (that's a Canby pun. echt meaning genuine), to somebody's pecuniary profit. Wonder who. An interesting job and I leave it to you to savor the pleasure of guessing which parts are echt Mozart and which echt-Eck.

Mozart: Famous Concert Arias (tenor). Waldemar Kmentt; Vienna Symphony, Paumaartner.

Epic LC 3076

Mozart: Famous Soprano Arias. Hilde Zadek; Vienna Symphony, Paumgartner. Epic LC 3135

Here are a pair, both containing unusual and top-ranking music of sorts generally not widely heard—in spite of the word "famous." The tenor disc is one of the most valuable Mozart records to come out in years, containing music of absolutely extraordinary Mozartian interest. The soprano disc is only slightly less interesting, with a few standard tem fillers on it, rounding out extensive selections from Mozart's seldom-heard "Titus" item fillers on it, rounding out extensive selec-tions from Mozart's seldom-heard "Titus" (Clemenza di Tito) and three of the concert arias, unattached, which make up the entire offering of the tenor disc. A good, but slightly wobbly and unathletic soprano, a good if not great tenor, both singing under impeccable stylistic direction, an absolutely superb orchestral accompaniment under Paumgartner (see

stylistic direction, an absolutely superb orchestral accompaniment under Paumgartner (see above), plus excellent recording, are the physical qualities of these two records that bring the music through so effectively.

The so-called concert aria was a remarkable institution. In Mozart's day all opera was "modern," contemporary; new operas appeared every day, in Italian as a matter of course, wherever they were composed. Opera was so popular that the opera stage wasn't enough; separate arias, on typical bits of operatic Italian text, were widely composed simply as concert pieces, for singing. Mozart was always obliging with one or another of these arias composed for his singing friends, who valued them immensely. All operatic writing then, of course, was for specific singing voices, the music tailored expressly for the person intended to sing it. Nobody wrote arias just for soprano—any old soprano.

Moreover, the celebrated singers regularly went about wangling "private" arias from this and that composer for insertion in the middle of somebody else's opera, ad lib! This didn't seem to bother anybody and a number of Mozart's arias here are of that sort, for insertion into various non-Mozart operas. Good, healthy competition.

Mozart: Sonatas K. 306, K. 481, K. 11; Variations "Hélas, J'ai Perdu" K. 360. (violin and Mozart-period piano). The Amsterdam Duo.

Epic LC 3131

Mozart: Sonatas K. 301, K. 304, K. 378, K. 379. (violin and Mozart-period piano).
The Amsterdam Duo. Epic LC 3034

This is a fascinating pair of discfuls of first rate Mozart. The Mozart piano, a new one, is here perhaps more "authentic" in sound than an actual piano of the time, restored. A restored instrument is bound to sound a bit ancient at 200-odd years even with the best of rebuilding, whereas a copy of Mozart's own favorite piano such as this (based on a Stein piano made in 1777, now in Salzburg) combines the sound of the old with the authenticity of a newly built instrument. After all, Mozart didn't use antiques; why should we?

# ADD IT UP!

at LEONARD RADIO it adds up to a SAVING of almost \$100 for you on 5 high fidelity components by the industry's leading manufacturers.

regular net price for all 5 components if purchased individually ... \$314.04

**FAMOUS BRAND AMPLIFIER**—offers 25 watts of clean power (peaks to 50). Proven speaker damping control eliminates speaker mismatch and produces low frequency response unmarred by annoying distortion. **Specifications:** output—25 watt, peaks to 50; frequency response  $\pm$  .1 db 20-20,000 cycles; output impedance—8 and 16 ohms. reg. net . . 99.50









**LEONARD RADIO**, **INC.** has been for many years the leader in the field of high fidelity and electronic equipment in New York. We offer our customers quality, satisfaction and service. Visit our spacious showrooms at 69 CORTLANDT STREET in downtown New York, where you may see displayed, and hear demonstrated an infinite variety of high fidelity sound components. We are open Mon.-Sat. from 9-6.

Limited quantities at

\$219.<sup>95</sup>

ONARD RADIO, INC.
69 Contlandt St., New York 7, N.Y. COntlandt 7-0315

Mail orders accepted. 25% deposit, balance C.O.D. Place your name on our list now to receive bulletins on new developments in high fidelity equipment.

The music is a revelation as played here. The old-type piano is brighter, tinnier, more highly colored than our much larger modern instrument; its tone blends to perfection with the violin, as ours decidedly does not in Mozart's piano writing; the piano parts sound full and well colored where on the modern grand they sound falsely thin and delicate. Result: Even for the wholly untrained amateur ear, the Mozart sonatas are here very natural, much simpler to understand and enjoy, once the initial surprise at the hard, tinny sound of the Mozart piano wears off. I don't know when I've enjoyed two records more.

The Amsterdam Duo, husband-wife team, Nap de Klijn, violin, and Alice Heksch, Mo-zart piano, are excellent Mozart players, who perform very much in the easy, unaffected but warm manner of the director of this series, Bernhard Paumgartner, as mentioned above.

Mozart: Sonatas K. 454, K. 481. Szigeti,

violin, Szell, piano.

Columbia ML 5005

Here we have big names, and good ones too, but even so I find this collaboration not nearly as rewarding as the Epic one preceding. (One of the sonatas appears in both recordings, K. 481.)

As a bad tonal mixture, first. Szigeti's evidently failing physical powers allow him to play only with a sort of rubbery tone and a very noticeable slow vibrato, though his musicianship is as keen as ever. Against this almost pathetically softened delineation, Szell's somewhat hard and snappy Mozart brilliance is much out of place; a more lyric planist (and a softer-toned piano recording) would have helped minimize the physical troubles of Szigeti's playing, as they should be minimized.

be minimized.

Both men are big musicians as well as big names. But in this special situation I am sure that you will find the much less celebrated

Amsterdam Duo a more satisfactory Mozart medium, for home listening.

Mozart: Symphony #25 in G; Symphony #28 in C. Columbia Symphony, Bruno Walter.

Columbia ML 5002

If you want your Mozart in the symphony concert tradition, as played by one of the big conductors, you'll find Bruno Walter at the top, as he is when conducting in numerous of the world's concert halls.

The trouble is, for me at least, that I'm not at all sure that's what I want. Bruno Walter, for all his undoubted eminence as a sensitive conductor, his warm, modest personality, his eschewing of personal virtuosoship, is of the older generation and reflects faithfully a way of playing that is faithfully bolstered by Columbia's big-auditorium sound. This, mind you, is no criticism! It is, rather, simply to say that the musical scene is changing fast and Mozart is very much in on that change; the big concert hall sound is, for much music including Mozart's, beginning to become an anachronism, unfamiliar to many listeners.

Rightly so, This sort of Mozart and, indeed, most Mozart, was not heard in the vast, formal spaces of our present and past concert tradition. Most Mozart was played closer-to, on a more intimate scale, with, I suspect, a more personal warmth. It's very hard to put a finger on the difference between these concert-style recordings and the type which is now replacing them, but I would be dishonest

a finger on the difference between these concert-style recordings and the type which is now replacing them, but I would be dishonest if I did not point out the change, now in process of happening.

Mozart's two early symphonies here, then, are beautifully tailored and played with ntmost dedication. But the sound seems to my ears too distant, too big, too formal, the playing itself somehow of that Sunday-afternoon-symphony persuasion, just a bit (here and there) on the overly grim side. Horrors! Bruno Walter? Well, some of it may be no more than the distant-style Columbia recording. But not all. This is big-symphony playing, not small-symphony.

not small-symphony.

In the Gardens of Mirabell. (Music by Mozart) Columbia Symphony, Bruno Walter.

Columbia ML 5004

The intriguing title simply covers a group of assorted shorter items from the same series of recording sessions as the preceding symphonies. It neatly points out. I feel, the very phonies. It neatly points out, I feel, the very inconsistencies mentioned above—for the Mirabell Gardens, near Salzburg, are a typically 18th century pleasure spot, indoors and out, full of drolleries and fantastic humor, formally laid out but with the utmost warmth; in these gardens there was undoubtedly much music-making (though no symphony concerts of our sort) and in them Mozart walked and dallied and perhaps played music too.

music too.

But what have we? First, "Eine Kleine Nachtmusik," ultra-familiar, played here as though it were a huge symphonic work, the vast sound reverberating at a distance, the strings seemingly of full orchestral massiveness. Three informal little minuets are given the same bigseaund treatment, like places of ness. Three informal little minuets are given the same big-sound treatment, like pieces of symphony, along with a brace of the little German dances more at home in a beer parlor (and the Mirabell Gardens, too) than in any concert hall, recorded or otherwise. This is just plain not the "Mirabell" atmosphere that is claimed by the title!

Four Mozart opera overtures, played beautifully in concert hall style (but unlikely as garden pieces) and the superb "Maurerische Trauermusik," a funeral piece for a Mason (equally unlikely in anybody's garden) round the program out.

the program out.

It's a nice program, all of it fine music, all well played. But it just doesn't sound like

Mozart: Thamos, King of Egypt, K. 345 (Incidental Music). Ilse Hollweg, M. Nussbaumer-Kniflach, W. Kmentt, Walter Berry; Vienna Chamber Choir, Vienna Symphony, Paumgartner; R. Boesch, narr. Epic LC 3158

Here's proof of IlleIntos superior performance! For clean amplification, low distortion and abundant power no other amplifier compares with the McIntosh—long the standard of high fidelity excellence. The fundamentallydifferent McIntosh circuit delivers amplification within 0.4% of theoretical perfection! The result: outstanding realism, clarity and listening quality. Make the McIntosh listening test at your dealer's. Distortion: 1/3% Harmonic and 1/2% IM, even at full rated output, from 20 to 20,000 c.p.s. Power: 30 watts continuous, 60 watts peak (for Model MC-30); 60 watts continuous, 120 watts peak (for Model MC-60). Frequency Response: 20 to 20,000 c.p.s. ±0.1 db ot full rated output. Highest efficiency means longer life. Outstanding DISTORTION VS. POWER OUTPUT Performance 1.0% of the McIntosh 0.5% 200 ~ 6 2 KG YPICAL MEASUREMENT Patented Circuit POWER OUTPUT IN SMS WATTS SINGLE FREQUENCY HARMONIC DISTORTION GUARANTEED MAX. VALUE AT TYPICAL MEASUREMENT - 60 WATTS

500 1 KC 7 KC TREQUENCY IN CYCLES

Write for complete details on McIntosh amplifiers and free backlet.

LABORATORY, Inc.

324 WATER ST., BINGHAMTON, N. Y.

Export Div. 25 Warren St., N. Y. 17 Cable: Simontrice

5 KC

20 KC 50 KC 100 KC

MC-60 \$19850

This imposing mass of incidental music to a play will remind you that plays were really done up with music in those days—witness Beethoven ("Egmont"), Schubert ("Rosamunde"), Mendelssohn ("Midsummer Night's Dream"). Schumann ("Manfred"), etcetc—all big collections of orchestral, solo and chorus music usually with some narration-to-music, as here. music, as here.

chorus music usually with some narration-tomusic, as here.

The story is Aida-like, with massive templesof-the-Sun, choruses of priests, maidens; obviously it was a Cecil B. DeMille spectacular of
its day, an immense stage presentation, and
Mozart's music is big and in his most impressive manner.

Mozart lovers will find, to their pleasure,
that there is much of his Masonic style here,
as of the more serious parts of that magic
opera "The Magic Flute," itself full of temples
and priests and sacred rites. (See also the
poignant "Maurerische Trauermusik" in the
"Mirabell Garden" recording preceding.) The
choral writing is, similarly, like that of Mozart's more impressive sacred works rather
than like any Mozart opera, "Magic Flute" excepted. Without any doubt (the music tells us)
Mozart felt important symbolic meanings of a
Masonic sort in this elaborate story and he
composed accordingly. There are massive, wonderfully tuneful choruses, hymn-like against composed accordingly. There are massive, wonderfully tuneful choruses, hymn-like against energetic, fast-paced string accompaniments, set into large and involved sequential structures one chorus running on into another, intermixed with solo passages, like the finales of Mozart operas (but they are generally allsolo); in between come important instrumental movements on a symphonic scale, as in Beethoven and Schubert. There is much of romantic drama here—in fact this is to all intents and purposes a work of the early 19th century, well ahead of its time in the mid 1770's when Mozart wrote it.

A fine collection of varied numbers and it will grow on you mightily as you get to know

A the cohection of varied numbers and it will grow on you mightily as you get to know its many facets. The performance, Paumgartner again, is excellent and very much in the spirit of the work.

Mozart: Flute Concerto #2, K. 314; Horn Concerto #4, K. 495. Aurele Nicolet, fl., Winterthur Symph., Swoboda. Jan Zwagerman, horn, Netherlands Philh., Ackerman.

#### Musical Masterpiece MMS 87 (10")

A mail order contribution, budget-priced, to the Mozart 200th. Neither one has up-to-date the Mozart 200th. Neither one has up-to-date recorded quality though both are easily listenable. The flute is good, the Swiss orchestra with it a bit on the logey side. The horn is as good as any horn can be in the somewhat preposterous role (as Mozart knew perfectly well) of concerto soloist; but his cadenza here is out of all proportion and should have been gently axed, via the tape editing block! Who wants to pay money for even a low-priced horn cadenza. The horn's orchestra (Netherlands) is livelier than the Swiss one.

#### 2. MODERNS FOR AN ENTERPRISING XMAS

Schoenberg: Pierrot Lunaire (1912). Alice Howland, narrator; instr. ensemble, Winograd.

M-G-M E3202

This seems oddly to be the most enduring in the large public mind of all Schoenberg's mature works ("Transfigured Night" excepted) though it was radical enough in its day. As of now, more than 40 years later, it is one of the few Schoenberg works that seems to be emotionally understandable to an averagely curious musical ear—and this in spite of a wholly atonal idiom and the strange spreehsstimme, a voice that recites, half singing (according to a species of musical score) yet not on any exact pitch. There is an air of rightness and sense about this piece that—perhaps—presages the feeling we all may have in another quarter-century for Schoenberg's later 12-tone works. later 12-tone works.

This is an excellent presentation. Alice Howland "sings-spenks" the exciting narration in a wonderfully convincing and natural way; it seems no experiment at all as she does it.

# lits perfectly into your varying music picture...

hecause it's so wonderfully versatile! · it's automatic! **UDATÉ** it's manual!

with PUSHBUTTON CONTROL and the MAGIC WAND SPINDLE

# Instruments in One:

- 1. Pushbutton Automatic Record Changer
- 2. Pushbutton Manual Record Player
- ... for your complete enjoyment of All records!

No wonder the Miracord XA-100 is called "The Perfect 3-Speed Record Changer" by engineers and high fidelity enthusiasts! The revolutionary Magic Wand Spindle changes records quietly, allows you to intermix 10" and 12" records at will. No pusher arms or stabilizer plates here—records are released with without five or decrease and the Percentage ellegy you to select page. quietly, without fuss or damage, and the Pausamatic allows you to select pause time between records... up to five and one-half minutes. Or if you wish, you can repeat the entire record or any portion, at any time. A special Filter control eliminates surface noise from old records.

Now insert the Single-play Spindle—your Miracord XA-100 becomes a manual player. Reverse the spindle and the record will repeat indefinitely. No other changer brings you the wondrous Miracord versatility!

Other Features: No wow, no rumble • Ball bearing suspended turntable and tone arm • 4-Pole motor • White rubber matted turntable • Comes complete with leads and plug.

MIRAPHON XM-110 3-Speed Manual Player plso available.

See and hear the Miracord at your dealer Now! Or send for literature Dept. A-12

## AUDIOGERSH CORPORATION

23 PARK PLACE, NEW YORK 7, N. Y.

EXCLUSIVE DISTRIBUTORS IN THE U.S. FOR ELAC RECORD PLAYERS



# Listening quality is everything!

Excerpts from impartial Lab reports on the new Audax Hi-Q7 magnetic cartridge: A leading recording studio: "Because readings showed an amazing total lack of distortion, checktests were repeated 3 times." Consumer sheet: "Good frequency and transient response. Practically no high frequency distor-Low inter-

modulation distortion." Ideal as these reports are, they belong in the Lab. Listening quality is everything—and the new Audax Hi-Q7 has it to a degree not equalled by any other pickup. But—HEAR it yourself... there is no other way!



#### **NEW COMPASS-PIVOTED** ARM

Universally acknowledged as the most efficient arm-barring none. No restraint. No frontal oscillations. No springs. No fatigue. Highest tracing efficiency. Equipped for stylus-pressure adjustment. New adapter makes this superb Audax arm usable with practically all cartridges.



#### STYLUS-BALANCE

"... this really works ... " Canby

With the scales and gauges available heretofore, it has been impossible to check stylus-pressure closer than 2 or 3 grams—that is 50% off-correct. This means deformation of groove-walls, echoes, ghosts and other distortion. Stroboscope-like, STYLUS-BALANCE accurately indicates correctness or incorrectness of stylus-pressure. Precision-calibrated like a pharmacist's balance. Works with any arm or cartridge. Gold Finish. Net \$4.80 (add 25¢ if shipped from N. Y.)

FREE copy of \$1.00, 22-page, 1956 reference guide, "ELEC-TRONIC PHONO FACTS" at your dealers, or write us.

#### **AUDAK COMPANY**

500 Fifth Ave., dept. A, New York 36 Fine audio-electronic apparatus over 30 years
CIRCLE 46A The instrumentalists are distinguished, headed by that veteran of contemporary planism, Edward Steuermann.

Edward Steuermann.

The story-line? Aha! That's the big feature. The poems—originally in French, I gather—are straight out of the now-familiar fantastic period of extreme French modernism that hit most of the Western world just before the First War. This is but another, more Daliesque version of "Petrouchka," the puppet; this is Surrealism in its most flamboyant early manifestation, full of nightmare symbolism! No wonder it goes down easily for us today. There are even—if you listen with it in mind—numerous musical bits that are not too far removed from "Petrouchka" in its more violent moments.

too far removed from "Petrouchka" in its more violent moments.

A further interesting comparison is with William Walton's early "Facade," which now can be seen as perhaps derlying from the earlier work of such as Schoenberg. "Facade" is wholly British and at first utterly unlike the present work—but listen again; there, too, is a form of sprechsstimme, expertly practiced by the authoress of the words, Edith Sitwell and (in the most recent version) Peter Pears, both of whom recite the poetry as fast as they and (in the most recent version) Peter Pears, both of whom recite the poetry as fast as they can against the music. There, too, is the modern kind of symbolic, non-realist poetry, full of words and meanings that are so much nonsense to the immediate ear. (I never did figure out what Sitwell was talking about but I love the stuff.) There too, in Walton's music, is the same broken-up, fragmentary chamber orchestra accompaniment, dry, colorful, full of thin, wide leaps, Only the spirit is different—and that not so much, for there's a good deal of humor in "Pierrot" as well as in "Facade."

Schoenberg: Suite, Op. 29 (1926). Instr. Ensemble, Gunther Schuller.

Period SPL 705

A long-delayed mention of a worthy disc which might interestingly supplement the "Pierrot" preceding. It is played by seven instruments—violin, viola, cello, E-flat clarinet, clarinet, bass clarinet and piano, and the recording is satisfyingly hi-fi, which helps a lot in such music as this.

The Suite is one of the earlier of Schoenberg's true 12-tone works and, as no doubt has been said, carries the implications of "Pierrot" to a logical further systematization. All of which will not help to evaluate the sounds here inscribed! Tough music, doggedly uncompromising ("I already feel the opposition I shall have to overcome," said Schoenberg earlier), rhythmically persistent to a point of exasperation for the neophyte, full of those

I shall have to overcome," said Schoenberg earlier), rhythmically persistent to a point of exasperation for the neophyte, full of those squeaky, decadent little Viennese waltzes that return so frequently in the Viennese 12-tone tradition—the music will undoubtedly drive you nuts on first hearing.

But keep in mind that music which can so irritate you is strong music! Schoenberg was a strong man, musically looking for trouble, perfectly aware that he would be intensely disliked and ready to defy that dislike to the bitter end in the interests of his musical goal. We cannot avoid his personality—it would be foolish to deny it and, Indeed, his music would be false if it did not express him. (Even moderns are human.) But we may, even so, be in the presence here of a really great innovator and it's at least worthwhile having him around, so to speak, for future reference—in case our individual and collective taste changes. It will, you may be sure. Always has.

Honegger: A Christmas Cantata, M. Roux, bar., Eliz. Brasseur Choir, Petits Chanteurs de Versailles, Lamoureux Orch., Sacher.

Distler: The Christmas Story. Netherlands Madrigal and Motet Choir, Voorberg. Epic 4 LC 3153

Two interesting modern Christmas works. The Honegger, in the large-scale Swiss-French tradition, calls on the usual immense forces—including children's choir—that figure in his many Swiss-style festival works of this kind. ("King David," an early one, is the best known.)

Honegger is a big musical dramatist; the entire first section of this work is the an-

marantz

# power amplifier

40 WATTS "ULTRA-LINEAR"

Conservatively rated well below overload.



We are proud to present a Power Amplifier which gives such outstanding performance as to further enhance the reputation we have built with the Marantz Audio Consolette.

- . 20 WATT TRIODE OPERATION optional switch position
- . METERED INSTRUMENTATION built-in for circuit adjustments
- . OUTPUT TRANSFORMER with unusually fine characteristics
- . NEW TYPE 6CA7 OUTPUT TUBES
- · COMPONENTS selected for ruggedness and reliability
- · VARIABLE DAMPING

\$189

See your audio dealer or write for data sheet

### marantz company

44-15 VERNON BLVD. . LONG ISLAND CITY, N.Y.

CIRCLE 468

guished appeal of humanity, represented by the full forces involved, to the Saviour; the rest, fittingly, is the answer in the form of His coming, the Christmas story itself. The opening, almost inaudble, rises gradually to great climaxes over a pulsing march beat—a wonderful suggestion of the millions of humanity in torment. The pastoral Christmas story which follows makes rather lovely elaborations upon Christmas songs of numerous lands, superimposed upon one another. Among them you will hear "Lo, how a Rose," "Sleepers Awake" (Wachet auf) and, of course, "Silent Night." A splendid work this, of its supergrandiloquent type, and I found it very exciting to listen to.

The Distler, German from 1933, is wholly different but also very listenable. It is for unaccompanied voices with recitative solo, modelled directly on the "Christmas Story" of Heinrich Schuetz, 17th century German companied

modelled directly on the "Christmas Story" of Heinrich Schuetz, 17th century German com-poser, a work that has gained very consider-able favor over here in several recent record-ings. This is a sensitive, reticent, reserved evocation of the past, in skillful modern terms, and its composer, oppressed by the Nazis, (he later committed suicide) had an extra-ordinarily acute sense of pitch and melody for the voice. It took a towering musical talent promarny acute sense of pitch and melody for the voice. It took a towering musical talent, paradoxically, to write this perfectly pro-portioned example of extreme artistic limita-tion and we can only be sorry that his genius could not have opened out more naturally into a truly modern idiom. We have precious little

real choral music today.

Epic has made the mistake (perhaps budgetary) of not including printed texts for either of these works.

Britten: Saint Nicholas (Cantata), Op. 42. Peter Pears, tenor, D. Hemmings, boy soprano, Aldeburgh Festival Orch. and Choir, Britten.

London LL 1254

The title is a bit misleading—this is about Saint Nicholas himself who wasn't always the Santa Claus he now seems to be. Principal story about him has to do with the three little boys who were pickled by the butcher (during a famine) and served up to Sant N. and friends, whereupon he restored them to life and returned them to their anxious families. This is a really lovely work, though not all of an even goodness, which seems to be characteristically Britten. Superb choral parts, appealing music for boys' choir, for girls' choir (a new distinction of tone color I don't remember hearing featured before), for boy solo—and for the superbly authoritative tenor of Peter Pears, who has sung most of Britten's solo—and for the superbly authoritative tenor of Peter Pears, who has sung most of Britten's music and for whom most of its tenor parts were clearly written. Here is the best of the British tradition for vocal music as projected by the finest talent in the field today, and there's not a thing difficult about it, though it rises to greatness, I'd say, in many spots.

Britten: Winter Words, Op. 52; Seven Sonnets of Michelangelo, Op. 22. Peter Pears, tenor, B. Britten, pf.

London LL 1204

Here are the two again, composer and performer, and this makes a fine supplement to the above, if you want to add a bit. The Hardy texts are wonderfully set and easily understandable in spite of no printed "libretto"; the Italian words are much too much for me without printed aid. (I keep looking inside the folder, hoping a leaflet of texts will fall out—but no.) fall out-but no.)

#### 3. OLD CURIOSITY SHOP

Stravinsky: Symphony #1 (1906-07). Vienna Orchestral Soc., F. Charles Adler. Unicorn UNLP 1006

For anybody who knows Stravinsky beyond the Fire Bird—here's an oddity. The music is his first big student work done, most expertly, under the tutelage of old Rimsky-Korsakoff. It recks of everybody of the time, Rimsky included (also bits of any Russian you can mention from Glinka to Tchaikowsky and Borodin, plus plenty of Liszt, Wagner,

# Save Money

**BUILD YOUR OWN** 

get custom quality at low cost in **ALLIED'S own KNIGHT** amplifier kits

Allied's KNIGHT Kits give you the last word in Hi-Fi design and value...and they're easy to build from crystal-clear manuals featuring exclusive "Step-and-Chek" assembly, "King-Size" diagrams and 
"Spotlight Pictorials." Save money—get true Hi-Fi quality with these KNIGHT Kits.

Model S-750

# NEW KNIGHT 20-WATT HI-FI AMPLIFIER KIT

Rasy to build for professional results in your own fine home music system. Features wide frequency response, ± 1 db, 20 to 20,000 cps; full 20 watts output using pushpull 6L6's; built-in preamp; separate bass and treble tone controls; compensation positions for 78 and LP records. Distortion, 1% at 20 watts. Hum and noise level: Tuner input, 90 db below 20 watts; magnetic phono, 72 db below 20 watts. Sensitivity: Tuner input, 0.6 volt for 20 watts output; magnetic phono, .007 volt. 4 inputs: Magnetic phono, tuner, microphone, and crystal phono or recorder. Controls: Bass, On-Off-Treble, Volume, Selector. Speaker outputs: 4, 8, 16 and 500 ohms. Complete with all parts, tubes (12AX7, 2-12AU7, 2-6L6G, 5V4), punched chassis and instructions. Shpg. wt., 23 lbs.

Model S-750, Knight 20-Watt Hi-Fi Amplifler Kit. Only \$34.75





Model S-234

# KNIGHT 10-WATT HIGH FIDELITY AMPLIFIER KIT

A "best buy" Hi-Fi amplifier remarkable for wide response, low distortion and smooth reproduction—extremely easy to assemble. Output is adequate for any home installation. Frequency response, ± 1 db, 30 to 20,000 cps at 10 watts. Harmonic distortion, less than 0.5% at 10 watts. Intermodulation distortion, less than 1.5% at 10 watts. Intermodulation distortion, less than 1.5% at 10 watts. Push-pull output. Input for crystal phono or tuner. Controls: On-Off-Volume, Bass, Treble. Matches 8 ohm speakers. Complete with all parts, tubes (2-6SN7GT, 526FG, 573GT), blue-wrinkle finish chassis (punched 2-6V6GT, 573GT), blue-wrinkle finish chassis (punched accommodate preamp kit listed below). Wt., 14 lbs.

Model S-234, Knight 10-Watt Hi-Fi Amplifler Kit. Only \$20.95 Model S-235. Preamp Kit for wiring into above. Only...\$2.75

ALLIED RADIO ORDER FROM America's Hi-Fi Center

100 N. Western Ave., Chicago 80, Illinois

#### SEND FOR FREE 100-PAGE ALLIED HI-FI CATALOG

Reserve your copy of this Cutalog devated exclusively to Hi-Fi, includes invaluable information on how to select Hi-Fi Systems and components at lowest cost; offers the world's largest selection of Hi-Fi equipment. Now on the press-reserve your FREE copy today.

| Please ship the follow   | ve., Chicago 80, III.    |               |
|--|--------------------------|---------------|
|  | ☐ Model 5-234.           | ☐ Model 5-235 |
| Check,   | Money Order for \$       | enclosed.     |
| TO Condition to the same of  | w 100-Page Hi-Fi Catalog |               |
| ☐ Sena me your ne  | A 100-tage mitt carried  |               |
| The state of the s | w 100-rage mirri calalog |               |
| The state of the s |                          |               |



Centralab's NEW Fastatch® Senior Compentrol® Kit

## PUTS MORE TWEET IN YOUR TWEETER.

## more woof in your woofer

How do you titillate your tympanum? With tones true but tempered? Or do you show no pity for the plaster and want 'em true but thunderous?

Either way, Centralab's new Fastatch Senior Compentrol Kit you can assemble the ultimate in a compensated control, to improve the tonal performance of your hi-fi amplifier or pre-amplifier.

#### You can get any shaft-length you want. It's a SNAP to do It:



Snap front unit . . . (with shaft cut to length) To rear unit . . . (with shaft cut to length) Add the knobs . . .
— and there's your compensated control

A special Printed Electronic Circuit\*, pre-wired to the rear unit, automatically bolsters frequencies otherwise often lost. Two additional high-boost plates are included in the kit, in case your taste demands even further emphasis of the highs.

If you like to tinker, ask your Centralab distributor for a Centralab C2-200 kit. If you're not a do-it-yourselfer, ask your service man to install a Fastatch Senior Compentrol for you.

\*Trademark



Scriabine and so on.) A big, long, colorful work and you can fool your friends and relations no end with it. Who'd a thunk . . . .

Elgar: Enigma Variations: Cockaigne Overture; Serenade for Strings. Royal Philharmonic, Beecham.

#### Columbia ML 5031

A convenient tuneful and authoritative collection, placing the "Enigma" along with Elgar's two other best known works (not counting "Pomp & Circumstance"). The distant recording emphasizes, somehow, the modestly derivitive Romanticism of this ultra-British musician. His is sweet, lyric, honestly appealing music but it runs to milk toast much of the time.

Chabrier: Une Education Manguée (operetta). Christiane Castelli, Caudine Collart, sops., Xavier Depraz, bass, Orch. Symph. de Paris, Bruck.

#### Vanguard VRS 460

Not too late to try this highly amusing little comic opera, pseudo-18th century, three characters and a small orchestra, which makes lovely fun of two innocent newlyweds in a lovely fun of two innocent newlyweds in a time-immemorial way. One soprano, 18th c. style, is young hubby, the other is wife; the basso is the school teacher who doesn't seem to have taught them the right facts of life. (Too much Latin, not enough s-x.) Complete libretto; excellent French singing makes things asky to follow: things easy to follow.

#### Chopin: Waltzes. Artur Rubinstein, piano. RCA Victor LM 1892

Here's another in Rubinstein's felicitous new series of solo recordings, in most of which he seems to have returned to a less powerhouse, less "concert tour," more musical kind of playing, almost as though, having reached the top in concert billing, toured the world and toured it again, he has come to feel that, after all, real musical expression is the end of a life such as his, even after and beyond the ultimate in fame,

of a life such as his, even after and beyond the ultimate in fame.

The waltzes are crisply played, for the most part beautifully too and with a fine close-up look, for us, at a prodigeous technique. It is not surprising to find that the less familiar waltzes are the most expressive, the war horses tending towards a bit of the old Rubinstein concert flashiness. Still in all, a fine job and worth anybody's attention. Lovely cover, too. Degas.

Bach Organ Recital (Prelude and Fugue in E Mi., Fantasia in G, Passacaglia and Fugue in C Mi.). Anton Nowakowski, Organ of the Klosterkirche an Soro, Denmark.

#### Telefunken LGM 65030 (10")

The superb Danish organ sings out like a Strad and is the main feature, along with Bach, of this little disc. What rich, exquisitely balanced sounds came out of the old "Baroque" school of organ building! The organist here is of the modern persuasion, tending towards rapid, fairly rigid tempi but choosing his organ color with skill and good contrast. His Passacalia, makes an interesting comparison Passacaglia makes an interesting comparison with the slower, more stately and architec-tural version by Schweitzer in his recent Columbia album.

Haydn: Symphonies #88, #101 ("Clock"). Vienna Philharmonic, Munch-

#### London LL 1199

This is an excellent "Clock" where so many performances are routine or even patronizing. Munchinger in Stuttgart (see Mozart Violin Concerti) is one thing and Munchinger in Vienna another, evidently, for there is no more than a slight Viennese softness here to diminish the brilliance of these Haydn scores, and that could well be attributed to the Vienese musicians themselves, Tempi are a bit slower than the usual whirlwind symphonic versions we hear hereabouts, and the music is the better for it. the better for it.

# **TUBELESS** AUDIO COMPENSATION

only 14 db insertion loss!

The Model 4201 Program Equalizer has been developed to provide utmost versatility for the compensation of sound recording and broadcast channels. High and low frequencies may be boosted or attenuated while the program is in progress with negligible effect on volume levels. It may be switched in or out instantaneously to permit compensation at predetermined portions of the program. This feature is especially useful in tape dubbing



Model 4201, Program Equalizer

#### FEATURES:

Equalization and attenuation in accurately calibrated 2 db. steps at 40, 100, 3000, 4000 and 10,000 cycles.

Insertion Loss: Fixed at 14 db. with switch "in" or "out."

Impedance: 500/600 ohms.

Low Hum Pickup: May be used in moderately low-level channels.

Send for Bulletin E for complete data Net Price \$195.00 F.O.B. North Hollywood

Model 4201 Program Equalizer is also available for the custom builder in kit form with complete wiring instructions. Send for Bulletin TB-4.

> Representatives in Principal Cities



Subsidiary of International Resistance Company 11423 VANOWEN STREET NORTH HOLLYWOOD 3. CALIF.

CIRCLE 48B

Both sides have the same shiny, steely re-corded brilliance, the strings close-up, overall liveness ultra-realistic.

Bartok: Violin Concerto; Sonta for Unaccompanied Violin. lvry Gitlis; Pro Musica (Vienna), Horenstein.

Among a number of recent Bartok recordings this is the only one I would recommend for general-interest listening. Two big, late works, and Gitlis strikes me as extraordinarily nusical in his playing of them. The Concerto will make a good addition to any collection that already includes the now-familiar Concerto for Orchestra; this is almost as easily accessible though an outwardly complicated fiddle part requires a bit more aural penetration. Exciting orchestral playing from Horenstein.

stein.

The solo sonata, for violin alone, is nominally the kind of thing most people steer away from. In another recording than this I would agree; but Gittis makes such potent and musical sense out of the work I suspect many general music lovers will, after a few tries, discover to their annazement that they like it. It's a big, rewarding work, solo or no. Fine fiddle recording, but in the concerto the violin is pretty close, the orchestra at some distance. Not an ideal balance.

## 4. REPERTORY FOR THE XMAS

Bruckner: Symphony #1. Vienna Orchestral Soc., Adler.

Unicorn UNLA 1015

My Scout #2 says this is an excellent per-formance, bringing out a "youthful sweet-ness," especially in the first two movements; the last part gets pretty noisy. Good record-

Bruckner: Symphony #7; Overture in G minor. Vienna Symphony, Hague Philharmonic, van Otterloo.

Epic SC 6006 (2)

Scout #1 feels that this one isn't up to the competition from another Dutchman, van competition from another Dutchman, van Beinum with the Amsterdam Concertgebouw, on London. (That was before Epic signed up the Concertebouw, I guess.) He thinks this new version is "paced a bit too deliberately." (If so, it must be awfully, awfully long.) He likes the G minor Overture better, with van Otterlog, own home orchestra. Otterloo's own home orchestra.

Brahms: Violin Concerto. Heifetz; Chicago Symphony, Reiner.

RCA Victor LM 1903

For all-around values, this is the peer of all LP recordings to date of the work, says Scout #1, and I can add that this one combines RCA's notable values uniquely—the superb Reiner series, the equally superb Heifetz series, going back many years, and the best of the New Orthophonic recording technique for super hi-fi. Highly recommended.


Tchaikovsky: Symphony #5. Pittsburgh Symphony, Steinberg.

Capital P 8325

Seems a bit controversial, this one. "Clear, clean and beautifully disciplined," says Scout #1. but he feels, a lifeless, unexciting perform-

ance.
You may interpret that as meaning that here is one of those modern-style, updated playthings which avoids the lushness of the Old School conductors—and perhaps thereby also avoids the intention of the music itself, which comes from a pretty lush period, after all. No final decision can be made on such a performance; if you like your Tchaikovsky clean and held back, if you abhor the old-fashioned, all-out tearing of hair, then you'll likely enjoy the Steinberg version, which without any doubt at all is authoritative and of a out any doubt at all is authoritative and of a high order, in its category.

Tchaikovsky: Piano Concerto #1. Conrad



# First in Versatility!

Master Audio Control

SERIES 80-C

T TOOK FISHER to improve on FISHER. When we introduced our Model 50-C Master Audio Control three years ago it was immediately acclaimed the finest instrument of its type. Like its renowned counterpart, the new FISHER Master Audio Control, Model 80-C, represents another milestone in engineering excellence, ease and flexibility of use, and workmanship of a quality normally encountered only in broadcast station equipment . . . these are its outstanding characteristics. It took FISHER to improve on FISHER. Chassis Only, \$99.50 · Mahogany or Blonde Cabinet, \$9.95

#### Remarkable Features of THE FISHER 80-C

Professional, lever-type equalization for all current recording characteristics. • Seven inputs, including two Phono, Mic and Tape. • Two cathode-follower outputs. • Complete mixing and Jading on two, three, four or five channels. • Bass and Treble Tone Controls of the variable-crossover feedback type. • Accurately calibrated Loudness Balance Control. • Self-powered. • Magnetically shielded and potted transformer. • DC on all filaments; achieves hum level that is inaudible under any conditions. • Inherent hum non-measurable. (On Phono, 72 db below output on 10 mv input signal; better than 85 db below 2v output on high-level channels.) • IM and harmonic distortion: non-measurable. • Frequency response; uniform, 10 to 100,000 cycles. • Separate equalization and amplification directly from tape playback head. • Four dual-purpose tubes, all shielded and shock-mounted. • Separate, high-gain microphone preamplifier. • Push-Button Channel-Selectors with individual indicator lights and simultaneous AC On-Off switching on two channels (for tuner, TV, etc.) • Master Volume Control plus 5 independent Level Controls on front panel. • 11 Controls plus 5 push-buttons. • Three auxiliary AC receptacles. size: Chassis, 12½ x x x x 4½ night. Shipping weight, 10 pounds.

Prices Slightly Higher West of the Rockies Prices Slightly Higher West of the Rockies

WRITE TODAY FOR COMPLETE SPECIFICATIONS

FISHER RADIO CORP. . 21-29 44th DRIVE . L. I. CITY 1, N. Y. 

If you're a high-fidelity fan, then you undoubtedly suffer from the B-T Blues.

You want to hear a record as it was originally recorded . . . so you set the equalization control on your amplifier to the curve at which the record was made . . . and then you're stuck! The record doesn't sound quite right to you, because the acoustics of your room are different from those of the studio, or perhaps your individual taste requires a little less highs-or a little more lows.

Now you have to adjust the bass and treble controls to get the kind of reproduction you want, and, because they're not calibrated, you have to readjust them every time you play the same record — that's the B-T Blues.

The new Munston "10," with 'Dynamic B-T' (Bass-Treble), does away with the B-T Blues! Dynamic B-T gives you separate turnover and rolloff settings distinctly marked on the bass and treble controls, respectively, for all of the latest equalization curves. Both controls are also completely calibrated through their entire range, so that if it is necessary to adjust the controls after the equalization setting has been made, it is a simple matter to note on the record the exact setting of the controls which pleases you best, for future reference.

## munston

10-WATT AMPLIFIER WITH BUILT-IN PREAMP \$7950



See the new Munston "10" at your local Hi-Fi dealer's, or write for complete information.

MUNSTON MANUFACTURING, INC. Beech Street, Islip, L.I., N.Y.

Hansen; RIAS Symphony, Sawallisch. Remington R-199-197

Got to keep your eyes on Remington, Every got to keep your eyes on kemington. Every so often this low-priced label brings out a disc to compete with any in musical value, if not in big-name allure. Scout #1 is enthusiastic about this, likes the big-sound, grand-manner plano as well as the complementary orchestra. Good sound, too.

Strauss: Till Eulenspiegel; Death and Transfiguration, NBC Symphony, Toscanini.

RCA Victor LM 1891

Scout #2 likes the Toscanini fireworks—the "snazz"—that go into "Till Eulenspiegel," making it a tour de force of orchestral display, which does it no harm. He thinks that "Death and Transfiguration" has interesting values here, bringing out that late-German sick-to-death quality that is probably its most important expression. (It would take an Italian conductor to do that!) But he feels that the old Toscanini dramatics, highlighting everything, subtly exaggerating each effect, leads to the same intensity all the way through and thus; paradoxically, to a kind of monotonous tour de force effect that merely highlights the weaknesses of the music, losing the solid values in the gorgeous playing. Gorgeous—but nothing more. Hi-fi stuff, of course.

Beethoven: Symphony #1; "Jena" Symphony. Warwick Symphony; Janssen Symph. of L. A., Janssen.

RCA Camden CAL 241

Scout #2 has a mild fit over the very early "Jena" symphony, saying how much he enjoys hearing Beethoven "all dewy-eyed and Haydnish," for which fine phrase I must commend Scout #2! He doesn't have my slightly disturbing memory that the "Jena" is not entrely clear as to authorship and, just maybe, isn't by Beethoven at all. No matter (and I won't bother to look it up); the music stands on its own and is charming, "dewy and Haydnish," whoever may have written it.

The First Symphony, he feels, is exaggeratedly rough and boisterous, as the Warwick Symphony (wonder what orchestra that might be . . .) plays it. I add that the First does, in truth, have much of the later Beethoven in it, but should never be played pretentiously on that account—nor should any Beethoven, for that matter. I'd recommend this reissue for the "Jena", with the First thrown in as perhaps, an interesting contrast to other interpretations. Scout #2 has a mild fit over the very early

terpretations.

Beethoven: Symphony #5; Fidelio Overture. Vienna Philharmonic, Furtwängler.

One of the final His Master's Voice RCA One of the final His Master's Voice RCA releases of last season, this brings an old-line performance of impressive dimensions that will probably annoy many listeners. Furtwängler played his Romantic music (Including Beethoven) very slowly and with much monumentality; his is of the sort that seems draggy mentality; his is of the sort that seems draggy while you listen, then becomes overwhelmingly powerful—after it is over. That is, of course, typical of 19th century procedure in composing as well as conducting—take a Wagner opera, for instance—and so may be considered more than usually authentic, in spite of our present-day streamlined tastes.

On the basis of Scout #1's report I'd say this would be well worth having if you like to study 'the great interpretative traditions.

Recording is not of the super-hi-d sort though

Recording is not of the super-hi-fl sort, though musically adequate.

Verdi: Rigoletto (Concert Version). Soloists, Chorus, Netherlands Philh. Orch. Goehr.

Mus. Masterpiece MMS 111 (2 10") (Mail order)

Budget mail order opera (also, I gather, issued through the affiliated Opera Society), this one is reported by Scout #1 as excellent in over-all concept, "vibrantly accented and neatly phrased." Individually the soloists are

CIRCLE 50B

# Completely New!



Inventor of Famous Ultra-Linear Circuit! The DYNAKIT Mark II is a complete 50 watt power amplifier kit in ultra-compact form, utilizing a new circuit to increase quality and education of DYNAKI A-43-0 output transformer to achieve superior performance.

The physical and electronic arrangement of the Mark II is such that it can be easily and simply assembled by the novice, without bugs. Specified performance is assured.

Specifications:

Specifications:

Power Output: 50 watts continuous rating; Distortion: 1% at max power, less than 1% harmonic distortion at any frequency 20 cps to 20 kc within 1 db of maximum; Response: Plus or minus 5 db to 6 cps to 60 kc, Plus or minus 1 db 20 cps to 20 kc; Square Wave Response: Essentially undistorted 20 cps to 20 kc; Sequire Wave Response: Essentially undistorted 20 cps to 20 kc; Sequire Wave Response: Essentially undistorted 20 cps to 20 kc; Sequire Wave Response: Essentially undistorted 20 cps to 20 kc; Sequire Wave Response: Essentially undistorted 20 cps to 20 kc; Sequire Wave Response: 5; Output Impedances: 8 and 16 ohms; Tubes: 6CA7 EL-34 (2) (6550's can also be used) GANE, 5U4GE; Size: 9"x9"x6%" blgb. (2) (6550's can also 9" x 9" x 6 % bigh. 69.75



principle (patents pend-ing). These transformers use advanced pulse tech-

use advanced pulse techniques to insure superior square wave performance and undistorted reproduction of transients. Dynaco transformers handle full rated power over the entire audio spectrum from 20 cps to 20 kc, without sharp rise in distortion at transformers. Conservatively rated and guaranteed to bandle double nominal power from 30 cps to 15 kc without loss of performance capabilities.

Specifications:

Response: Plus or minus 1 db 0 cps to 60 kc; Power Curve: Within 1 db 20 cps to 20 kc; Square Wave Response: No ringing or disto-tion from 20 cps to 20 kc; Permissible Feedback: 30 db.

MODELS

A-410 10 wt-6V6, 6AQ5, EL-84\* \$14.95 A-420 25 wt-KT-66, 5881, 807\* 19.95 A-430 50 wt-6550, 6CA7/EL-34\* 29.95 A-440 100 wt-6550, 6CA7/EL-34\*\* 39.95

\* tapped primary

\*\* tertiary winding screen or cathode

709 Arch Street, Phila. 6, Pa.

| Please ship me the follo                          | wing:                            |
|---|----------------------------------|
|   |                                  |
| Dynakit Mark II @ A-410 @ \$14.95 A-430 @ \$29.95 | A-420 @ \$19.9<br>A-440 @ \$39.9 |
| □ A-430 @ \$29.95                                 |                                  |
| Check or Money<br>Shipping charges,               | express collect                  |
| Name  |                                  |
| Address   |                                  |
| City Zone   | State                            |

so-so on the average but are carried along to good things by the excellence of the whole. That, I should say, has been the really important virtue of MMS opera so far and I myself am much impressed by what has been done with intelligence and imagination, though the solos may be less than stellar. The Mozart "Seraglio" on this label, which I heard recently, was excellent and in the very same manner—i. e.—a fine, rightly styled, humorous performance that carried along with it to success a couple of soloists who could have been really bad—without such inspired direction. This is recommended as good competition to the fanciest versions on regular LP.

Berlioz: Symphonie Fantastique. Boston Symphony, Munch.

RCA Victor LM 1900

This one, brand new, has been widely hailed and our Scout #1 went along and liked it, though he felt that RCA's earlier Monteux-San Francisco version (78's, I think) had a bit more warmth and plasticity. Out of curi oslty I tried it. Maybe so . . but this version just doesn't come up to the ancient one I'm speaking of. More polish, plenty of sheen, super-hi-fi; but the highly personal electricity isn't there. Not for my ear.

### SOUND SYSTEM

(from page 26)

keeps low-frequency noise called "rumble" out of the final sound.

The groove variations are sensed by the needle, or stylus, which in highquality systems is jewel tipped; it is made of sapphire, or much preferably, diamond. The needle must have an unmarred, smooth surfaced, hard tip, normally of spherical shape. It must also be designed so that it does not bend, but faithfully communicates the exact groove modulations to the generating mechanism of the pickup.

The pickup is an electric generator (usually either of the piezo-electric, variable reluctance, or moving-coil type) whose function is to translate the mechanical vibrations of the needle into electrical oscillations of the same wave forms. It must do this with minimum distortion of the wave form, and must not allow resonances of its own to influence its output voltage significantly. It is also an advantage for the pickup to impose as little work as possible on the needle. The greater the force required for the groove to displace the needle from side to side (the less the lateral compliance of the pickup) the greater the vertical bearing force of the needle on the record will have to be to maintain proper and constant stylusgroove contact, and the greater the wear of both record and needle.

The tone arm holds the pickup in place over the groove, and must provide sufficient freedom of motion so that the pressure of the groove walls alone can make the needle move across the record, following the recorded spiral. The tone arm must hold the pickup approximately tangent to the groove being played, must provide the proper vertical force for



# Rauland

"GOLDEN SERIES"

#### HIGH FIDELITY

Custom Quality Hi-Fi Companents



Sensibly Priced for Everyone



Golden Star AM-FM TUNER

Provides exceptional AM-FM reception, true high fidelity realism with "space-saver" convenience and beauty at remarkably low cost. FM response, ± 0.5 db, 20 to 20,000 cycles; AM, ± 4 db, 20 to 5,000 cycles. Sensitivity: FM—5 microvolts for 20 db of quieting: AM—20 microvolts for 1 volt output. Includes AFC, drift-compensated circuits, FM di-pole antenna, AM ferrite loop, etc. Only 3½" high. Ideal for use with amplifier below.



Golden Chief 12-WATT
HIGH FIDELITY AMPLIFIER

True hi-fi performance at moderate cost. Full 12 watts output; response, ± 0.5 db, 20 to 20,000 cps. Features 5 inputs; separate bass, treble controls; equalization for EUR, ffrr, R1AA, Quiet; variable damping control, choice of volume control or loudness control. In compact cabinet, only 3½" high.

#### BEAUTIFUL "SPACE SAVER" DESIGN

RAULAND matching Hi-Fi
units are decorator-styled in
handsome charcoal black with
marbleired gold finish, control
panels in soft brushed brass. Designed to fli anywhere—no cobinets required. (Extension shafts
available for behind-panel
mount.)





Hear these RAULAND units at your Hi-Fi dealer, or write for details

RAULAND-BORG CORPORATION
3515 W. Addison St., Dept. G, Chicago 18, III.
CIRCLE 52A

the pickup, must not allow its own resonant behavior to influence the system, and must not generate other lateral forces of its own (either "side-thrust", usually in towards the record, or lateral resistance due to binding friction at the pivot. When the pivot resistance is in the form of viscous damping, however, the two above mentioned forces can be balanced against each other).

The electrical output of one type of pickup, the piezo-electric, is usually fed directly to the amplifier. It is of the order of ½ volt or more, and is a fairly accurate replica of the recorded sound. This is so because the characteristic frequency response of the pickup is more or less the inverse image of the frequency characteristics "built in" to the record. (This last subject will be taken up in detail later.)

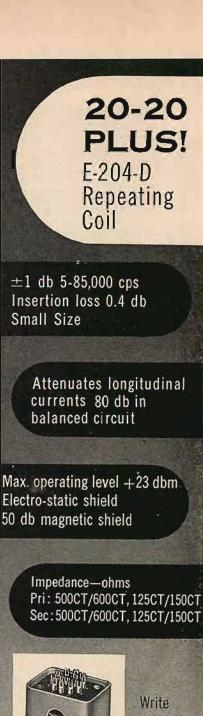
The reluctance and moving-coil pickups, however, produce a much smaller amount of electrical energy. The output voltage of these pickups (which are classed together as magnetic types) runs well under one-tenth of a volt, and may be as low as a few hundredths of a volt. Furthermore the characteristic frequency response of the magnetic pickup does not compensate for the way in which the frequency characteristics of the recorded sound has been doctored. Therefore the pickup output must be passed through a preamplifier before it enters the amplifier proper.

#### **Amplifiers**

The preamplifier may be mounted on a separate chassis, on a chassis with the main amplifier control sections (volume and tone controls), or on the same chassis as the main amplifier. In any case its functions are to increase the output voltage of the pickup, and to compensate accurately for the frequency characteristics of the record so that the sound is not deficient in bass and heavy in the treble. Since different record companies have made records with different characteristics the preamplifier often allows the operator to choose between several types of frequency compensation, each of which is appropriate for records of particular companies. The need for such control, which is called variable record equalization, may disappear in the future with increasing standardization of recording technique.

The control section of the amplifier allows the operator to regulate the volume, and, in most cases, to either accentuate or attenuate ("boost" or "cut") the bass and treble portions of the reproduced sound independently. The primary function of tone control is to compensate for deficiencies in associated equipment or program material, and to compensate for acoustical conditions of the room in which the music is heard.

The main amplifier receives the elec-

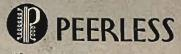




today for the Peerless Catalog

Dimensions, In. 1½ x 2 x 3¼

Weight, Lb.



**Electrical Products** 

A DIVISION OF



9356 Santa Monica Blvd., Beverly Hills, Calif. 161 Sixth Avenue, New York 13, New York

CIRCLE 523

trical signal as it is finally shaped, and releases another signal, ideally identical in all respects except power. The power amplification may be tens of millions of times, from a fraction of a microwatt (one millionth of a watt) to dozens of watts.

Although the demands on the amplifier are very great, and although it appears to be the most complicated of the system components, it is the least imperfect of these components. The percentages of harmonic and intermodulation distortion, the irregularities of frequency response, and the extraneous noise introduced by an amplifier built according to the best current design practices, and without regard for cost, are such that they are not limiting factors in the fidelity of the reproduced sound. Amplifier designers are now seeking to extend the control of the amplifier to help regulate deficiencies in associated equipment (for example: disc recorders are used which work in conjunction with a "feedback" electronic circuit), and of course have ample room for advance in the field of reducing cost without sacrifice of quality.

#### Loudspeaker

The final component of the sound system is the loudspeaker system, which consists of the speaker mechanism itself and the speaker enclosure. The loudspeaker converts the alternating electrical output of the amplifier into mechanical vibrations of a cone or diaphragm. But the cone vibrating by itself cannot, for reasons that will be discussed further on, produce adequate bass energy. It must be mounted in an enclosure or baffle of some sort, which gives the vibrating surface the "bite" of air that it needs to radiate low-frequency sound.

The speaker and its enclosure, like the amplifier, should introduce as little distortion and frequency irregularity into the signal as possible. Typical speaker deficiencies are irregular frequency response, poor transient response (hangover), and harmonic and intermodulation distortion.

Two other components are shown in Fig. 4-3. The tuner is a device which converts AM or FM radio signals to audio signals that can be handled by the audio amplifier; the tape transport mechanism, with its associated preamplifier, provides a signal of the same nature as that coming from the tuner or phonograph pickup.

The system of sound reproducing components is often referred to as a "chain" of components. This term is very appropriate: the fidelity of the chain cannot be greater than that of its weakest link. The futility of concentrating on the perfection of one component, while disregarding any of the others, should be obvious.



Also Available: DUAL Automatic Record Player, No. 280.

Write for Specifications and Name of Nearest Distributor

Unusually compact design.

# UNITED AUDIO PRODUCTS

Div. of United Optical Mfg. Corp. 202 East 19th Street, N. Y. 3, N. Y.




Sets Down, Locks Firmly

14-Motor Shuts Off


# NEW PRODUCTS

e Presto Tape Recorder. Intended especially for the growing market for high-fidelity equipment in the home, the new Presto two-speed tape recorder embodies many design features of Presto professional models. Designated as Type SR-27, the unit consists of a tape-transport mechanism and a 10-watt amplifier, each supplied in a separate carrying case. The SR-27 transport mechanism employs three motors, one of the hysteresis synchronous type for capstan drive, and two of the standard induction type for driving supply and takeup spools. Three separate magnetic heads are used to record, erase, and play back tape on standard 7-in. reels at 7.5 and 15 ips. Specifically



designed brakes are self-adjusting and self-aligning. The A-920B amplifier contains preamplifiers for microphone and playback, power supply, and two small speakers for low-level listening or monitoring. Microphone inputs of 50 or 250 ohms and a bridging input are provided. Although intended primarily for home use, the SR-27 will produce recordings which conform to NARTB specifications. When operated at 15 ips the unit has a frequency response up to 15,000 cps, signal-to-noise ratio is better than 50 db, and flutter is approximately 0.15 per cent RMS. Further information is available from Presto Recording Corporation, P. O. Box 500, Paramus, N. J.

• Audio Prequency Wave Analyzer. Designed strictly for professional application, the Type FNA Wave Analyzer is one of the most elaborate instruments of its kind ever to be introduced to the American market. Its function is to separate a complex waveform into its spectrum components and to measure and/or record the amplitude of each frequency. The unit is outstanding for its extreme selectivity and very steep transition of the attenuation characteristic between pass band and stop band. A broadband facility permits rapid checks to be made with reduced discrimination. Inherent distortion of the



FNA is exceptionally low, permitting accurate measurement of low-distortion communication systems or high-quality audio components. Frequency range is 30 to 20,000 cps and sensitivity range is 1 microvolt to 100 volts. Response is logarithmic or linear, with a five-inch-wide easily read chart permitting accurate measurements of vibration rates at individual frequencies. A highly-detailed catalog sheet on this instrument is available from the Instrument Division. Federal Telephone and Radio Company, Clifton, N. J. D-9

• Heathkit Hi-Pi Tuner Kit. Impressive circuit improvements and attractive physical design are featured in the new Heathkit Model FM-3 FM tuner kit, which matches in color, styling, and size the Heathkit Model WA-P2 preamplifier. A self-powered unit, the FM-3 incorporates automatic gain control, a highly stabilized oscillator, and a tube line-up which af-



fords excellent gain. I-F and ratio transformers are pre-aligned as is the frontend tuning unit, which is also pre-assembled. The kit is supplied with full wiring instructions, including picture diagrams, which make construction easy for even the most uninitiated novice. Further information will be mailed on request to The Heath Company, Benton Harbor, Mich.

• Audax-Garrard Adapter. Users of both Audax cartridges and Garrard record players will find interest in the new plugin adapter which permits instant connection of any Audax cartridge to any Garrard changer or single-playing turntable. Designed primarily for the Garrard Model RC-80 and RC-90 record changers, and for




the Model "T" turntable, the Audax adapter is precision-made to maintain the correct stylus-to-groove alignment. No soldering or wire handling is required for installation. The Audak Company, 500 Fifth Ave., New York 36, N. Y. D-11

• Harmon-Kardon Ten-Watt Amplifier. Employing printed circuits throughout, the new Harmon-Kardon Model PC-200 amplifier, although low in price, contains many features normally found in amplifiers considerably more expensive. Known as the "Prelude," the amplifier incorporates a dip-soldered copper-clad laminated phenolic board which is used for all wiring, yet is so arranged that mechanical disassembly can be accomplished whenever necessary. The Prelude incorporates




a versatile preamplifier with inputs for phono and tuner, also a tape input which provides correct equalization for tape recorder heads. Full record equalization with separate roll-off and turnover controls, a 4-position loudness contour control, bass and treble controls, and a rumble filter, are all standard features. The amplifier is handsomely styled in burnished copper and satin black. **D-12** 

e Pickering Magnetic Cartridge. Among its design features the "Fluxvalve," the new wide-range pickup recently introduced by Pickering & Company, Inc., Oceanside, N. Y., includes a new type of stylus which has extremely high compilance, making it exceptionally well-suited for low tracking force in the range of two to five grams. The vibratory mass has been reduced to such a degree that pickup response is virtually flat at 30,000 cps on ordinary vinyl. A turnover-type cartridge with easily replaceable styli, the Fluxvalve is so designed that it meets the



demands of all presently envisioned developments in the field of recording, including records which call for less than 1-mil stylus radius. Electrical characteristics of the cartridge include frequency response flat to well beyond 20,000 cps, negligible intermodulation, and output of 25 millivolts at a normal recording level. Output impedance is medium, requiring a termination of 47,000 chms. The entire magnetic circuit, including the magnetic gap, is completely encapsulated in plastic. The unit is supplied with a mounting clip which adapts it to all standard arms, and also acts as the bearing for the turnover action.

• Antomatic Record Changer. There is hardly any feature to be desired which is not incorporated in the new Dual Three-Speed Changer. Manufactured in the Black Forest region of Germany and distributed in this country by United Audio Products Division of United Optical Mfg. Corp., 202 E. 19th St., New York 3, N. Y., the Dual intermixes records ranging in size from



7 to 12 ins. A pause switch makes possible intermissions of one to four minutes between records. Pause duration, as well as speed of the change cycle, is entirely independent of turntable speed setting. Unique is the changer's automatic glide mechanism which works as follows: after the start button is pressed, the tone arm moves toward the center of the turntable, sets down on a feeler and moves gently to the edge of the record. Upon touching the edge of the record, the feeler retracts and exposes the stylus which sets down in the run-in groove. Wow and rumble of the Dual are reduced to a practical minimum. After the last record has been played, the tone arm returns to a locked position and the motor is shut off. Additional specifications will be mailed on request.

# HARUEY the House of Audio



## ISHER

Series 80

#### FM-AM TUNERS

1.5 microvolt sensitivity for 20 db

1.5 microvolt sensitivity for 20 db quieting. Separate tuning meters and separate FM and AM front ends, campletely shielded and shock mounted. 72-ohm, plus exclusive, balanced 300-ohm antenna inputs for increased signal-to-noise ratio. Am selectivity adjustable, AM sensitivity better than 1 microvolt. Non-measurable inherent hum. Under 0.04% distortion for 1 valt autput. 4 inputs, including separate tape-playback preamp-equalizer. 6 record equalization choices. 2 cathode-follower autputs. 16 tubes. Bass, treble, volume, function, equalization, tuning, laudness balance, and AFC controls. Self powered. powered.

\$19950 Model 80-T

Madel 80-R, same as above, but 13 lubes, \$16950 for use with external audio control.

New

**Model 4330** THE 'HI-FI'



Complex multi-flore horn system with four separate driver units. Bass horn (30-150 cps) has equivalent coaxial length of 14 feet. Mouth area is 7 feet square, and it substantially increased with proper room placement. Lower mid-frequencies are handled by two 8" speakers (150-600 cps) located on each side of the cobinet, with a phase shift network between speakers for three-dimensional effect. Higher mid-frequencies (600-3000 cps) are handled by a multi-flare horn with an equivalent axial length of 6 feet. High frequencies (3000-18,000 cps) are handled by a multi-flare horn with an equivalent length of 4 feet. Frequency response is substantially fast from 30 to 18,000 cps. Power handling capacity is 60 watts. Available in four finishes—mohogony, blande, walnut, and ebony, with three coals of lacquer, hand rubbed.

\$33950

Other units in stock priced from \$49.50 to \$1,500.

## PRINTED-CIRCUIT - MINIATURIZED 'Preamp with Presence'

—as described by C. G. McProud in May Audio Engineering. 3 equaliza-tion choices, presence control, volume and loudness controls, and Baxendall-type bass and treble controls.

Basic kit containing the 1.0 henry encapsulated choke, the printed circuit ponel completely drilled, and the 4 metal chassis parts. \$750

The complete kit of parts, including the basic kit and all other parts and tubes as specified by author.
With complete, simplified instructions. \$3550

#### RECORD CLEANING COMPOUND

Highly concentrated formulation of six ingredients. Unconditionally guaranteed to remave all dust, grit, and microscopic particles worn from the stylus tip. Complete removal of these foreign substances from record grooves results in greatly increased record and stylus life ond virtual elimination of surface noise.

Everything worthwhile in high-fidelity equipment is IN STOCK at Harvey's—our demonstration facilities are second to none! Orders shipped same day received.

Prices are net, F.O.B. N.Y.C. - subject to change without notice.

# Christmas Bonus - \$75. OFF

ON THIS COMBINATION!\*

## AMPEX 600 PORTABLE TAPE RECORDER

A high quality tape recorder designed for professionals: broadcasters, recording studios, and other critical users. Housed in a truly portable case, the entire unit weighs less than 28 lbs. The quality of performance of the 600 is identical to the console model 350



Has separate erase, record and playback heads . . . and separate record and playback amplifiers. A direct-roading meter permits continuous chacking of recording level. Tape speed is 7½ inches/sec. with a frequency response from 40 to 10,000 cycles  $\pm$  2db , and to 15,000 cycles  $\pm$  4db.

#### Other features include:

Other features include:

\*Signal-to-noise ratio: more than 55 db \* Flutter and wow: less than .25% \* Fast forward and rewind: 90 socands for 1200 feet \* Microphone input: high impedance \* Line input: for high level source (.5 volt level) \* Separate level and mixing controls for microphone and line input: \* Monitoring: through phone jack or playback output: 1.25 volts into 10,000 ohm lood (matches input of most amplifier systems) Recording distortion is negligible. The Model 600 is extremely easy to use. Only one hand is needed to thread the tape. Can be operated aither vertically or horizontally, and is readily adaptable for installation in home high fidelity systems.

\*\*S45.00\*\*

Complete with tubes, less microphone.

## AMPEX 620

#### PORTABLE AMPLIFIER-SPEAKER SYSTEM

Designed as a companion piece to the Ampex 600 Partable Tape Recorder. Designed as a companion piece to the Ampex of Designed to perfect the Ampex of Particle Igpe Recorder. Weighs approx. 19 lbs. cose included, and measures 13 x 16 x 8". Employs a 10-wait amplifier with push-pull output, and less than 1% total hormonic distortion. Frequency response ranges from 20 to 20,000 cycles. ± .25db. Loudspeaker is housed in an acoustically motched enclosure. An external speaker lack is also provided. Power supply is built-in, and front-panel controls included for volume level, equalization and power. Complete with tubes.

\*Special When purchased with the Ampex 600, price is ....

\$7450

# MARANTZ Audio Equipment



New 40 WATT POWER AMPLIFIER

Built-in metered operational adjustment. Output transformer with low leakage reactance and high flux-handling capability. New type-6CA7 output tubes are more efficient and distortion-free. Variable damping from separate 4, 8 and 16 ahm outputs. Oil input-filter capacitor, long-life telephone-quality electrolytic condensers, terminal-board construction.

#### AUDIO CONSOLETTE

Self-powered, 7 inputs. Input Self-powered. 7 inputs. Input selector, loudness compensation, volume, bass, cutoff filter, irable, turnover, rolloff, and power an-off controls. Low and high-impedance outputs. 3 switched AC power outlets. Response ±1 db, 20-40,000 cps. 1% maximum intermodulation distortion at 15 volts output. 4 microvolts equivalent maximum

ESTABLISHED 1927 ARVEY RADIO COMPANY, INC. 103 W. 43rd Street, New York 36 • JU 2-1500

# NOW HEAR THIS

improved high fidelity

## GOODMANS LOUDSPEAKERS

in the New 'Friction-Loaded' **AXIOM Enclosures** 



Axiom 22 Mk II Axiom 150 Mk II



Complete do-it-yourself construction details — available on request

Axiom 80

Mail this Coupon... Today

|   | ROCKBAR CORPORATION Dept. NM-<br>215 East 37th St., New York 16, N. Y.                 |
|---|--|
|   | Please send me:  |
|   | Complete information about GOODMANS High Fidelity Loudspeakers.                        |
|   | <ul> <li>Complete details about the new 'friction-loaded' AXIOM Enclosures.</li> </ul> |
|   | NAME   |
|   | ADDRESS  |
| 1 | CITYZONE STATE   |

Edward Tatnall Canby

1. For Xmas-One-Piece or Two?

s XMAS comes sailing up, in the ocean of time, you'll find that considerably more than the usual monthby-month interest is displayed in phonograph-radio equipment Suitable for Giving. Hi-fi components are sold on an Xmas basis far and wide, but I think it would be un-realistic not to observe that around this Xmas end of the year people's fancies turn to packages—especially nice, ribbon-be-decked packages that can be opened with one rip and a swipe, under the X-mas tree, and be put to work two seconds later. People buy a lot more one-piece sound reproducers around Xmas, I'd guess.

(Now that is an unchallengeable statement because it's a lovely Dangling Comparative. More than when? More than ever, of course! That's the standard answer to such inconvenient questionings.)

And therefore I'm thinking at the mo-And therefore I'm thinking at the moment of two rapid developments that are changing the "hi-fi!" picture significantly this year. Since it's the season for buying, not talking, I'll merely point 'em out to you, for watching, in case you haven't.

One is strictly American in concept, the other as strictly European, and they couldn't be more different in the fundamentals. But, both developments, within

mentals. But both developments, within the "package" hi-fi field, seem to be doing very well.

First is the new and strong U.S. tendency to sell dual-unit machines, the loud-speaker separately housed from the rest of the equipment. I couldn't be happier, my-self, and am heartily in favor of this con-structive compromise, for in this fashion the commercial, mass production type of machine is able to come closer, in funda-mental ways, to some of the basic virtues of separate-unit component equipment, notably in its hitherto weakest aspect, the speaker system. A separate loudspeaker cabinet almost necessitates an improved acoustical set-up. For what use a separate cabinet if it is merely another hollow openback shell, or (alternatively) a cramped and ingeniously compressed trick-bass enclosure system, about as big as a square basket ball?

If you're going to remove the speaker to its own freedom, you might as well do a good job on it—or shall I say, vice versa, if you want respectable loudspeaker performance, you must, as has been said a million times, remove the speaker into its own cabinet.

Numerous big-outfit and smaller-outfit hi-fi systems are out now with this dual cabinet feature. It has much attractiveness for the décor-minded person, once the idea is accepted. Two cabinets, matching, are always an asset in looks, giving a sense of in-tentional pattern to a room design that one cabinet never provides—unless you match it to something else already there. No less

a biggie than RCA Victor, for one, has gone into this field; Columbia also has gone into this field; Columbia also has separate speakers. Custom outfits like, to cite one that has just turned up in my press-release mail, the Bohn True High Fidelity Phonograph-Radio (G. Schirmer, N. Y.) are proliferating. Generally speaking, I suspect that the idea of two cabinets for your home machine will be pretty well accepted before long by a good slice of the former one-cabinet trade. And I don't think there is an engineer or salesman or buyer who will not be happy, to a point, over this improvement in fundamentals as far as it goes.

BUT look, too, at the great European Invasion of one-piece sets, Norelco, Tele-funken, Grundig. They seem to be mainly Dutch-German and they are of a type that has been more or less standard for years all over Europe. I was looking at them in 1953 on my last trip Over There (I dallied in the Paillard head office in Switzerland, one day, trying to get Moscow or something just out of curiosity on several gorgeous, gleaming, super-table models of that firm, precisely like those now on display in many stores in the U.S.)

These are one-piecers with a vengeance, all the way up to the enormous floor models that stores like Macy's in New York now sell en masse. They look utterly unlike any sets made here. They are expensively stylized, with vast numbers of radio bands, on the whole rather factions. on the whole rather forbiddingly professional compared with our simplified radios. Some are just radios, some radio-phonographs, some have everything—except TV. Foreign-language directions on their faces add an exotic touch of incomprehensibility. Rather terrifying machines, when you get down to it. Yet they seem to be selling very, very well.

Why? I'll throw out two good reasons. Why? I'll throw out two good reasons. First, like many European products they are carefully and solidly made, to last, for the use of—in Europe—a relatively few well-to-do individuals who, presumably, will be ready to fuss with multidials, who are enterprising and/or intelligent. There is little big, mass-market thinking in Europe, as here, and industrial product designing is profoundly different from ours. We find this in European cars, too. I have one (Austin) and wouldn't trade it for a U. S. piece of high-powered, fall-apart showstuff even if I could get anything for it. European radios have a sense of class and are built to more solid, conservative, lasting specifications, less brilliantly, but often with more built-in life. They have to be. They cost too much over there and they are bought to keep. Not so much a virtue as a

Second these same machines are quite amazingly cheap for us, with our big dollars, our import power and our higher paid labor. Paradoxically, what we can't afford

to make we can easily afford to buy.

And so the European-type radio, with or

And so the European-type radio, with or without phono, is making a remarkable invasion and brings with it to us a certain nostalgia for ye olden days, too.

Nostalgia? What I mean is that these one-piece European machines are essentially brought forward from the pre-war period. They represent, with modern improvements inside, the type of machine we used to make before hi-fi came along.

Remember our old-time radio-phono-

Remember our old-time radio-phonograph? (see below.) That's what these are. Radios, basically, with phonograph attached. One-piece cabinets, glorified with colored lights and pushbuttons, containing the good old open-back speaker systems that were 99 per cent standard hereabouts before the war. Midwest, Majestic, Zenith,
—I remember 'em all, over here.

This is merely European outward con-servatism, of the sort you'll find in many products. We move fast and recklessly, they move slowly and with caution, changing reluctantly to new ways, new styles. We do brilliant designing, engineering, they do lustrous work in top quality conservatism. (My Austin, 1953, was upstyled the year before to a body design that is, shall I say, late thirties and early forties.)

And so, inside these ultra-conservative pre-war-style European radios you'll find some pretty fine works and some very good sound, of its type. Never forget that for some years now, many of the small and large European radios have had electrostatic speakers with quality reproduction in the high end well ahead of our efforts. Remember, too, that a few years back we over here were all excited about highs—but hadn't thought much about lows.

The continental machines, as far as I can see, simply ignore the low lows, as we used to. Lows, yes, but not really. They concentrate on middle-and-high superiority and even the machines without electrostatic speakers have a peculiarly pleasing

high register, to my ear.

Thus the European one-piecers, unlike our old-time boom-boxes, now seem to run to a rather special kind of trebleness, which, decidedly, sells sets to American ears. We aren't that educated to big bass yet. And never forget that poor bass, or no bass, never physically hurts, but poor treble grates and slashes at the ear. Could it be that these well-bred, well-trebled continen-tal imports are going to force an agonizing treble reappraisal in our one-piece table model area?

For old readers, I recall the fabulous small radio, unidentified, that I mentioned back in 1953, overheard somewhere in Europe. Such naturalness of voice reproduction I had never encountered and I wondered what sort of equipment this midget could be. Without the slighest doubt it was an electrostatic speaker that I was listening to, my first, in one of the same type radios that are now being sold in this country. It was my initial experience with the modern breed, and I liked it.

#### 2. Gracious Living

If anybody dangles another gracious plum before me in regard to what is called "gracious living"—that hyper-hypothetical state of bliss dreamed up by some unholy publicity agent of the devil himself—I shall pop, as the saying goes. In fact I'm about to pop right now, as graciously as I appl. This time it is the gracious life about can! This time it's the gracious life aboard an airliner:

"The ancient minstrels' dreams of wafting their listeners along with melody is a modern reality, dramatized by the announcement this month that United Air Lines is installing Travel Muzak in its fleet of forty two spanking new Douglas C-47 Mainliners."

Ugh. That's my reaction. No trace of re-flection on Presto, whose tape equipment was chosen for this rather difficult job and in whose magazine, Presto Recorder, I read this item. Just a general reflection on our utterly zany ideas of graciousness in living and our too-foggy notions of personal freedom. Suppose I just don't care to live graciously—I just want to get somewhere? I can imagine nothing more utterly ungracious, myself, personally, than having to sit hour after hour chained by two ears to a steady stream of music I don't want to hear one little bit and generally dislike rather intensely—with no more gracious way of avoiding the noise than to bury my head in a pillow, or take a gracious jaunt to the gentlemen's lounge. (But they'd probably have an outlet for gracious music there too. Maybe the baggage compartment would be better, tho' unheated and unpressurized.)

No, no, I'm not saying that my musical taste—or anybody's—should determine what is and what isn't gracious music. Far from it. I don't doubt that a lot of people want exactly what Muzak gives them; otherwise the company wouldn't be in business. They've got this sort of thing well figured out as a matter of course and they are enthusiastic in telling you about it. But I'm not Mr. Statistical Average, nor are you. We all of us still have a few traits of individuality left; we aren't yet

Majority Robots.

"United uses Travel Muzak to set the mood for travelers as they come aboard (Ugh, I say), during dinner and cocktail hours (more of the same) and before landing. (At that point I'm usually deaf and it won't matter one way or another.)

Muzak has designed two distinct types of programs for United's flights. For long distance, . . . popular numbers, semi-classics, and a healthy sprinkling of tunes from sies, and a healthy sprinkling of times from the latest Broadway musicals. . . . However, for United's DC-7 flights between Hawaii and California, Musak has built programs which include typical Hawaiian selections played by outstanding Hawaiian groups. Soothing hulas, serenades, and dances are carried, to put travelers in the languorous mood of the exotic Islands.'

Now d—it, I don't want to be soothed by any hula! And yet maybe, one of these days I'll just have to go to Hawaii, and somebody's going to grab me by both ears, graciously, and soothe me willy-nilly hour after hour. Languorous? I'll be ready to shoot at sight when I get there. Suppose I want some gracious sleep, lulled only by the fine, steady bone-shaking rhythm of four large power plants? Not allowed. Got to listen to that hula and might as well do it with good grace.

I'm reasonably serious about this. I honestly mean that I do not, myself, like this sort of music and I object vigorously to any move that, like one of those trick riders to a bill in Congress, attaches an unwanted compulsory "benefit" that can't

be dodged.

I can turn off my radio or TV. I don't yet have to buy records I don't like. I can pick and choose my restaurants for their audible qualities, musical or otherwise. But when I must travel, for purely non-musical reasons, I see no reason why I should have to put up with any sort of musical living that is ungracious as far as my own ideas are concerned. Nor should you.

# Ortho-sonic V/4

TRIUMPHS AT HI-FI SHOWS IN NEW YORK, CHICAGO AND BOSTON

HI-FI ENTHUSIASTS and AUDIO ENGINEERS ACCLAIM THE SENSATIONAL FEATURES OF THIS NEW, REVOLUTIONARY TONE ARM



THE ARM THAT SETS A **NEW STANDARD IN REPRODUCTION** 

Pat. Pend

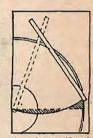
#### NO OTHER ARM GIVES YOU THESE FEATURES:

SCRATCHLESS STARTING... FAULTLESS STOPPING! A slight tilt of the housing lowers your stylus to start the record.

Gentle contact is assured each time, regardless on which
spot you start. You don't touch the cartridge! Whenever
you stop...just tilt the housing. No scratching is possible.

ORTHO-SONIC DOES NOT MINIMIZE . . . IT ELIMINATES TRACKING ERROR. Precision, multiple ball-bearing cartridgetransport guides your stylus from edge to center in a straight line. This action duplicates the very path of the original cutting stylus, in a virtually frictionless manner. DISTORTION DUE TO TRACKING ERROR IS ELIMINATED.

Conventional tone arms guide the stylus on arc of a circle. The angle between the recorded groove and the axis of the play-back stylus thus creates "tracking error."



How Conventional Tone Arms Create Tracking Error (See Shaded Area).

SAVES SPACE... SAVES WEAR! The Ortho-sonic V/4 plays records up to 16" yet hardly takes up more space than the turn table itself. Its installation is simple...just two screws do the trick. It fits any turn table.

As all friction is practically eliminated, it tracks any eccentric or warped record; and the life of records and stylus is extended far beyond present standards.

FITS ALL STANDARD CARTRIDGES! Practically all cartridges (Pickering, G. E., E. S. L., Sonotone, Weathers, etc.), will fit the convenient "slide-in" cartridge carrier. Simple thumb screw adjustment for stylus pressure...down to 1 gram.

#### **AUDIO LEAGUE REPORT Finds** Ortho-sonic V/4 "First Rate."

"Less than 2% I. M. distortion at all tracking forces from 1 gram up . . . Installation and leveling of the V/4 are unusually easy to accomplish . . . General listening quality of the arm is first rate . . . Cueing is remarkably precise . . Needle talk was negligible. No accoustic resonances could be heard . . it delivers its optimum performance at tracking forces as low as 3 grams . .

Get Ortho-sonic V/4 From Your Local HI-FI Dealer. If he cannot supply you, write us for descriptive literature and nearest dealer.

TRANSCRIPTION SIZE . . . \$4450 Net

PRODUCT OF

BARD RECORD COMPANY, Inc.

66 MECHANIC STREET, NEW ROCHELLE, N. Y.

Now...easier more versatile operation for...

# THORENS CD-43

THE ONLY HI-FI CHANGER





SIMPLIFIED SPEED CONTROL Dial-selection of any of three speeds plus a fine-tuning knob to permit exact pitch adjustments above and below all standard speeds.



**CONTROL FOR** MANUAL OPERATION Allows you to disengage the automatic trip mechanism to enjoy flexible operation.

Plus an improved direct-drive motor with separate gear for each speed ... for absolute speed constancy and silence.



See Your Dealer or . . . for more about new improved Thorens Record Changers, Players and Turntables write:



my own trip a lot more interesting and more gracious. Other people would feel imposed upon, and quite rightly. Maybe I'm an egghead—ostrich egg—for having my own ideas as to what I'd like to hear or not to hear, but I believe it is my honest right, and yours too. Sure, I'll take a free cocktail on the house if my plane stewardess offers it to me—but only because it is a pleasure to know I don't have to take it if I don't want to. That's really gracious living! They can give all they want of that

But please, Miss Stewardess, don't grab my head with a half Nelson and spill that cocktail down my throat by sheer force. That would be most ungracious of you, now, wouldn't it.

I might add that, graciousness aside, the Presto account of the equipment used for this service in the United planes is technically quite interesting. See the *Presto Recorder*, August 1955 (Presto Recording Corp., Paramus, N. Y.)

\* \* \* \* \*

#### 3. She has a Hi-fi

Lady first cousin of mine came up the other day, after no-see for a couple of years. She had a vague notion of what my business is—hers is being a housewife and her husband sells shirts. They always buy all the newest manglers, automatic washers, get a new Pawntiac every year and TV for the kids, don't know one note from another musically.

Anyway, first thing she said to me was —and she was going to show me that they were really right up to the moment, even in my own field—"WE'VE got a hi-fi!"

So she has a hi-fi. It seems, I now realize, that the American langwitch changes faster than I had thought. Not a hi-fi any-thing; just a plain hi-fi. A nice term, following an ancient tradition, like a bus (for omnibus)-it used to be spelled 'bus or an auto, for automobile. Or the super, formerly known as the superintendent.

I can see how it happens, and happened this time. "Hi-fi" is catchy as an adjective. Everybody remembers it now, though I remember in the days of my earliest hifi youth (several years back) when people would say "Is that one of those high-frequency things?" Now, hi-fi is adjectivally secure in the language and the credit or blame can be easily fixed upon the copy writers who have so successfully applied the adjective to, shall we say, Everything and Anything, including lip-

But, by golly, I don't think any copy writer thought of making "hi-fi" over into a noun, unattached! That was done by the People, the folk; that was pure folklore People, the folk; that was pure folklore in operation. Publicity could not ever rise to such a supremely simple stroke of linguistic slangitude, and publicity can now do no more than take up the idea for all it's worth, with humble gratitude for the superior intuition of the Folk when it comes to slanguage.

Hold it! They have, already. Here's a headline in *Popular Science* for November, 1955 (out in early October according to standard magazine calendaring) which

HIGH-BRACKET HI-FIS EVERYTHING BUT DANCE. . are a few of the newest hi-fis, fully assembled in fancy cabinets . . . etc.

So there we go. First we had the Talk-

I would not recommend a program of ing Machine, then the Phonograph (trade Bartok, Beethoven, and Schoenberg to Muzak either, though it might well make and then the Victrola (trade name, beand their the victors (trade name, become unofficial public property) and, still later, there was the Radio (remember the days of "rah-dio"?). After this, there was a merger and the result was the Radio-Phonograph; but folks didn't like that one much—too many syllables—and so it be-came the Combination. You got a new Combination for Xmas. And when things got even more complicated after the war (FM-AM, or is it AM-FM?) there was an inspired attempt to begin all over again with a new tack, the Home Music System, or Music Center. My own perennial book has that very proper term in its title: "Home Music Systems" (Harper, 1955).

But I think when I get to my next edition I'll go along with the popular current and follow the linguistic pressure-tendency: I'll name it "How to Pick a Hi-Fi." Not bad.

#### 4. You Never Felt it Like This

While I'm at it and speaking of well-intentioned publicity, I'll mention an odd quirk in a recent RCA Victor ad for the huge "Mark I" super phonograph (\$1600) which includes everything from AM-FM to tape recorder under one roof. (Nope, they don't yet call it a hi-fi.) This ad will give engineering winded readers ad will give engineering-minded renders a distinct jolt: picture of a lady leaning heavily with one arm on the top of "Mark I," looking sweetly into space. "... You've never felt music like this ..." says the caption, italies being RCA Victorial of the says the caption, italies being RCA victorial or the says the say tor's, not mine.

I really did a quick double-take on that one. There she was, in plain sight, feeling all sorts of pin-prickling sensations right through that sensitive right arm of hers, and she was obviously real gone about it! Put chills down my spine, until I began to think (couple of seconds later) . . . what sort of cabinetry is this, which transmits musical vibrations so blissfully? "Never felt . . . ??"

As for me, I always thought that a good cabinet is non-resonant and does not vibrate heavily with the music going on inside it. (Remember the glass of water poised on top of the first R-J demonstration speakers, to prove that the cabinet didn't vibrate?). Dear me, thinks I, has somebody at RCA scrambled the funda-mentals? Surely they can't mean Mark I vibrates that hard?

At which point I took a second look at that gone expression, and decided, as will you, that the lady's pleasure was purely internal. The arm wasn't feeling a thing, just a photographic accident. She never felt music like that before—through her ears. Nevertheless, next time RCA takes her picture I suggest she put both arms behind her back, not just one of them.

P. S. As a matter of fact, the Mark I commendably separates the speaker cabinet and the rest of its system into two units, as per my discussion above, for this very reason—vibration. The lady's arm, it happens, is on the equipment cabinet, not the speaker, so she couldn't pick up very much at best. As said above, I heartily approve of the tendency to put the speaker off by itself in the newer models of what were recently "one-piece" machines, now gone two-piece.

And so, following current liquistic inflation a bit further, may I urge upon you all a superbly ultra-merry Xmas and an utterly divinely happified New! Year.

. . . . .

## AT HOME WITH AUDIO

(from page 22)

view of this mounting technique is shown in the close-up of the tuner (Fig. 8). The amplifier is mounted in the same way, but the close quarters prevented its being photographed at the time the other pictures were taken. Note the seven holes drilled near the top of the door, for adequate ventilation. A quarter-inch space at the bottom rail, where it rests on the cabinet-base, creates the desirable chimney effect to keep the components cool. The tooling of the mounting brackets is illustrated in Fig. 9.

The mounting panels are fitted behind oblong openings in the doors, each 4 inches high by 12 inches wide-a size sufficiently near standard to accommodate most units in or near our price level and capacity requirements. Control knobs, shown in the edgewise view of the tuner (Fig. 10) are set flush within these openings, to keep them from getting in the children's hair (literally, for they are about that tall now)-a use-factor it might be called-which just happens to check in with the setback insertion of the disposable control panels described above -or the function-factor, if you will. As Fig. 10 shows, the record changer is secured to its door with two brackets bolted to each side of the factory supplied base, which is left open at the bottom. Only the record player door has to be swung open to use. This unit is held firmly in open position for loading by means of a brass-plated, elbow-jointed friction drop-lid hinge, secured to the door and to the underside of the top rail, locking rigidly when in full out position.

Far be it from us to urge a doityourself stint on any of our readers. Fact is, as reported (Look, November 29 issue) someone (actor Tom Ewell) claims to have formed a Don't Do It Yourself Club, saying (and we quote): "There's a certain joy in letting others do for you what you could do for yourself because they inevitably can do it better." Is this hi-fi powerhouse frame maybe too simple for you to bother with? Then take a tip, man, and have it done, even as above star The-Seven-Year-Itch Ewell counsels. There may be a minimum board feet of lumber needed, but a lot of precision in layout and execution must go into the job. Reckon the cost: about three full days' labor, about 15 dollars for lumber and fixings if white pine; twice that if (as here) in walnut and walnut veneer. Includes hardware. Ourself, at the moment a Ewell-disciple (but not quite a convert) we "had it done" -as before, by Modern Furniture Craftsmen, New York. And evidently a fine job it is.



acclaimed by The Audio League\* as "by far the finest phonograph reproducing instrument."

Your own ears and records deserve this superlative cartridge, too. For maximum improvement in your music system at minimum cost, join the professionals—switch to ESL. Details upon request.

\*P. O. Box 55, Pleasantville, N. Y.

FOR LISTENING AT ITS BEST

Electro-Sonic Laboratories, Inc.

35-54 Thirty-sixth Street . Long Island City 6, N.Y.



Soloist Series from \$14.95 · Concert Series \$35.95 · Professional Series arm and cartridge \$106.50 CIRCLE 59A



PYE LTD., CAMBRIDGE, ENGLAND

DISTRIBUTORS

U.S.A. BRITISH RADIO ELECTRONICS
1883 JEFFERSON PLACE, N.W. WASHINGTON 6 D.C.
CANADA PYE CANADA LTD. AJAX, ONTARIO

# SAVE 25%



This is our

#### GROUP SUBSCRIPTION PLAN

Now you, your friends and co-workers can save \$1.00 on each subscription to AUDIO. If you send 6 or more subscriptions for the U.S., Possessions and Canada, they will cost each subscriber \$3.00 each, 1/4 less than the regular one year subscription price. Present subscriptions may be renewed or extended as part of a group. Remittance to accompany orders.

# AUDIO is still the only publication devoted entirely to

- Audio
- Broadcasting equipment
- Acoustics
- Home music systems
- Recording
- PA systems
- Record Revues

(Please print)


| Name                                    |
|---|
| Address                                 |
| *******************************         |
| □ New □ Renewal                         |
| Name                                    |
| Address                                 |
|   |
| □ New □ Renewal                         |
|   |
| Name                                    |
| Address                                 |
| □ New □ Renewal                         |
| Renewal                                 |
| Name                                    |
| Address                                 |
| *******************************         |
| □ New □ Renewal                         |
| Name                                    |
| Address                                 |
| *************************************** |
| □ New □ Renewal                         |
|   |
| Name                                    |
| *************************************** |
| □ New □ Renewal                         |
| U. S., Possessions, and Canada only     |
|   |
| RADIO MAGAZINES, INC.                   |
| P. O. Box 629, Mineola, N. Y.           |

## HIGH FIDELITY FAIR IN MEXICO

(from page 23)

through the corridors. As a matter of fact, we were tremendously impressed throughout Mexico by the politeness of the people. The words that we heard more often than any others were "por favor" (if you please) and "muchas gracias" (many thanks).

As for the dress of the visitors, there were no "native costumes" and, in general, it appeared that almost everyone who came was dressed in his or her Sunday best. They came to the Audio Fair, I would say, very much in the spirit of people who would go to a good art exhibition. In fact, this was regarded as a cultural event and that people came almost as they would come to a museum to see a collection of sculpture. It was as if one of the museums had borrowed from many other museums a group of pieces which they were putting on display, or as if the Museum of Modern Art had taken two floors for an exhibit in Hotel Pierre! Nevertheless, however, we were told that a great many highfidelity units had actually been sold at the Fair. Like ourselves, the manufacturers do not actually write business at the Show. However, each manufacturer invariably had in his rooms a representative of one or more of his dealers and these people were permitted to take actual orders for the equipment. This is perhaps easier to accomplish in Mexico than it would be, for example, in New York, by reason of the fact that there are far fewer distributors in Mexico. Each distributor works in a carefully circumscribed area and the normal chain of distribution, that is manufacturer to to distributor to dealer to consumer, is



Reproduction of the program cover.

carefully preserved. As a result, many of the distributors present were "exclusive" distributors within their own areas. Consequently, there were no conflicts of interest.

As for the displays themselves, they were much more subdued and in keeping with the cultural nature of the event and, I think, more costly than those we use in the United States. I would say that the display stands and display racks were specially artistic in their conception, many of them carefully hand-crafted of very fine woods, hand-polished and altogether beautiful in their appearance. Significantly, they stayed that way throughout the Show.

Although we could understand very little, if anything at all, of the Spanish conversations between visitors and exhibitors, it was quite clear that the questions asked were being seriously put and seriously and satisfactorily answered. The young men in attendance were very pleasant, and almost all of them spoke English as well as Spanish. They not only appeared to be extremely well-informed regarding their products, but they certainly were genuinely anxious to be helpful to visitors. Incidentally, we were pleasantly surprised at the amount of English which was spoken at the Fair, as well as throughout Mexico City in general. In retrospect, we cannot think of a single room we visited where we failed to have quite satisfactory conversations in English, with the exhibitors or with the exhibitors' personnel.

The records played were roughly 50 per cent typical classical records of exactly the same nature as are used at Audio Fairs in the United States. The other half consisted of records which were purely local and indigenous, having been created in Mexico and, to the best of our knowledge, offered for sale only in Mexico. These latter records were conspicuous by their softness. The music that the visitors seemed to like best, and played most, are the "soft" recordings, largely vocals and accompanied as you might expect, by violins and guitars.

Other than the completed sets on display, there were no components which were truly Mexican in origin, although some were assembled in Mexico. Most of the names of the components were entirely familiar, being either American or British in origin.

Unlike our country, high-fidelity components are generally sold in Mexico side by side with fully packaged sets, which carry brand names we would generally recognize, and offered in beautiful cabinet styling. These products and

high-fidelity components go into the finest Mexican homes. By temperament, the cultured families are so interested in music that when it comes to things musical, they want the very best. In light of this, it is understandable it is an almost universal practice to install the highfidelity components in cabinets of distinctive design and workmanship . . seldom in bookshelves or other informal arrangements, where the cabinetry may be subordinated to the equipment, as is so often the case in our country. We noticed a great respect for craftsmanship in the attitude of the visitors, who studied and examined the various mechanisms with perhaps less than the average American understanding of the electronic characteristics, but with great regard for precision and finish in metal parts and careful wiring in circuits. In fact, the Mexico City Audio Fair was the first time we had ever seen visitors ask exhibitors of completed sets to actually take out the component parts for inspection!

Even though this was the first High Fidelity Fair, the entire undertaking was handled with the greatest efficiency and with surprising smoothness. It was most interesting to see how seriously the Mexican Government took this entire project. On the evening prior to the official opening of the Fair, there was a nation-wide radio broadcast from the hotel, and among the speakers was the Minister for Education and a number of other high Government officials. In other words, the Mexican Government accepted this as a bona fide trade exhibition, to which they gave their full and whole-hearted support.

We really had no idea what to expect of this Fair when first we started out for Mexico, but we can certainly say that it was, in every respect, a most impressive event. We would like to acknowledge with thanks the many kindnesses shown us, as a visitor from the United States, by Srs. Gibbon, Alonso, and Morales, as well as by Sr. Manuel Angel Fernandez, president of the sponsoring Asociacion Mexicana de Impulsores de Alta Fidelidad, and the members of the organizing committee-in particular, Sres. Jorge Martinez, Jr., Victor Misrachi, Francisco Araiz C., and Adolpho Rodriguez, Jr. Senor Araiz is to be commended especially for the fine program booklet that was given to all who came to see and hear.

## SCHOBER ELECTRONIC ORGAN

(from page 32)

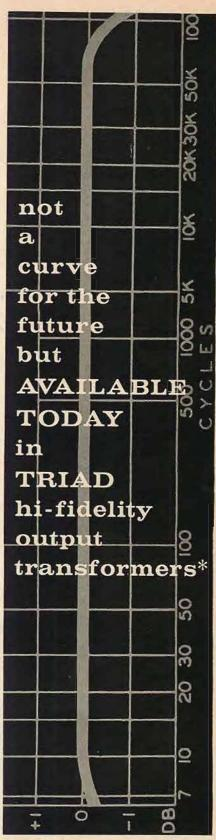
oscillator. Assuming for a moment that neither  $R_1$  nor  $C_\delta$  is connected to the plate of  $V_{1b}$ , we can easily explain the action.

The transformer T, is a special pulse transformer with low inductance; it is so connected that a positive pulse at the plate will put a negative pulse on the grid and vice versa. When the circuit is first turned on, a small random positive signal may appear on the grid. Because of the high tube amplification this will result in a much larger negative signal on the plate. This, fed back to grid by the transformer, increases the grid's positiveness and this action builds up so fast that the result is a very sharp and high-amplitude positive grid pulse. This makes the grid draw a large, sharp pulse of current. The current passes through the resistance of Rs and Rsa in series, creating a large voltage drop across the resistance, with the negative end of the voltage at grid. The negative voltage charges up the two capacitors C4 and C5 in series, and the negative grid voltage resulting cuts off the tube. This fast negative capacitor charge corresponds in time to the "flyback" or vertical position of our sawtooth wave. Because of the high tube amplification the negative charging pulse is very large and narrow so that practically no time is required to charge the capacitors. This affords a very steep flyback.


The tube is now cut off. The capacitors can discharge only through the resistors, and this takes a definite time; it is relatively slow and corresponds to the diagonal part of the sawtooth wave.

As soon as the capacitors have discharged sufficiently to take the grid voltage above the cutoff point, the whole action begins again and another sawtooth wave is created. The sawtooth waves exist across the two capacitors in series. Output is taken from between them. Since the lower one  $C_s$  is 10 times the value of  $C_{A}$ , it has only one-tenth the reactance, so that the output impedance is relatively low and at the same time the output lead is well isolated from the tube grid. Isolation is so good that the output lead may be almost shorted to ground without any material effect on operation of the generator.

So far, we have described the generator stage as free-running—constantly



\*Curve plotted from stock amplifier using TRIAD HSM-189 output transformer, as listed in General Catalog.





# ARE YOU GOING TO BUILD A SPEAKER SYSTEM?



OR, ARE YOU GOING TO BUY IT COMPLETE?

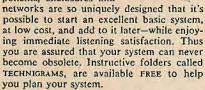
# Either way, YOU CAN'T GO WRONG WHEN YOU END UP WITH UNIVERSITY

It's all a matter of taste. Some people like to assemble things themselves, or (because of budget requirements) build toward the best. Others prefer to have the best—all at once. Either way, UNIVERSITY makes it easy.

#### IF YOU'RE GOING TO BUILD

P·S·E—the Progressive Speaker Expansion Plan by University, makes it possible to build a great variety of magnificent sounding systems in inexpensive stages regardless of budget or space limitations.

University speaker components, enclosures and



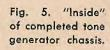
# IF YOU'RE GOING TO BUY A COMPLETE SYSTEM


The CLASSIC, at right, is one of many outstanding systems that you can purchase. University offers a complete range



fers a complete range from the space saving TINY-MITE to the ultimate in speaker systems—the CLASSIC and the DEAN. Free literature on request.

| P-5 | -S-S-T! Learn more with our free literature!  |
|-----|---|
| V   | 11 . 4 =  |
|     | University =  |
| 90  | LOUDSPEAKERS, INC. Desk D-4<br>80 South Kensico Avenue, White Plains, N. Y.   |
|     | Please send me further details.  1 want to build a system.  1 want to buy a system complete.  1 want information on both. |
|     | NAME  |
| 1   | CITYSTATE   |





oscillating at a frequency determined by the values of resistance and capacitance (because they determine how soon the capacitors will discharge). What we actually want is to synchronize the frequency of this first blocking oscillator to that of the master oscillator so that both will run at the same frequency, with the master oscillator controlling. This is done simply by feeding d.c. to the master oscillator plate through the plate winding of  $T_1$ , and setting the  $\hat{R}$  and C of V<sub>1b</sub> for a free-running frequency somewhat below the final frequency desired. When a negative oscillator pulse passes through the winding it adds to the negative pulse beginning to build up because of the blocking-oscillator action and fires the blocking oscillator. Since the blocking oscillator fires once per master oscillator cycle, the frequency outputs of the two are identical.

The next blocking oscillator  $V_{za}$  operates in the same way as the first with two exceptions. First, its R and C are chosen for a free-running frequency slightly less than half of the first stage. Second, synchronizing pulses are fed to its plate capacitively from  $V_{Ib}$  through  $C_c$  This stage, therefore, produces a frequency exactly half that of  $V_{Ib}$ , or one octave below it. The other blocking oscillators divide in the same way.

Selected components are impractical for kit construction since in order to make the selection the generator would have to be assembled before shipping. All the components, therefore, are standard values-10 per cent tolerance resistors and capacitors and normal production tolerances on tubes and transformers. The necessary adjustment for the first blocking stage is provided by Rs, which adjusts the free-running frequency until the stage locks in with the master oscillator. For the remaining stages the variable factor is the amplitude of the sync, for which the trimmers  $C_6$ ,  $C_9$ ,  $C_{12}$ ,  $C_{15}$ ,  $C_{18}$ , and  $C_{21}$  are used. If the free-running frequency of a stage is far below that desired, more sync is obtained by tightening the trimmer; if it is almost correct, only small sync is required and the capacitor may be nearly open. This system has the additional advantage that future corrections may be made for resistors and capacitors which change value with age, as well as for changing tube characteristics, without major surgery. Such adjustments are rarely needed normally, but the fact that they can be made solves a possible problem. The design also cheapens the kit since perfectly standard parts can be stocked and shipped with no labor necessary for special selection.

The 18,000-ohm resistors  $R_{10}$  through  $R_{16}$  merely place a constant load across the output so that the changes between no load and that imposed when a tone is keyed will make minimum difference in the circuit and lower-frequency tones will not be affected. They also serve to keep the capacitors discharged so that they will not cause clicks or pops when the tones are keyed.

Figure 5 shows the inside of a completed generator chassis. There is a metal chassis to hold the tubes and transformers and a large etched-circuit panel mounted on it at right angles to hold almost all the other components. There is a hinge on the bottom of each so that it can be lowered for inspection or adjustment without being disconnected. A screw and thumbnut at the top holds each in place in normal operation.

The organ is tuned with the variable iron core of each of the twelve master oscillator coils, and the generators need not be swung out on their hinges for the purpose. To facilitate initial adjustment the coils are furnished pretuned. Final tuning can be done by anyone, either with a simple system given in the instruction sheets for final assembly or with the aid of the company's demonstration record which most constructors will have and which contains twelve recorded tones on one side especially for this purpose.

In next month's article we shall describe other sections of the Schober Organ Kits.

## HIGHWAY HI-FI

(from page 17)

ing of the stylus in the groove. The arm assembly is also counterbalanced around its vertical viscously damped axis. This prevents the development of torsional forces around the vertical axis of the pickup arm which would produce acceleration components in a radial direction of the record.

Figure 3 shows the player when pulled out from its housing, detached from the

To start the record, one presses a tab protruding from the left side of the pickup arm, thus disengaging the arm from its resting position, and moves the arm to the right until it hits a stop. Now the pickup is automatically set down on the lead-in spiral of the record, and the turntable starts to rotate automatically too. This mode of operation makes it possible for the driver, once familiar with his instrument, to place a record on the turntable and start playing it without having to take his eyes off the road. The record cannot be damaged by sliding the arm across it because the arm is rigid in a vertical plane and the only force asserted by the stylus against the record is the spring pressure of 21/2 grams, which will not produce an audible scratch on the record.

The player mechanism is mounted on a specially-designed rubber shockmount system which has a sufficiently low natural period to filter out harmful shocks and vibrations, at the same time preventing these from being translated into torsional components in the plane of the record. The most vehement acceleration or deceleration of the car, or driving over bad road conditions will not cause the stylus to leave the groove or create any andible effect.

A great deal of attention had to be paid to the constancy of speed. The possibility of wow has been eliminated by the type of drive applied to the turntable, and variations in speed due to supply voltage changes have been taken care of by the use of an a.c. induction type motor and a 60-cycle vibrator which provides substantially constant turntable speed for primary voltage variations from 101/2 to 16 volts.

The player contains a half-inch-high record storage compartment for six records (equal to a maximum of 12 hours listening) in the bottom of the player where a spring and pressure plate insure that the records will stay flat, even under the maximum temperatures encountered in the car (such as when parked in the sun with windows closed). A separate storage compartment for an additional 25 records will also be made available.

The cartridge employed has been spe-



PARTRIDGE

W. W. F. B.

The W.W.F.B, follows exactly the original design and specification of D. J. Williamson in Wireless World Jan. 1947. It is available in a wide range of impedances, covering full audio frequency range with lowest distortion. Secondary windings are brought out to eight separate sections of equal impedance. Power Rating 16 watts. continuous steady tone.

Price \$27 . 75 net



Specification and prices of the full range, some of which are illustrated right, and name of your local distributor, available from:

Partridge Transformers Ltd. c/o British Electronic Sales Co. Inc. 23-03 45th Road, Long Island City I, N.Y.



PARTRIDGE TRANSFORMERS LTD. TOLWORTH SURREY ENGLAND

CIRCLE 63

the 3rd audio anthology

Reprints of articles which appeared in AUDIO from July 1952 to June 1955. 124 pages of articles of greatest interest to the serious hobbyist.

The AUDIO ANTHOLOGY and 2nd AUDIO ANTHOLOGY are no longer in print

| and the last grant and a second a second and |
|--|
| CUT OUT — MAIL TODAY!  |
| Book Division, Dept. 10 Radio Magazines, Inc., P. O. Box 629, Mineola, N. Y.   |
| Gentlemen: Enclosed is ☐ check ☐ money order for \$ Please send me   |
| copies of the 3rd audio anthology (paper cover) @ \$2.50 each copies of the 3rd audio anthology (board cover) @ \$3.50 each  |
| Name (please print)  |
| Address  |
| City Zone State  |

āmus menonaman paramentam en aparamen aras paramentam en aparamentam en aparamentam en aparamentam en aparamentam e



#### IF YOU ARE MOVING

Please notify our Circulation Department at least 5 weeks in advance. The Post Office does not forward magazines sent to wrong destinations unless you pay additional postage, and we can NOT duplicate copies sent to you once. To save yourself, us, and the Post Office a headache, won't you please cooperate? When notifying us, please give your old address and your new address.

Circulation Department RADIO MAGAZINES, INC.

P. O. Box 629, Mineola, N. Y.

cially developed for this use in cooperation with Shure Brothers, and is of the ceramic type. The frequency characteristic of the cartridge is such that when playing the new automobile records through a flat amplifier, the resulting response will be substantially uniform between 50 and 10,000 cps.

The output of the ceramic cartridge is sufficient to play it through the audio portion of the automobile radio without need of a preamplifier. The audio section of the automobile radios for all 1956 Chrysler Corporation cars have been modified to take advantage of the record player fidelity and are also provided with a five prong jack for connection to the record player.

#### Acknowledgment

The author wishes to express his gratitude for the untiring assistance given him by his associates in the CBS Laboratories, especially John W. Christensen, Rene Snepvangers, Daniel Doncaster, Wilbur Clade and Thomas Broderick; by his associates in the Columbia Records Division, William Bachman, Al Ham, and Herbert Greenspon, and in the Chrysler Corporation Engineering Division by Phil Kent and Robert Stinson. Special appreciation is due to James Conkling, President, and Goddard Lieberson, Executive Vice President of Columbia Records for their continuous encouragement and cooperation. I also wish to thank Peter Goldmark, Jr. for his advice concerning elastic suspension and his helpful assistance during the many test drives.

INTERESTED IN HI-FI? First complete book, 160 pages on why, what, and where to buy high-fidelity equipment. Fully describes basic elements of a high-fidelity system. Only \$1.00 postpaid. Audio Fair Publishers, Dept. H. 67 W. 44th St., New York 36, N. Y.

WANTED: Vertical transcriptions. Send for list. James Orlando, Dickerson Run, Pa.

TRULINE, the NEW REPRODUCER ARM as seen in the Electro-Voice and Cook Laboratories exhibits, New York Audio Fair, AUDIO SPECIALTIES, 13167 Steel Ave., Detroit 27, Michigan.

BROCINER preamp-control unit, A-100—CA-2 in mahogany cabinet, \$60. Apt. 3M, 34-35 76th St., Jackson Heights 72, N. Y. IL 7-8649.



# CLASSIFIED

Rates: 10° per word per insertion for noncommercial advertisements; 25° per word for commercial advertisements. Rates are net, and no discounts will be allowed. Copy must be accompanied by remittance in full, and must reach the New York office by the first of the month preceding the date of issue.

THE AUDIO EXCHANGE has the largest selection of new and fully guaranteed used equipment. Catalog of used equipment on request. Audio Exchange, Dept. AE, 159-19 Hillside Ave., Jamaica 32, N. Y. OL 8-0445.
AUDIO EXCHANGE EXCHANGES AUDIO

25-50% DISCOUNT. Factory-fresh guarteed LP records, 69¢ and up; send 20¢ for catalogue. SOUTHWEST RECORD SALES, Dept. A, 1108 Winbern, Houtson, Texas.

6-Element Broad-Band FM Antennas, All seamless aluminum. \$10.95 ppd. Wholesale Supply Co., Lunenburg 10, Mass.

HIGH-FIDELITY SPEAKERS REPAIRED Amprite Speaker Service, 70 Vesey St., New York 7, N. Y. BA 7-2580

VARITYPING Composition, DSJ, IBM, paste-up, ruled forms, advertising layout and technical matter in English and foreign languages, Catherine Rein, 874 Broadway at 18th St., New York, GRamercy 7-5720.

Splices in a wink! NO SCISSORS! NO RAZOR BLADES! with GIBSON GIRL TAPE SPLICERS. Diagonal-cuts tape ends and trims splice edges with the "Gibson Girl" shape. Model TS-4, \$8.50 list. Model TS-4 Deluxe, \$11.50 list. At your dealer or write: ROBINS INDUSTRIES CORP., Dept. AU, 41–08 Bell Blvd., Bayside 61, N. Y.

FOR SALE: Two Ampex 350 recorders: one Full-track 7½—15 ips, two-case portable with Ampex 5938 Monitor Amplifier, \$1050; one 7½—15 ips, rack mount, \$850. J. M. Edelman, M. D., 333 Laurel St., Baton Rouge, La. Phone 2-6801.

RECORDING STUDIO CLEARANCE. Information and prices sent upon request. Reco-Art Sound Recording Company, 1305 Market St., Philadelphia 7, Pa.

FOR SALE: HEWLETT-PACKARD AUDIO OSCILLATOR, Model 2008, Like new in original carton, \$100. J. M. Edelman, M. D., 333 Laurel, Baton Rouge, La.

WANTED: Used equipment for personal system. Tape recorder, speaker, turntable, etc. Send specifications, condition, and price to Lt. Nowicki, Box 2034, Larson A.F.B., Washington.

FOR SALE: Presto RC-10-14 recorder (three motors, hysteresis motor on capstan), 900-A-1 Amplifier, revolution counter, all on 4-ft rack on casters: E-V 645 microphone, stand. Little used, all in excellent condition. \$1100 value for \$725. W. Schuppin, 4904 Foster Ave., Brooklyn 3, N. Y. Phone INgersoll 2-2118 (evenings).


MANUFACTURER'S SURPLUS
Build your own Electronic Organ from these basic units; 60-note triple-stacked shunt keying mechanisms, octave-wired isolating resistor to each palladium contact. Three types available: Great 16', 8', 4', dimensions 5' wide, 2½" high, 36" long; Swell 8', 4', 2 2/3', dimensions 3½" wide, 3¼" high, 36" long; Single Manual 16', 8', 4' including 12 pedal bass notes, dimensions 4" wide, 3', high, 36" long; keying mechanisms ... \$10.00 each. Tone generator sub-assembles consisting of twenty-one 400- and 600-volt capacitors and fifteen resistors ... \$50 each. Minshall Organ, Inc., Brattlehoro, Vermont.

CONCERTONE model 1502 recorder, single-track, hysteresis drive, 7½ and 15 ips, in 502 case with NAB hubs and one 10½" reel, like new condition and factory checked in September, \$295 FOB Omaha, Chas. F. Craig, 3802 Grand Ave., Omaha 11, Nebr.

FOR SALE: Fairchild preamplifier 650-C1, excellent condition. Eugene Browne, 44 Clement Ave., West Roxbury, Massachusetts.

MASCO "Sound Reel" Tape Recorder, Model 526. Dual speed, 3% and 7½ ips. Dual track. Inputs: microphone, radio, phonograph. Outputs: external speaker, telephone line, additional amplifier. Erasure-proof recording pushbutton, monitoring switch, automatic equalization. Complete with crystal mike, cables. Table model, easily carried. \$95. L. Bailin, Chemistry Dept., Tulane University, New Orleans, La.

# PROFESSIONAL DIRECTORY



Noise & program erasure. Use the best. Cinema's Bulk-Tank Type Degausser 9205. Economically priced. Buy yours today.



CIRCLE 65C



CIRCLE 65D

## HIGH-FIDELITY HOUSE

Most complete stock of Audio components in the West Phone: RYan 1-8171

536 S. Fair Oaks, Pasadena 1, Calif.

CIRCLE 65E



CIRCLE 65F

CANADA
High Fidelity Equipment
Complete Lines • Complete Service
Hi-Fj Records — Components
and Accessories

LECTRO-VOICE

LECTRO-VOICE SOUND SYSTEMS LAI DUNDAS ST. WEST. TORONTO, CANADA.

CIRCLE 65C



# IN MEMORIAM

The Recall of an Executive

On Friday night, November 4th, 1955, Irving Golin, President of University Loudspeakers, Inc., passed away.

Irving Golin was more than merely a successful businessman. . . he was an Executive worthy of the title, a man who could lead others and remain unchanged by the experience. He was a young man, only 46; but he led a full life. He had gained recognition from his fellow man and the love and respect of his family. One could count only friends among the acquaintances of this man whose shadow crossed the paths of many.

crossed the paths of many.

Irving Golin was an unassuming man. It is doubtful whether he appreciated the stimulating effect of his personality upon others. He was a reservoir of strength to many; an inspiration to all who had the good fortune to know him. His trademarks, a broad, winning smile and homespun philosophies, never once left him during the last and most trying year of his life. Always tolerant of the problems and troubles of others, he carried his own with dignity and in silence.

His imprint in the affairs of his community and the philosophies of his business is indelible. Those who knew him will never forget him; those who loved him cannot.

GIBSON GIRL TAPE SPLICERS



CIRCLE 65H

#### STEREOTAPE

a new line of pre-recorded tape devoted entirely to two channel stereo-binaural write for free catalog demonstration test tape \$2.00 p.p.
STEREOTAPE
5607 melrose ave., hollywood, cal.

menose aver, nony wee

CIRCLE 651

## FIDELIVOX RECORDED TAPES

THE L-O-N-G-E-S-T HOUR OF SOOTHING CATHEDRAL DRGAN BACKGROUND MUSIC Moderate Cost • Moil Order • Free Details ELECTROSONIC, 7230 Clinton, Upper Darby 3, Pa

CIRCLE 65

quality control of

JIM LANSING signature speakers by

Bl testing

One of the final inspections given all Jim Lansing Signature Speakers is made with a B1 tester. This instrument gives a direct, accurate measurement of each unit's electrical quality.

Magnet size and flux density alone do not determine speaker efficiency. The force available to move the dynamic assembly in any speaker is proportional to: — the flux density surrounding the voice coil, the length of conductor uniformly



subjected to lines of force, the current flowing through the wire. This total relationship (BI factor) can be measured by applying a voltage to the voice coil and measuring the force exerted by the dynamic assembly.

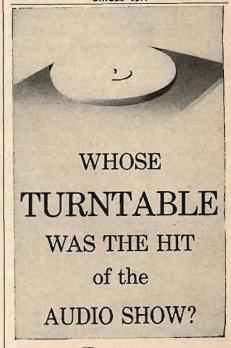
In the Signature Bi tester a speaker's ability to support a known weight is read directly on a calibrated watt meter. No other commercially produced speakers have a higher Bi factor than do Signature units with their edge-wound wire ribbon 4" voice coils. And, before being released, every Signature Speaker must meet the same high standards.

JAMES B. LANSING SOUND, INC.

manufacturers of precision transducers

2439 FLETCHER DR. LOS ANGELES 39, CALIFORNIA

CIRCLE 65A



Turn to
Page 68
For The Most
Important
Turntable News
Of The Decade!

# AUDIO

# SUBJECT INDEX

#### 1955

Collaro transcription turntable; Nov. 46. Craftsmen Solitaire amplifier; May 31. Crestwood 304 tape recorder; June 60;

#### AMPLIFIERS

—, Edgar M. Villchur. Apr. 34.
Amplifiers and Preamplifiers, a 40-page section, C. G. McProud, Jan. 23.
Amplifier uses cheap output transformer;
Nathan Grossman and William Hellman, Amplifier uses cheap output transformer;
Nathan Grossman and William Hellman,
Aug. 11.
Back to class B for home use; Joel Julie.
Mar. 19.
Effect of cathode capacitor on push-pull
output stage; Robert M. Mitchell. Nov 21.
High-gain transistor amplifier; James J.
Davidson. Oct. 66.
High-power low-distortion amplifier; Bruce
DePalma. June 15.
New amplifier-speaker system; Curtiss R.
Schaefer. July 13.
Novel tape recording amplifier; Arich F.
Fischmann. June 24.
Point-contact transistor audio amplifiers;
Richard F. Schwartz. July 22.
Quality amplifier for the home, Albert
Preisman. May 15.
Small 10-watt package of high quality,
Harold Reed. Apr. 26.
Sound system for multiuse auditorium,
Thomas R. Hughes. Dec. 17.
What's all this about damping? Norman
H. Crowhurst. Sept. 17.

AT HOME WITH AUDIO, Lewis C. Stone. Mar. 26; June 18; Oct. 28; Dec. 18.

AUDIOCLINIC, Joseph Giovanelli. Nov. 32;

#### AUDIO SHOWS

Alta Fidelidad in Mexico, Otto Mayer-Serra. Nov. 26.
Japan goes Hi-Fi, Warren Birkenhead. Feb. 22.
Mexico's Hi-Fi Fair, Leonard Carduner. Dec. 23.
Audio Society, Poughkeepsie; Charles R. Doty, Feb. 24.

AUDIO TECHNIQUES; R. S. Houston. Feb. 27. Briggs concert, Technical aspects of the; P. J. Walker. Nov. 30.

#### BROADCASTING

Audio Techniques; R. S. Houston. Feb. 27.
Care of jacks and patch cords; Eugene F.
Coriell. Aug. 20.
Simple design for station-built console;
C. M. Edmonds. Apr. 21.
Uses and abuses of the VU meter; Oliver
Berliner. Nov. 34.

#### CALCULATIONS

Frequency response circle diagrams; Olan E. Kruse. Mar. 33.
New approach to electrical resonance; N. H. Crowhurst. Feb. 28.
Scaling—an aid in circuit analysis; Edgar D. Morgan. Feb. 26.
Unique relationships; Norman H. Crowhurst. Oct. 62.

#### ELECTRONIC ORGANS

The new Minshall organ; Richard H. Dorf. Sopt. 25. The Schober electronic organ; Richard H. Dorf. Dec.

#### ENCLOSURES, Loudspeaker

Constant-width folded exponential horn (The CW horn); D. P. Carlton, Nov. 17. "Patrician" gets a home workout; Cullen H. Macpherson and Roy C. Carlson, Oct. 37.

Tuned-pipe enclosure for bass enhancement; Raymond H. Bates, May. 18.

#### EQUIPMENT REPORTS

Acoustic Research AR-1 speaker; Oct. 74.
Bard Orthosonic pickup arm; Dec. 40.
B-J phono arm; Apr. 46; May 59.
Browning L-300 tuner; May 34.

Sept. 38.

Dual record player; June 60.

Electro-Sonic Laboratories pickups; Dec. 38.

Electro-Voice 666 microphone; May 58.

General Electric Al-901 record filter; Apr. 48. Harman-Kardon "Festival" tuner-amplifier; Harman-Kardon "Festival" tuner-ampliner; Jan. 61. Harman-Kardon "Trend" amplifier; Oct. 74. Kingdom-Lorenz speaker line; Nov. 46. McIntosh MC-30 amplifier, C-8 preamp; Apr. 44. McIntosh MC-30 amplifier, C-8 preamp; Apr. 44.

National "Criterion" tuner; Oct. 74.
PanaSonic 8-in. speaker; Dec. 40.
Pentron CT-1 tape recorder; Mar. 40.
Pilotone AA-420 amplifier; Feb. 32.
Pilotrol PA-913 control unit; June 60.
Presto Phrouette turntable; Dec. 36.
Radio Shack "Realist" tuners and amplifier; Feb. 36.
Rauland HF-155 and TV tuners; Nov. 46.
Rek-O-Kut turntable line; Mar. 38.
REL "Precedent" tuner; July 27.
Rex-A record changer; May 36.
Sargent Rayment 808 tuner; Feb. 34.
H. H. Scott 710A turntable; Oct. 74.
Sherwood S-1000 amplifier; Nov. 50.
TechMaster preamplifier; Mar. 36.
Triad amplifier kits; Sept. 38.
Fletcher-Munson again; Norman H. Crowhurst. Nov. 28.
Frequency response circle diagrams; Olan E. Kruse. Mar. 33.

#### FANTASY

Audio and the dragon pup; Eleanor Edwards. May 28.

Languad expert looks at Hi Fi; George
L. Augspurger, Aug. 18.

Feedback, Negative; Edgar M. Villchur, June 22. Hi-Fi Standards; Edgar M. Villehur. Nov.

#### HEARING

The acoustic earset—a new approach to conference applications; D. D. Jones. Oct. 43.
Artificial ear for measurement of headset response; Chandler Stewart. May 28.
How do we hear? Charles E. White. Sept.

#### INDUSTRY

Record dealer views the stylus problem; Sam Goody. Oct. 32. Sound engineer at work; William H. John-son. July 24. Success found in "sound" principles; Bert Ennis. Jan. 18.

How long is "permanent" employment?
Albert W. Gray. Dec. 22.
Necessary featurers for design patent;
Albert W. Gray. Sept. 36.
Patent law changes in the 1952 statute;
Albert W. Gray. May 27.
Validity of sound truck restrictions; Albert W. Gray. Aug. 17.

#### LOUDSPEAKERS

COUDSPEAKERS
Commercial acoustic suspension speaker;
Edgar M. Villchur. July 18.
CW-horn—constant width folded exponential horn; D. P. Carlton. Nov. 17.
Design of Biffex loudspeakers; Alexis Badmaieff Nov 24.
Electrostatic loudspeaker; Lloyd J. Bobb and Edwin C. Gulick. Sept. 22.
New amplifier-speaker system; Curtiss R. Schaefer, July 18.
"Patrician" gets a home workout; Cullen H. Macpherson and Roy C. Carlson. Oct. 37.
Selecting a loudspeaker; Charles T. Morrow. May 24.

Tuned-pipe enclosure for bass enhancement; Raymond H. Bates. May 18.
Jacks and patch cords, Care of; Eugene F.
Coriell. Aug. 20.

#### MEASUREMENTS

Artifical ear for measurement of headset response; Chaudler Stewart. May 28. Effect of cathode capacitor on push-pull ouptut stage. Robert M. Mitchell. Nov. 21. Make your own meter scales; Ronald L. Ives. Apr. 30.

Uses and abuses of the VU meter; Oliver Berliner. Nov. 34.

M.I.T. Audio Network, The; David L. Klepper. Jan. 16.

Nature of Sound, The; Chap. 1 of "Sound." Edgar Villchur. Sept. 30.

Negative feedback; Edgar M. Villchur. June 22.

New Approach to electrical resonance; Norman H. Crowhurst. Feb. 28.

Novel tape recording amplifier; Arieh F. Fischmann. June 24.

Patch cords, care of jacks and; Eugene F. Coriell. Aug. 20.

Patents, Necessary features for design; Albert W. Gray. Sept. 36.

Patent law changes in the 1952 statute; Albert W. Gray. May 27.

PHONOGRAPH EQUIPMENT, a 32-page section; C. G. McProud. June 28.

Adapting a record changer to hi-fi; Adolphe F. Sterken. July 21.

Around-the-World portable; Arnold J. Gassen. Apr. 17.

Evaluation of high-fidelity phono pickups; John M. Salani, March 25.

Highway Hi Fi; Peter C. Goldmark. Dec. 15.

Poughkeepsie Audio Society: Charles R. Poughkeepsie Audio Society; Charles R. Doty. Feb. 24.

#### PREAMPLIFIERS

Amplifiers and Preamplifiers, a 40-page section; C. G. McProud, Jan. 23.

Cascode preamp improves signal-to-noise ratio; M. V. Kiebert, Jr. Oct. 23.

Miniaturized "Preamp with Presence"; C. G. McProud. May 20.

New approach to miniature preamplifier design; Arthur J. Rose. Feb. 20.

Three-channel preamplifier-mixer, Harold Reed. Jan. 15.

Record dealer views the stylus problem; Sam Goody. Oct. 32.

Remote air-monitor speaker; Audio Techniques. Feb. 27.

Remote unattended; Audio Techniques. Fob. 27. 27.

Scaling—an aid in circuit analysis; Edgar D. Morgan. Feb. 26.

Soldering tips for hobbyists; Leonard Carduner. Aug. 13.

SOUND, Chap. 1, The nature of sound. Edgar M. Villchur. Sept. 30.

Chap. 2, Hi-Fi standards; Nov. 40.

Chap. 3, The sound reproducing system. Dec. 24.

Sound conditioning; Audio Techniques. Feb. 27.

Sound engineer at work; William H. Johnson. July 24.

Sound truck restrictions, Validity of; Albert W. Gray. Aug. 17.

Sterophonics, Experiences in; Paul W. Klipsch. July 16.

Success found in "sound" principles; Bert Ennis. Jan. 18.

#### PUBLIC ADDRESS

Sound system for multiuse auditorium; Thomas R. Hughes. Feb. 17. Stereo sound system covers Hollywood Bowl; Oliver Berliner, Aug. 14.

#### SYSTEMS

Acoustic earset—new approach to conference applications; D. D. Jones. Oct. 43. Building simplicity into the hi-fi system; Ross H. Snyder. Oct. 49.

M. I. T. audio network; David L. Klepper, Jan. 16.

Simple design for station-built console; C. M. Edmonds. Apr. 21.

Sound system for multiuse auditorium; Thomas R. Hughes, Feb. 17.

Stereo sound system covers Hollywood Bowl; Oliver Berliner. Aug. 14.

Technical aspects of the Briggs Concert; P. J. Walker. Nov. 30.

#### TRANSISTORS

High-gain transistor amplifier; James J. Davidson. Oct. 66.

Point contact tarnsistor audio amplifiers; Richard F. Schwartz. July 22.

#### TUNERS

TUNERS

"Good Music" tuner for fringe areas; Basil
C. Barbee. Mar. 22.

Tuners—AM, FM, and AM-FM: a 16-page
section. C. G. McPround. Aug. 23.
Unique relationships; Norman H. Crowhurst. Oct. 62.
Universal mike input system; Audio Techniques. Feb. 27.
Uses and abuses of the VU meter; Oliver
Berliner. Nov. 34.
Validity of sound truck restrictions; Albert
W. Gray. Aug. 17.

# **AUDIO**

## **AUTHOR INDEX**

### 1955

Augspurger, George L.

The Languad expert looks at Hi Fi; Aug. 18.

Badmaieff, Alexis.

Design of Biflex loudspeakers; Nov. 24.

Bates, Raymond H.

Tuned-pipe enclosure for bass enchance-ment, May 18.

Barbee, Basil C. "Good Music" tuner for fringe areas; Mar.

Berliner, Oliver

Stereo sound system covers Hollywood Bowl; Aug. 14. Uses and abuses of the VU meter; Nov. 34.

Birkenhead, Warron

Japan goes Hi-Fi; Feb. 22.

Bobb, Lloyd J. and Edwin C. Gulick The electrostatic loudspeaker; Sept. 22.

Carduner, Leonard

Mexico's High Fidelity Fair; Dec. 23. Soldering tips for hobbyists; Aug. 13.

Carlson, Roy C. and Cullen H. Macpherson The "Patriclan" gets a home workout; Oct. 37.

Carlton, D. P.

The CW horn—a constant width folded exponential horn; Nov. 17.

Coriell, Eugene F.

Care of jacks and patch cords; Aug. 20.

Crowhurst, Norman H.

Fletcher-Munson again; Nov. 28.

New approach to electrical resonance;
Feb. 28.

Unique relationships; Oct. 62.

What's all this about damping? Sept. 17.

Davidson, James J.

High-gain transistor amplifier; Oct. 66.

DePalma, Bruce

High-power low-distortion amplifier; June

Dorf, Richard H.

The new Minshall organ; Sept. 25; Oct. 54. The Schober electronic organ; Dec. 28.

Doty, Charles R.

The Poughkeepsie Audio Society; Feb. 24.

Edmonds, C. M.

Simple design for station-built console; Apr. 21.

Edwards, Eleanor (Mrs. R. W.) Audio and the dragon pup; May 26.

Ennis, Bert

Success found in "sound" principles; Jan. 18.

Fischmann, Arich F.

A novel tape recording amplifier; June 24.

The around-the-world portable; Apr. 17.

Giovanelli, Joseph

Audioclinie: Nov. 32; Dec. 34.

Goldmark, Peter C.

Highway Hi Fi: Dec. 15.

Goody, Sam

The record dealer views the stylus prob-lem: Oct. 32.

Gray, Albert Woodruff

How long is "permanent" employment?

Dec. 22.

Necessary features for design patents;

Sept. 36.

Patent law changes in the 1952 statute;

Mar. 27. May 27. Validity of sound truck restrictions; Aug.

Grossman, Nathan and William Hellman Amplifier uses cheap output transformer; Aug. 11.

Gulick, Edwin C. and Lloyd J. Bobb The electrostatic loudspeaker; Sept. 22.

Hellman, William, and Nathan Grossman Amplifier uses cheap output transformer; Aug. 11.

Houston, R. S.

Audio Techniques; Feb. 27.

Hughes, Thomas R.

Sound system for multiuse auditorium; Feb. 17.

Ives, Ronald L.

Make your own meter scales; Apr. 30.

Johnson, William H.

Sound engineer at work; July 24. Jones. D. D.

The acoustic earset—a new approach to conference applications; Oct. 43.

Julie, Joel

Back to class B for home use; Mar. 19.

Kiebert, M. V., Jr.,

Cascode preamp improves signal-to-noise ratio; Oct. 23.

Klepper, David L.
The M. I. T. Audio Network; Jan. 16.

Klipsch, Paul W.

Experiences in stereophonics; July 16.

Kruse, Olan E.

Frequency response circle diagrams; Mar. 33.

Macpherson, Cullen H., and Roy C. Carlson The "Patrician" gets a home workout; Oct. 37.

Mayer-Serra, Otto

Alta Fidelidad en Mexico; Nov. 26.

McProud, C. G.

Amplifiers and Preamplifiers, a 40-page section; Jan 23.

Miniaturized "Preamp with Presence";

May 20.

Phonograph equipment, a 32 page section;
June 28.

Tuners—AM, FM, and AM-FM, a 16-page section; Aug. 23.

Mitchell, Robert M.

Effect of cathode capacitor on push-pull output stage; Nov. 21.

Morgan, Edgar D.

Scaling-an aid in circuit analysis; Feb. 26.

Morrow, Charles T.

Selecting a loudspeaker; May 24.

Preisman, Albert

A quality amplifier for the home; May 15.

Reed, Harold

Small 10-watt package of high quality; Apr. 26. Three-channel preamplifier mixer; Jan. 15.

Rose, Arthur J.

New approach to design; Feb. 20. to miniature preamplifier

Salani, John M.

Evaluation of high-fidelity phono pickups; Mar. 25.

Schnofer, Curtiss R.

New amplifier-speaker system; July 13.

Schwartz, Richard F.

Point-contact transistor audio amplifiers; July 22.

Snyder, Ross H.

Building simplicity into the hi-fi system; Oct. 49.

Sterken, Adolphe F.

Adapting a record changer to hi-fi; July 21.

Stewart, Chandler

An artificial ear for measurement of head-set response; May 28.

Stone, Lewis C.

At home with Audio: May 26; June 18; Oct. 28; Dec. 18.

Villchur, Edgar M.

Amplifiers; Apr. 34.
Commercial acoustic suspension speaker;
July 18.
Negative feedback; June 22.
Sound: Chap. 1; The nature of sound.
Sept. 30.
Sound: Chap. 2; Hi-Fi standards; Nov. 40.
Sound: Chap. 3; The sound reproducing system; Dec. 24.

Walker, P. J.

Technical aspects of the Briggs Concert; Nov. 30.

White, Charles E.

How do we hear? Sept. 20.





At your dealer or write: Copps & Company, Inc. to Valley Stream, N. Y. CIRCLE 68A



Coming Next Month!

For Pre-Release Information. Mail This Coupon Today!

Fairchild Recording Equipment Co.
9th Avenue & 154th St.
Whitestone 57, N. Y.
YES, please rush me advance data on the New
Fairchild Turntable!
Name.

### ADVERTISING INDEX

| Allied Radio Corporation  |  |
|---|--|
| Altec Lansing Corporation   | 25<br>64   |
| American Elite, Inc   |  |
| Audak Co  | 46   |
| Audiogersh Corporation  | 45   |
|   |  |
| Bard Record Company, Inc  |  |
| Belden Mfg. Co  | 11   |
| Bell Telephone Laboratories<br>British Industries Corporationfacing p. 1  | 14   |
| british industries Corporation racing p. 1  |  |
| Cabinart  | 29   |
| Capps & Company, Inc  | 68   |
| Carter Motor Co   | 2  |
| Centralab, Division of Globe-Union  | 48   |
|   | 65<br>64   |
| Classified Advertisements Cover   |  |
| Consto Record Changers Cover  |  |
| DeJur-Amsco Corporation   | 8  |
|   |  |
| EBY Sales Co. of N. Y   | 68<br>59   |
| Electrosonic  | 65   |
| Electro-Voice, Inc Cove   |  |
| Electro-Voice Sound Systems   | 65   |
|   |  |
| Fairchild Recording Equipment Co 65,  | 68   |
| Fisher Radio Corp   | 49   |
| General Electric Company  | 35   |
| Goodmans Loudspeakers   | 56   |
|   | - 2  |
| Harvey Radio Co., Inc   | 55   |
| Heath Co  | 39   |
| High Fidelity House   | 65<br>65   |
| Hollywood Electronics   | 48   |
| riyeor co., inc   | 10   |
|   |  |
| Institute of High Fidelities Manufacturers,   | 27   |
| Institute of High Fidelities Manufacturers, Inc.  | 27   |
| Inc   | 27<br>65   |
|   |  |
| Kierulff Sound Corporation  | 65<br>64   |
| Kierulff Sound Corporation  | 65<br>64<br>65   |
| Kierulff Sound Corporation  | 65<br>64   |
| Kierulff Sound Corporation Kingdom Products, Ltd 51, Lansing Sound, Inc., James B Leonard Radio, Inc  | 65<br>64<br>65   |
| Kierulff Sound Corporation  | 65<br>64<br>65<br>43<br>46<br>44   |
| Kierulff Sound Corporation Kingdom Products, Ltd  | 65<br>64<br>65<br>43<br>46<br>44<br>9  |
| Inc.  Kierulff Sound Corporation  Kingdom Products, Ltd. 51,  Lansing Sound, Inc., James B.  Leonard Radio, Inc.  Marantz Company  McIntosh Laboratory, Inc.  Minnesota Mining and Mfg, Co.  Mullard Overseas Ltd.  | 65<br>64<br>65<br>43<br>46<br>44<br>9  |
| Kierulff Sound Corporation Kingdom Products, Ltd  | 65<br>64<br>65<br>43<br>46<br>44<br>9  |
| Inc.  Kierulff Sound Corporation  Kingdom Products, Ltd. 51,  Lansing Sound, Inc., James B.  Leonard Radio, Inc.  Marantz Company  McIntosh Laboratory, Inc.  Minnesota Mining and Mfg, Co.  Mullard Overseas Ltd.  Munston Mfg, Inc.   | 65<br>64<br>65<br>43<br>46<br>44<br>9<br>33<br>50  |
| Inc.  Kierulff Sound Corporation  Kingdom Products, Ltd. 51,  Lansing Sound, Inc., James B.  Leonard Radio, Inc.  Marantz Company  McIntosh Laboratory, Inc.  Minnesota Mining and Mfg. Co.  Mullard Overseas Ltd.  Munston Mfg. Inc.  National Company, Inc.   | 65<br>64<br>65<br>43<br>46<br>44<br>9<br>33<br>50  |
| Inc.  Kierulff Sound Corporation  Kingdom Products, Ltd. 51,  Lansing Sound, Inc., James B.  Leonard Radio, Inc.  Marantz Company  McIntosh Laboratory, Inc.  Minnesota Mining and Mfg. Co.  Mullard Overseas Ltd.  Munston Mfg. Inc.  National Company, Inc.  Partridge Transformers Ltd.  | 65<br>64<br>65<br>43<br>46<br>44<br>9<br>33<br>50<br>31<br>63  |
| Inc.  Kierulff Sound Corporation  Kingdom Products, Ltd   | 65<br>64<br>65<br>43<br>46<br>44<br>9<br>33<br>50<br>31<br>63<br>52  |
| Inc.  Kierulff Sound Corporation  Kingdom Products, Ltd   | 65<br>64<br>65<br>43<br>46<br>44<br>9<br>33<br>50<br>31<br>63<br>52<br>13  |
| Inc.  Kierulff Sound Corporation  Kingdom Products, Ltd   | 65<br>64<br>65<br>43<br>46<br>44<br>9<br>33<br>50<br>31<br>63<br>52<br>13<br>41  |
| Kierulff Sound Corporation Kingdom Products, Ltd  | 65<br>64<br>65<br>43<br>46<br>44<br>9<br>33<br>50<br>31<br>63<br>52<br>13<br>41<br>37  |
| Inc.  Kierulff Sound Corporation  Kingdom Products, Ltd. 51,  Lansing Sound, Inc., James B.  Leonard Radio, Inc.  Marantz Company  McIntosh Laboratory, Inc.  Minnesota Mining and Mfg. Co.  Mullard Overseas Ltd.  Munston Mfg. Inc.  Partridge Transformers Ltd.  Peerless Electrical Products Division  Pickering & Company, Inc.  Pilot Radio Corp.  Presto Recording Corporation  Professional Directory | 65<br>64<br>65<br>43<br>46<br>44<br>9<br>33<br>50<br>31<br>63<br>52<br>13<br>41  |
| Kierulff Sound Corporation Kingdom Products, Ltd  | 65<br>64<br>65<br>43<br>46<br>44<br>9<br>33<br>50<br>31<br>63<br>52<br>13<br>41<br>37<br>65<br>59  |
| Kierulff Sound Corporation Kingdom Products, Ltd  | 65<br>64<br>65<br>43<br>46<br>44<br>9<br>33<br>50<br>31<br>63<br>52<br>13<br>41<br>37<br>65<br>59  |
| Kierulff Sound Corporation Kingdom Products, Ltd  | 65<br>64<br>65<br>43<br>46<br>44<br>9<br>33<br>50<br>31<br>63<br>52<br>13<br>41<br>37<br>65<br>59<br>50<br>52  |
| Kierulff Sound Corporation Kingdom Products, Ltd  | 65<br>64<br>65<br>43<br>46<br>44<br>9<br>33<br>50<br>31<br>63<br>52<br>13<br>41<br>65<br>59<br>50<br>50<br>50<br>50<br>50<br>50<br>50<br>50<br>50<br>50<br>50<br>50<br>50  |
| Kierulff Sound Corporation Kingdom Products, Ltd  | 65<br>64<br>65<br>43<br>46<br>44<br>9<br>33<br>50<br>31<br>63<br>52<br>13<br>41<br>37<br>65<br>59<br>50<br>52  |
| Kierulff Sound Corporation Kingdom Products, Ltd  | 65<br>64<br>65<br>43<br>46<br>44<br>9<br>33<br>50<br>31<br>65<br>52<br>13<br>41<br>37<br>65<br>59<br>50<br>65<br>65  |
| Kierulff Sound Corporation Kingdom Products, Ltd  | 65<br>64<br>65<br>43<br>46<br>44<br>9<br>33<br>50<br>31<br>63<br>52<br>13<br>41<br>65<br>59<br>50<br>65<br>7   |
| Inc.  Kierulff Sound Corporation Kingdom Products, Ltd  | 65<br>64<br>65<br>63<br>46<br>44<br>9<br>33<br>50<br>31<br>63<br>52<br>13<br>41<br>65<br>59<br>50<br>65<br>7   |
| Kierulff Sound Corporation Kingdom Products, Ltd  | 65<br>64<br>65<br>63<br>46<br>44<br>9<br>33<br>50<br>31<br>63<br>52<br>13<br>41<br>65<br>59<br>50<br>65<br>7   |
| Inc.  Kierulff Sound Corporation Kingdom Products, Ltd  | 65<br>64<br>65<br>63<br>46<br>44<br>9<br>33<br>50<br>31<br>63<br>52<br>13<br>41<br>65<br>59<br>50<br>65<br>7   |
| Kierulff Sound Corporation Kingdom Products, Ltd  | 65<br>64<br>65<br>43<br>46<br>44<br>9<br>33<br>50<br>31<br>63<br>51<br>31<br>65<br>59<br>50<br>65<br>7<br>1<br>65<br>65<br>7<br>1<br>65<br>65<br>7<br>1<br>65<br>7<br>85<br>7<br>85<br>7<br>85<br>7<br>85<br>7<br>85<br>85<br>85<br>85<br>85<br>85<br>85<br>85<br>85<br>85<br>85<br>85<br>85 |
| Inc.  Kierulff Sound Corporation Kingdom Products, Ltd  | 65<br>64<br>65<br>43<br>46<br>44<br>9<br>33<br>50<br>31<br>63<br>51<br>31<br>65<br>59<br>50<br>65<br>7<br>1<br>65<br>65<br>7<br>1<br>65<br>65<br>7<br>1<br>65<br>7<br>85<br>7<br>85<br>7<br>85<br>7<br>85<br>7<br>85<br>85<br>85<br>85<br>85<br>85<br>85<br>85<br>85<br>85<br>85<br>85<br>85 |
| Kierulff Sound Corporation Kingdom Products, Ltd  | 65<br>64<br>65<br>43<br>46<br>44<br>9<br>33<br>50<br>31<br>65<br>52<br>10<br>65<br>65<br>7<br>1<br>65<br>65<br>65<br>65<br>65<br>65<br>65<br>65<br>65<br>65<br>65<br>65<br>65  |
| Inc.  Kierulff Sound Corporation Kingdom Products, Ltd  | 65<br>64<br>65<br>43<br>46<br>44<br>9<br>33<br>50<br>31<br>65<br>52<br>13<br>41<br>65<br>57<br>165<br>65<br>65<br>7<br>165<br>65<br>65<br>65<br>65<br>65<br>65<br>65<br>65<br>65<br>65<br>65<br>65<br>6  |
| Kierulff Sound Corporation Kingdom Products, Ltd  | 65<br>64<br>65<br>43<br>46<br>44<br>9<br>33<br>50<br>31<br>63<br>52<br>13<br>41<br>37<br>65<br>59<br>50<br>65<br>7<br>1<br>65<br>65<br>7<br>1<br>65<br>65<br>7<br>7<br>8<br>7<br>8<br>7<br>8<br>7<br>8<br>7<br>8<br>7<br>8<br>7<br>8<br>7<br>8<br>7<br>8                                     |

STATIC FREE DUST FREE RECORDS with the



# STATI-MUTE



CLIP ON
NEGLIGIBLE
WEIGHT
LASTS
FOREVER

Enjoy static-free and dust-free recordings. Retain the original background level of your records. EBY'S STATI-MUTE neutralizes dust attracting static.

- . NO BRUSHES
- . NO SPRAY
- . NO RAGS

\$5.00

EBY Dept.-A SALES CO. of N. Y.

130 LAFAYETTE ST.

NEW YORK 13, N. Y.

PHONE WORTH 2-7766

CIRCLE 68C

BOUND VOLUMES

1955 Issues Audio Magazine

Order Now\*

LIMITED NUMBER
AVAILABLE

\$10.00 EACH POSTPAID
U. S. DELIVERY ONLY

Send Order and Remittance Today

Book Division
Radio Magazines, Inc.
P. O. Box 629
Mineola, N. Y.

\* Delivery about January 15, 1956

Of this vou can be sure...

there is no finer

Record Changer than the



Many components are involved in the performance of your music system. Being sure of your record changer is winning half the battle. And you'll know the difference, too.

If your system is capable of reproducing tones below 40 cycles you'll recognize the RC-54 because of its freedom from rumble growl. If you're a musician you will note that the pitch is correct and constant-because the speeds are accurate and there is no variation to cause wow and flutter.

But musician or not, you will marvel at the gentle respect the RC-54 has for your records ... the fast, 7-second change cycle, regardless of record speed . . . and the smooth, quiet operation that tells its own story of precision.

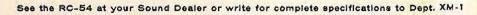
Whether you are planning to replace an obsolete unit or to include it in a new system, you will find it easy to fit into small space because of its smaller mounting deck.

You will particularly welcome the fact that the RC-54 is now supplied with a pre-cut mounting board, power cord and audio connecting cord thereby making it possible for anyone to install it within a matter of minutes.\*





Also available on hardwood base in Mahogany or Blond finish—optional.





## RESPONSE, RUGGEDNESS and VERSATILITY

**Engineers and Management both want** 



# Serving Stations Coast to Coast DAY-IN AND DAY-OUT


You're ahead in every feature when you use Electro-Voice Microphones. For the engineer...this means easier, better set-ups; high sensitivity; high signal-to-noise ratio; stable, wide-range reproduction; trouble-free operation; utmost versatility and convenience. For management...this means positive performance; more in-service, less out-of-service time; greater economy.

All models have the exclusive E-V indestructible Acoustalloy diaphragm. Slim-Trim models also have integral blast and wind shield. No closely associated auxiliary amplifier equipment is required. Each microphone is guaranteed to be within its very close tolerance specifications. In addition, E-V manufactures a full line of accessory microphones for intercom, paging and utility applications.

Professional Microphones for TV and BC

Send for new TV & BC Microphone Catalog 118









Model 646. Lavaller-type. Response 40 to 10,000 cps. Adjustable for chest use. Output level -55 db. Omnidirectional. TV gray. 1-in. diam. Weighs only 7 oz. List Price...........\$140.

Model 665. Variable D° Cardiold. Response 50 to 14,000 cps. Output level -55 db. Unidirectional. Impedance selector. TV gray. List Price. \$130.

Model 650. Response 40 to 15,000 cps. Output level -48 db. Omnidirectional. Dual-type external shock mount. Impedance selector. TV gray or satin chrome. List Price.........\$150.

Medel 635. "Workhorse" of the industry. Omnidirectional. Response 60 to 13,000 cps. Output level -55 db. Impedance selector. TV gray or satin chrome. List Price............\$75.

FULL PROFESSIONAL DISCOUNT APPLIES

\*E-V Pat. Pend.